

# CALL OF SPECIAL MEETING OF THE BEAUMONT-CHERRY VALLEY WATER DISTRICT BOARD OF DIRECTORS

The undersigned, John Covington, President of the Beaumont-Cherry Valley Water District, hereby calls a Special Meeting of the Board of Directors to be held Thursday, December 6, 2018 at 6:00 p.m. at the District's Administrative Offices located at 560 Magnolia Avenue, Beaumont, California 92223.

The agenda for said meeting will be posted no later than 5:59 p.m. on Wednesday, December 5.

Dated: Monday, November 19, 2018

John Covington, President of the

Bøard of Directors of the

Beaumont-Cherry Valley Water District



### **SPECIAL MEETING NOTICE**

## Special Meeting of the Board of Directors of the Beaumont-Cherry Valley Water District Scheduled for December 6, 2018 at 6:00 p.m.

NOTICE IS HEREBY GIVEN that a Special Meeting of the Board of Directors of the Beaumont-Cherry Valley Water District has been scheduled for Thursday, December 6, 2018 at 6:00 p.m., at 560 Magnolia Ave., Beaumont, CA 92223.

The agenda for this meeting will be posted no later than 5:59 p.m. on Wednesday, December 5, 2018.

Respectfully,

Yolanda Rodriguez

Director of Finance & Administrative Services



#### BEAUMONT-CHERRY VALLEY WATER DISTRICT SPECIAL MEETING AGENDA BOARD OF DIRECTORS

560 Magnolia Avenue, Beaumont, CA 92223 Thursday, December 6, 2018 - 6:00 p.m.

Call to Order, President Covington

Pledge of Allegiance: Director Slawson

Roll Call

**Public Comment** 

**PUBLIC COMMENT:** At this time, any person may address the Board of Directors on matters within its jurisdiction, which are not on the agenda. However, any nonagenda matters that require action will be referred to Staff for a report and possible action at a subsequent meeting. To provide comments on specific agenda items, please complete a speaker's request form and provide the completed form to the Board Secretary prior to the Board meeting. Please limit your comments to three minutes. Sharing or passing time to another speaker is not permitted.

#### **ACTION ITEMS**

- 1. Review the Draft BCVWD 2019 Operating and Capital Improvement Budget and Direct Staff as Desired Attached
- 2. General Manager's Report
- 3. Topics for Future Meetings
- 4. Adjournment

**AVAILABILITY OF AGENDA MATERIALS** - Agenda exhibits and other writings that are disclosable public records distributed to all or a majority of the members of the Beaumont-Cherry Valley Water District Board of Directors in connection with a matter subject to discussion or consideration at an open meeting of the Board of Directors are available for public inspection in the District's office, at 560 Magnolia Avenue, Beaumont, California ("District Office"). If such writings are distributed to members of the Board less than 24 hours prior to the meeting, they will be available from the District Office at the same time as they are distributed to Board Members, except that if such writings are distributed one hour prior to, or during the meeting, they can be made available from the District Office in the Board Room of the District's Office.

**REVISIONS TO THE AGENDA** -In accordance with §54954.2(a) of the Government Code (Brown Act), revisions to this Agenda may be made up to 24 hours before the Board Meeting, if necessary, after mailings are completed. Interested persons wishing to receive a copy of the set Agenda may pick one up at the District's Main

Office, located at 560 Magnolia Avenue, Beaumont, California, up to 24 hours prior to the Board Meeting.

REQUIREMENTS RE: DISABLED ACCESS - In accordance with §54954.2(a), requests for a disability related modification or accommodation, including auxiliary aids or services, in order to attend or participate in a meeting, should be made to the District Office, at least 48 hours in advance of the meeting to ensure availability of the requested service or accommodation. The District Office may be contacted by telephone at (951) 845-9581, email at <a href="mailto:info@bcvwd.org">info@bcvwd.org</a> or in writing at the Beaumont-Cherry Valley Water District, 560 Magnolia Avenue, Beaumont, California 92223.

#### CERTIFICATION OF POSTING REGULAR MEETING

I certify that on or before 5:59 p.m. Dec. 5, 2018, a copy of the foregoing notice was posted near the regular meeting place of the Board of Directors of Beaumont-Cherry Valley Water District and to its website at least 24 hours in advance of the Special Meeting (Government Code §54956(a)).


Yolanda Rodriguez

Director of Finance and Administration

## **Beaumont-Cherry Valley Water District**

2019 Operating &

Capital Improvement Budget



2019

## **Board of Directors**



John Covington President



Andy Ramirez Vice-President



Daniel Slawson Secretary



David Hoffman Treasurer



Lona Williams

## **General Manager**



Daniel Jaggers

Prepared by the Finance and Administrative Services Department

A special thank you to the Information Technology Division

## **Table of Contents**

Budget Message	1
Overview	4
About the Community	4
About the Beaumont-Cherry Valley Water District	7
Accounting, Budgeting, and Rate-Setting Structure	9
Financial Guidelines and Policies	11
Operating Budget	14
Financial Summary	15
Revenue Detail	19
Operating Revenue	19
Non-Operating Revenue.	23
Operating Expenses Detail	25
Board of Directors	
Engineering	30
Finance and Administrative Services	
Professional Services	36
Finance and Administrative Services	
Information Technology	
Human Resources and Risk Management	41
Operations	43
Source of Supply	44
Transmission and Distribution	
Inspections	48
Customer Service and Meter Reading	50
Maintenance and General Plant	52
Budget Detail	54
Revenues: 2018 Adopted Budget versus 2018 Projected Actuals versus 2019 Proposed Budget	55
Expenses: 2018 Adopted Budget versus 2018 Projected Actuals versus 2019 Proposed Budget	56
Account Descriptions	60
2019 Salary Schedule	72
Capital Improvements	73
Appendices - Capital Improvements	76
Appendix A	77
Appendix B	79
Appendix C	81
Appendix D	83
Appendix E	85
Appendix F	86

## **Budget Message**

#### November 29, 2018

### To the Board of Directors, Customers, and Stakeholders of the Beaumont-Cherry Valley Water District:

Staff is pleased to present the Beaumont-Cherry Valley Water District Fiscal Year 2019 Operating and Capital Improvement Budget. For the past one hundred years, the Beaumont-Cherry Valley Water District (District) has provided residents and businesses in the City of Beaumont and community of Cherry Valley with a safe and reliable water supply.

The purpose of this budget is to provide customers, the Board of Directors, and other stakeholders with reliable financial information about the District. Through the process of planning and preparing the budget, the District assesses its plans and goals for the foreseeable future by identifying and estimating the spending of financial resources.

The budget was prepared after considering major policy issues that impact District revenues such as reasonable water conservation efforts and changes in the local rate of development.

The fundamental theme of the document is to present a balanced Budget with conservative estimates for revenues and realistic expense projections.

#### **Budget Summary**

In summary, staff is proposing a balanced budget that has estimated total revenues of \$16,528,214, which includes \$13,853,500 of operating revenues, \$2,000,000 of capacity charges (facilities fees), and \$674,714 of other non-operating revenues. The estimated total operating expenses of \$15,445,197 are balanced with operating revenues and other non-operating revenues, which provide for a contribution of \$1,083,017 to capital replacement reserves. The budgeted expenses include changes in wages and benefits, power costs, and purchases of California State Water Project (SWP) water, among other things. The fiscal year 2019 budget utilizes the same assumptions as the 2018 budget including projected actuals from the prior period as a basis.

The District continues to be debt free.

#### Revenues

The District receives funding from domestic water sales and service charges, agricultural water sales, grants, investment income, charges for miscellaneous services, and capacity charges that support future development. Water sales are 51 percent of total budgeted revenues in fiscal year 2019.

A significant source of funding is the use of reserves for capital improvement projects. Those funds were set aside to start and complete capital projects identified as necessary and budgeted for in the District's 2017 and 2018 Ten Year Capital Improvement Plan (CIP), but were not fully expended.

#### Expenses

The Beaumont Basin relies on imported water to protect and replenish groundwater supplies. The District's largest operating expense is for the purchase of imported water from the California State Water Project (SWP). In fiscal year 2019, \$2,853,000, 18 percent of total budgeted operating expenses, is appropriated for SWP water purchases.

Salaries and benefits make up 41.1% percent of total budgeted operating expenses and include 39 full time positions to address functions critical to providing service in accordance with best management practices.

#### Capital Improvement Budget (CIB)

In March 2017, the Board of Directors adopted the 2017-2026 Capital Improvement Plan (CIP). The CIP was subsequently updated in March 2018. The CIP is designed to show how the District will build, maintain, and manage the assets needed to produce, treat, and distribute water while keeping costs as low as possible. This planning tool provides the framework for District investments over a ten-year horizon, while providing the flexibility to adapt to changing infrastructure needs and opportunities as they arise.

The Capital Improvement Budget (CIB) presented in this document includes only the next five years of the CIP as adopted by the Board in March 2018. Any additions or changes to the CIP are documented in the CIB.

#### **Short- and Long-Term Issues Impacting the Budget**

#### Funding Imported Water Supply

The District, along with other water agencies and stakeholders in the Beaumont Basin, has recently begun to come to an understanding of the component costs of the water supply portfolio of the San Gorgonio Pass Water Agency (SGPWA), the region's wholesale water provider, and the funding tools being employed to ensure the delivery of necessary water supplies to the region at the lowest melded cost. As the principal buyer of imported water, District staff, in conjunction with the SGPWA, have spent a considerable amount of time and effort in exploring and developing possible strategies. The District has come a long way over the past year in terms of understanding the components that comprise the supply portfolio for the region and potential ways to fund them, and continues to work in cooperation with the SGPWA and other stakeholders to create a comprehensive strategy for funding imported water supply for the region.

#### California Waterfix

California's largest supply of clean water is dependent on an aging and inefficient system that cannot adequately store water when it is available. The reliability of the SWP is projected to decrease from about 60 percent current reliability to 48% or below in the future. The proposed solution, the California Water Fix, will update the infrastructure, reduce risk from earthquakes, and provide reliable water while protecting the environment. Part of the cost to fix California's primary water delivery system will be paid for by SWP contractors and other public water agencies that rely on the supply.

#### Sites Reservoir

One additional long-term water supply project capable of supplementing local water supplies is the Sites Reservoir Project. The District has currently asked to participate in the Sites Reservoir Project for 4,000 AFY of supply in conjunction with the SGPWA's 10,000 AFY of supply participation. The Sites Reservoir Project is a proposed reservoir that would be located at the site of a cattle ranch in the eastern foothills of the Central Valley about 78 miles northwest of Sacramento. Sites Reservoir is not on any major stream; all water must be pumped into the reservoir. Sites Reservoir was part of the original SWP, but was deferred during original construction of the SWP. Because of currently dwindling water supplies, new interest has arisen in the reservoir. It is designed to give water agencies across the state more flexibility to meet both customer demands and environmental needs, especially in dry and critical years. As with the California Waterfix, the Sites Reservoir project is moving forward, but there is some risk that one or both may not be completed and operational.

#### Increasing CalPERS Costs

The District provides retirement benefits to District employees through the California Public Employees Retirement System (CalPERS). Although the District pays what it is billed annually, the District's unfunded liability is in excess of \$2 million. Due to changes in actuarial assumptions made by the CalPERS Board, as well as projected rate of return on investments, the unfunded liability is expected to increase. A significant portion of the current CalPERS contributions are directly related to paying off the principal and interest of the unfunded liability, the difference between estimated pension plan obligations and the current value of its assets. It is expected that these contributions may grow significantly over the next ten years, which would have a direct impact on rates.

#### Financial Stability

While the District has strong reserves in fiscal year 2019, there is increasing pressure on reserves in the short-term. There is an emphasis on improving the execution rate of the CIP, and as it increases more unobligated cash will be used, especially for projects funded by Capital Replacement Reserves, unless rates as well as capacity fees are increased. In addition, the preceding issues (above) all put pressure on reserves and rates. While the fiscal 2019 budget was adopted with no rate increases, future budgets may require rate increases to ensure District reserves are fully funded.

## **Overview**

## **About the Community**

#### History

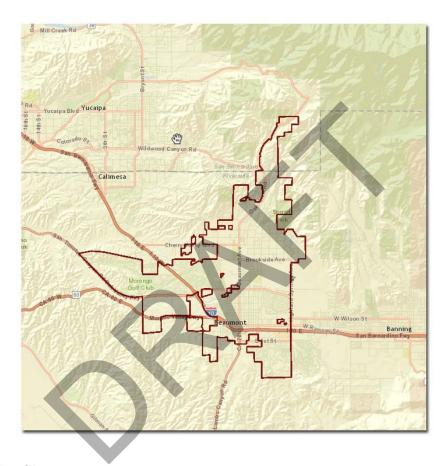
The origin of the District dates back to the latter part of the 1800's when the Southern California Investment Company was the owner of the land that currently is the City of Beaumont and the community of Cherry Valley. The Company intended to build a system of water lines for the purpose of developing subdivisions throughout the Beaumont and Cherry Valley areas. The area started to develop in the late 1880s and in 1912 the community of Beaumont was incorporated. The District was formed in 1919 as the Beaumont Irrigation District under California Irrigation District law, Water Code Section #20500 et seq. The name was changed to the Beaumont-Cherry Valley Water District in 1973. The District owns 575 acres of watershed land in Edgar Canyon in San Bernardino County and 949 acres of watershed in Riverside County. Edgar Canyon is named after Dr. William F. Edgar, a military doctor who was in charge of a number of hospitals during the Civil War. Dr. Edgar appreciated the beauty of the land and purchased it in 1859. He planted fruits and vineyards and later established the first winery. Over the years, both the name and the mission of the District have changed. Today, the Beaumont Cherry Valley Water District continues to develop programs and policies that ensure a supply of water for the area's growing population.



This is the Recharge Facility located on the south/east corner of Cherry Valley Blvd. and Beaumont Ave.

#### Service Area

The District's present service area covers approximately 28 square miles, virtually all of which is in Riverside County and includes the City of Beaumont, the community of Cherry Valley, and some small areas of Calimesa. The District has a total of 24 wells and 15 reservoirs ranging in size from 0.5 million gallons (MG) to 5 MG. Total storage is approximately 23 MG. Today, the District continues to develop programs and policies that ensure a supply of water for the area's growing population and include recharge of local area storm water and imported water from the State Water Project.




#### **Local Economy and Profile**

Beaumont and Cherry Valley remained relatively small until the mid-1980s. The populations of Beaumont and Cherry Valley in 1980 were 6,818 and 5,012 respectively. The boom of the early 2000s saw Beaumont's population skyrocket to 46,179 by 2017; Cherry Valley showed only limited growth to 6,279 during that same time period. Current population served by the District is approximately 53,603. Although population growth has stabilized to approximately 3.5 percent per year, meeting the water supply demands for this continued growth in Beaumont continues to be challenging. The City of Beaumont remains one of the fastest-growing cities in the State of California.

According to projections by the Southern California Association of Governments, the population served by the District is expected to reach approximately 97,000 by 2030. The City of Beaumont's General Plan, adopted in 2007, had a projected build-out population of 87,200. The build-out population within the District's Sphere of Influence (SOI) is estimated to be about 112,300 based on the District's estimates of land use.

The table below shows population data for the City of Beaumont and comparative population, income, and unemployment data for Riverside County for the past ten years:

		C	ounty of Riverside	
		Median	Per Capita	
Calendar		Household	Personal	Unemployment
Year	Population	Income	Income	Rate
2008	32,366	58,168	24,836	8.4%
2009	33,523	58,134	24,361	10.6%
2010	37,278	57,768	24,431	11.2%
2011	38,553	58,365	24,516	12.9%
2012	39,353	57,096	23,863	14.2%
2013	40,424	56,529	23,591	14.9%
2014	42,117	63,523	23,660	14.3%
2015	43,629	56,603	23,783	12.9%
2016	45,349	57,972	24,443	11.3%
2017 <sup>(1)</sup>	46,179	60,100	36,800	4.3%

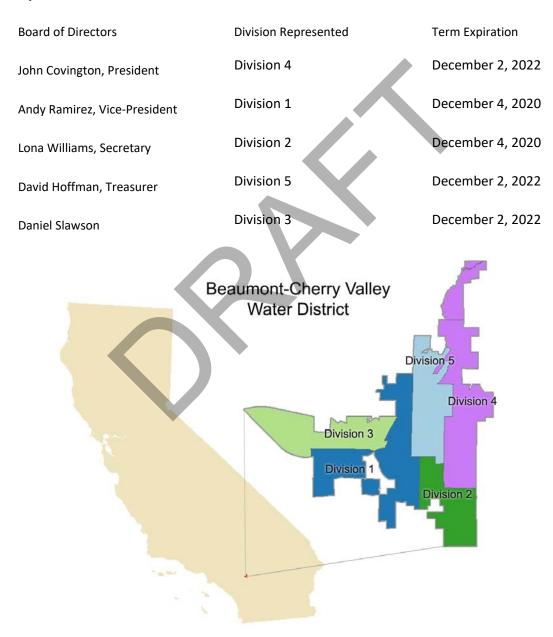


Rejoicing Beaumont citizens are seen here gathered shortly after another successful water-well drilling in Edgar Canyon in 1908. They had reason to celebrate, because this event guaranteed more water for their town. It flowed from the well pipe and was fed directly into a flume that brought water down the canyon either into a holding reservoir, where it was stored, or into another flume to be directed to Beaumont. Four more wells would follow. (Courtesy of Nara Haskell.)

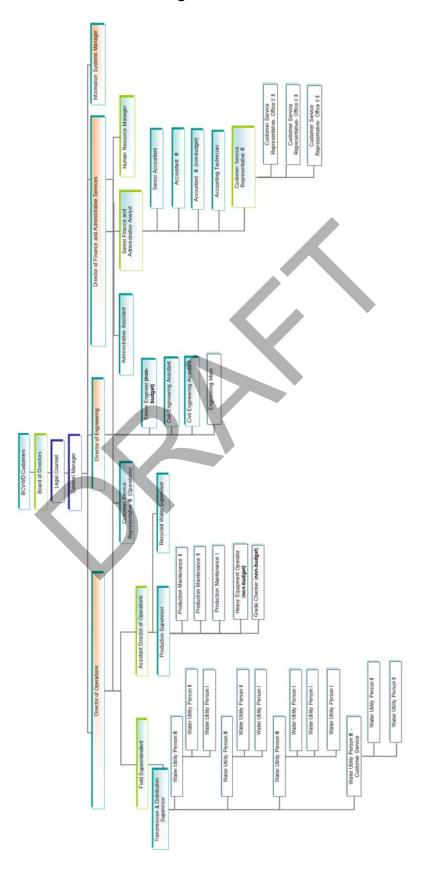
### **About the Beaumont-Cherry Valley Water District**

#### **District Governance**

The District's Board of Directors is comprised of five members elected at-large by voters to serve a four year staggered term and must be a resident of the division they represent. The District operates under a Board-Manager form of government. The General Manager is appointed by the Board, and administers the daily affairs of the District and carries out policies of the Board of Directors. The Board of Directors meets twice a month, on the second Wednesday and fourth Thursday of the month. Each year the Board of Directors adopts an operating budget prior to the new fiscal year. The budget authorizes and provides the basis for reporting and control of financial operation and accountability for District funds.



## **BCVWD Organization Chart 2019**



### Accounting, Budgeting, and Rate-Setting Structure

#### **Proprietary Fund Accounting**

The District's financial reporting structure is fund-based. A fund is defined as a separate, self-balancing set of accounts, used to account for resources that are segregated for specific purposes in accordance with special regulations, restrictions, or limitations. There are two types of proprietary funds – enterprise funds and internal service funds. Both fund types use the same Generally Accepted Accounting Principles (GAAP), similar to businesses in the private sector.

GAAP requires full accrual accounting. Revenues are recognized in the accounting period in which they are earned and expenses are recognized in the accounting period incurred. Both enterprise and internal service funds recover the full cost of providing services (including capital costs) through fees and other revenues, and charges on those who use their services.

The District reports all activity in one enterprise fund, which is intended to be entirely or predominantly supported from user charges or rates. Operations are accounted for in a manner to show a profit or loss, on a basis comparable with industries in the private sector. Occasionally, rate adjustments are needed to ensure that the funds maintain adequate cash balances to cover operating costs, debt service, and capital repairs and replacements.

#### What is a Budget?

The calendar 2019 budget provides the following functions:

#### 1. A Policy Document

The budget links desired goals and policy direction to the actual day-to-day activities of the District.

#### 2. An Operational Tool

The budget directs the operation of the District. Activities of each function or department have been formalized and described in the chapter Budget by Department. This process helps maintain an understanding of the various enterprises of the District, how they relate to each other and to the goals and policies of the District and the Board.

#### 3. A Financial Planning Tool

The budget is a financial planning tool. A balanced budget must be adopted by the Board of Directors and in place, prior to the expense of District funds on January 1. The budget provides the authority to spend District funds.

#### 4. A Link with the Community

Transparency: The budget provides an opportunity to allow and encourage public review of District operations. The document describes the activities of the District, the reason or cause for those activities, future implications, and the direct relationship to constituents.

#### **How Does the Budget Compare to the Annual Financial Report?**

The budgetary management of District funds is based on the "bottom line" and whether the expenses, including capital replacements, are supported by revenue. BCVWD uses its reserve balances or "ending reserves", to evaluate its funds.

Some of the common differences between a GAAP-based Comprehensive Annual Financial Report (CAFR) and a budgetary basis of accounting are as follows:

- Under a budgetary basis, the receipt of debt proceeds, capital outlays (including the capital improvement program) and debt service principal payments are reported as nonoperating revenues and expenses.
   Depreciation expense is not reported
- The opposite is true under a GAAP-based CAFR: capital outlays are reflected as additions to assets on the balance sheet and depreciated over their useful lives. Debt proceeds are shown as a liability and principal expenses on debt service are reflected as a reduction of a liability
- The timing of revenue and expenses are the same under both a GAAP-based CAFR and a budgetary basis of accounting. Revenues are recognized when earned and expenses are recognized when incurred

#### **Proposition 218**

The need for a rate increase can dictate the timing of the budget process. Proposition 218, officially titled the "Right to Vote on Taxes Act," was approved by California voters in 1996. It amended the State Constitution, and established additional procedural requirements, and limitations on new and increased taxes, assessments, and property-related fees and charges.

For special districts such as BCVWD, any fees or charges imposed on persons as an incident of property ownership (water commodity charges, service charges, related late charges and fees, sanitation fees, etc.) must comply with the requirements of this law. Specifically, the District must notify all affected property owners 45 days prior to a public hearing on any proposed rate increase. During that 45-day period, the property owner may choose to protest the increase by submitting a written form to that effect. The proposed fee or increase is prohibited, if written protests constitute a simple majority.

Substantive requirements of Proposition 218 include restrictions on expenses that may be included in the fee or rate. For example, revenues cannot exceed the costs required to provide the property related service, and revenues from the fee cannot be used for any purpose other than that for which it was imposed. These requirements suggest that an agency develop cost of service studies that document the costs for which their fees and rates are imposed, utilizing appropriate industry principles and guidelines.

#### **Budget Control and Amendment**

The General Manager is responsible for keeping the expenses within budget allocations and may adopt budget policies necessary to carry out that responsibility. No expenditure of funds shall be authorized unless sufficient funds have been appropriated by the Board or reallocated by the General Manager as described in this budget.

The General Manager may exercise discretion in the administration of the Budget to respond to changed circumstances, by requesting budget amendments between line items within their department. Budget transfers between departments must be approved by both department directors. Any single modification in excess of \$50,000, shall require approval by the Board. Any addition to the budget shall also require approval by the Board. All budget transfers are documented and tracked in the District's computerized financial system and reported to the Finance and Audit committee at their regular meetings on the first Thursday of each month.

The General Manager may authorize the hiring of full-time staff as necessary, as long as the position or classification has been authorized by the Board. In addition, the General Manager may authorize the hiring of temporary or part-time staff as needed.

In the event that the General Manager determines that an emergency exists requiring immediate action, the General Manager shall have the power, without prior Board action, to enter into contracts and agreements and expend funds on behalf of the District to ensure continuity of District operations per the Operations Policies and Procedures Manual, Section 1(F), Emergency Preparedness Authorization During District Emergencies.

#### **Financial Guidelines and Policies**

#### **General Financial Goals**

- Ensure delivery of an adequate level of water-related services, by assuring reliance on ongoing resources and maintaining an adequate financial base
- Ensure the District is in a position to respond to changes in the economy or new service requirements, without an undue amount of financial stress
- Assure ratepayers that the District is well-managed financially
- Adhere to the highest accounting and management policies as set by Government Finance Officers Association (GFOA), Governmental Accounting Standards Board (GASB), and other professional standards for financial reporting and budgeting

#### **Cash and Investments**

The District maintains cash and investment programs in accordance with the Investment Policy, which is intended to provide a guideline for the prudent investment of surplus cash, reserves, trust funds, and restricted monies and to outline a policy for maximizing the efficiency of the District's cash management system in compliance with Section 53646 of the Government Code of California. The policy applies to all financial assets of the District as accounted for in the audited financial statements. The primary objectives of the District's investment activities, in order of priority, are safety of principal through the mitigation of both credit and market risk, maintenance of the liquidity necessary to meet cash flow needs and, lastly, return on investment.

#### **Operating Budget Guidelines**

 Based on the District's definition of a balanced budget, current operating expenses will be paid from current revenues and reserves carried forward from the prior year. Additional personnel will only be requested to meet program initiatives and policy directives after service needs have been thoroughly examined, and it has been determined that additional staffing will result in increased revenue, enhanced operating efficiencies, or service levels.

#### **Reserve Policy**

This policy, incorporated with Board of Directors Resolution 2010-10, adopted on July 14, 2010, identifies restricted reserves as Future Capital Commitments, Funds Held for Others, and Debt Service. Board designated unrestricted reserves are identified in the policy as Emergency, Capital Replacement, and Operations.

#### Designated Reserves

#### 1. Emergency Reserve

The purpose of the Emergency Reserve is to ensure continued service to the District's customers and service areas for events which are impossible to anticipate and budget for. The Emergency Reserve is adjusted annually to a minimum of 15 percent of the annual operating budget.

#### 2. Capital Replacement Reserve

The Capital Replacement Reserve is earmarked for the purchase of operating equipment, physical plant, infrastructure, water conservation projects and other capital items. They are designed to stabilize funding for capital by accumulating "pay as you go" reserves available for necessary capital purchases. The Capital Replacement Reserve is funded through any sources other than capacity fees, including operating revenues, and is available for capital improvements.

#### 3. Reserve for Operations

The Reserve for Operations is to be used for working capital purposes and to ensure continuity of customer services regardless of cash flow. This Reserve is adjusted annually to a minimum amount sufficient to pay for three months of budgeted operating expenses, not exceeding a maximum of six months of budgeted operating expenses. Adequate reserves, along with sound financial policies, provide financial flexibility in the event of unanticipated expenses or revenue fluctuations.

#### Restricted Reserves

#### 1. Reserves for Future Capital Commitments

Reserves for Future Capital Commitments are established by resolution to ensure that specific fees are set aside to provide for expansion of the domestic water system. The annual minimum funded is represented by fees collected during the year. Appropriation of these reserves is done through Board action and funds appropriated to these reserves are invested in the same manner as other District investments, with interest earnings on the restricted reserves credited in a logical and systematic manner.

#### 2. Reserves for Funds Held for Others

Reserves for Funds Held for Others are established by the Board to be used to segregate funds held for others, such as refundable or prepaid deposits and are adjusted to equal the amount of funds held for others at year-end. Funds appropriated to these reserves are invested in the same manner as other District investments.

#### 3. Debt Service Reserve

The Debt Service Reserve is established to be used to provide for the repayment of debt. This reserve is maintained at the minimum required by funding covenants and funds appropriated to these reserves are invested in the same manner as other District investments, with interest earnings on the restricted reserves credited in a logical and systematic manner.

As of September 31, 2018 and 2017 respectively, the District's cash and investment balances were as follows:

CASH & INVESTMENT BALANCE CLASSIFICATIONS		eptember 30, 2018	Se	ptember 30, 2017
Restricted Cash and Investments				
Restricted Cash and Invesments - Capital Commitments	\$	25,318,383	\$	16,316,100
Restricted Cash and Investments - Funds Held for Others		3,229,761		2,772,712
Total Restricted Cash and Investments	\$	28,548,144	\$	19,088,812
Unrestricted Cash and Investments				
Designated:				
Reserve for Operations (3 months of budg. op. expenses)	\$	2,790,972	\$	2,252,877
Emergency Reserve (15% of budg. op. expenses)		1,674,583		1,351,726
Capital Replacement Reserve	_	24,006,635		23,304,210
Total Unrestricted Cash and Investments	\$	28,472,190	\$	26,908,813
Total Cash and Investments	\$	57,020,334	\$	45,997,625

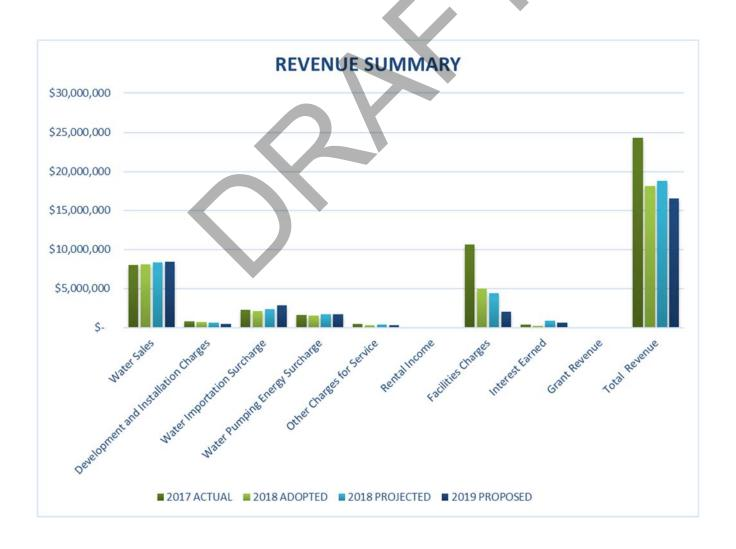
## **Operating Budget**



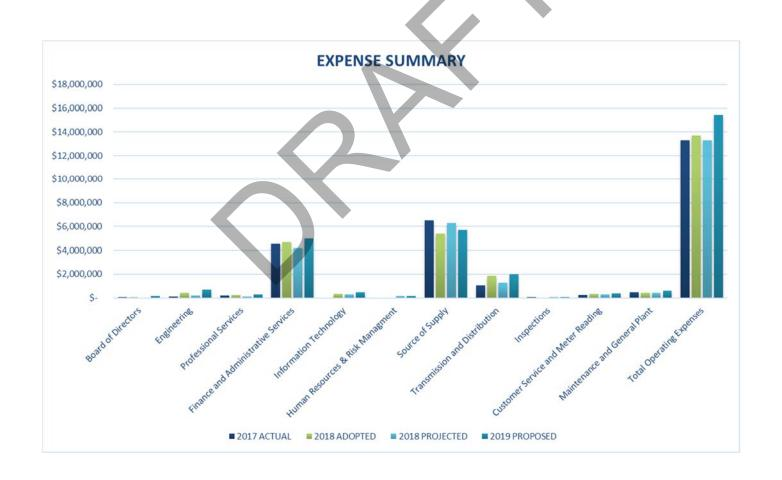
Well #5 Drilling

## **Financial Summary**

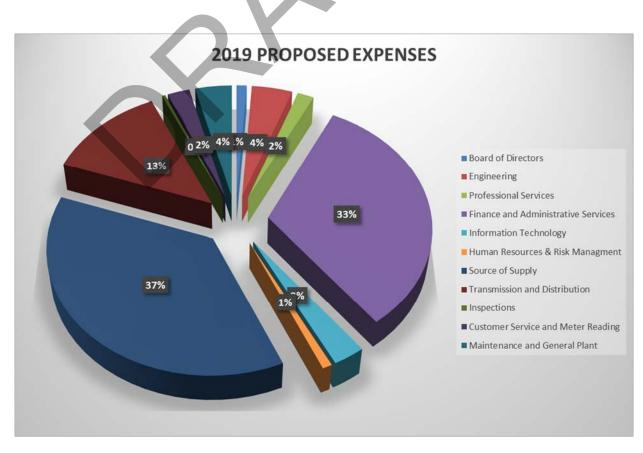
	2017		2018		2018		2019	I	Increase/		
	ACTUAL		ADOPTED	PR	ROJECTED	PI	ROPOSED	([	Decrease)		
Operating Revenue					_		_		_		
Water Sales	\$	8,033,538	\$ 8,079,388	\$	8,363,355	\$	8,437,000	\$	357,612		
Development and Installation Charges	;	818,430	720,600		682,628		485,000		(235,600)		
Water Importation Surcharge		2,288,455	2,160,000		2,375,405		2,853,000		693,000		
Water Pumping Energy Surcharge		1,641,681	1,566,443		1,700,357		1,717,000		150,557		
Other Charges for Service		484,995	348,534		426,303		361,500		12,966		
Total Operating Revenue		13,267,099	12,874,965		13,548,048		13,853,500		978,535		
Non-Operating Revenue											
Rental Income	\$	21,715	\$ 20,577	\$	20,400	\$	20,814	\$	237		
Facilities Charges		10,651,171	5,016,541		4,431,311		2,000,000		(3,016,541)		
Interest Earned		372,694	249,358		853,900		653,900		404,542		
Grant Revenue		-	-		-						
Total Non-Operating Revenue		11,045,580	5,286,476		5,305,611		2,674,714		(2,611,762)		
Total Revenue		24,312,679	18,161,441		18,853,659		16,528,214		(1,633,227)		



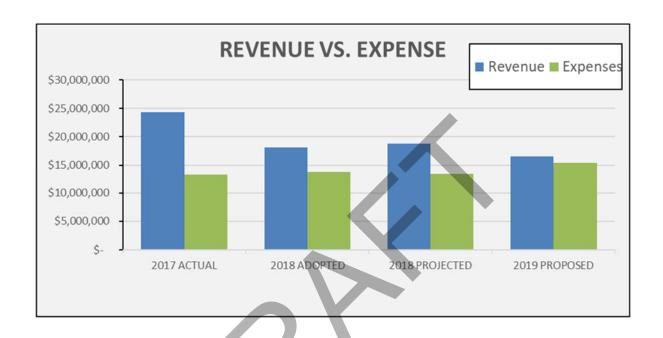
	2017	2018			2018		2019	Increase/																			
	ACTUAL	-	ADOPTED	PF	ROJECTED	Р	ROPOSED	(I	Decrease)																		
Operating Expenses																											
Board of Directors	\$ 81,838	\$	69,680	\$	30,838	\$	167,988	\$	98,308																		
Engineering	105,046		411,357		200,399		676,648		265,291																		
Professional Services	212,750		254,000		254,000		254,000		254,000		254,000		254,000		254,000		254,000		254,000		254,000		123,880		274,000		20,000
Finance and Administrative Services	4,526,849	4,681,601			4,169,988		5,002,492		320,891																		
Information Technology	-		328,952		281,466		449,893		120,941																		
Human Resources & Risk Managment	-		-		-		-		_		-		136,732		136,732		136,732										
Source of Supply	6,488,980		5,400,765		6,294,971		5,712,765		312,000																		
Transmission and Distribution	1,056,550		1,843,114		1,287,836		1,992,619		149,505																		
Inspections	75,444		-	- 80,619			55,445		55,445																		
Customer Service and Meter Reading	259,558		317,373		276,612		368,421		51,048																		
Maintenance and General Plant	477,521		411,827		432,128		432,128		432,128 608		608,194		196,367														
Total Operating Expenses	\$ 13,284,536	\$	13,718,670	\$	13,315,467	\$	15,445,197	\$	1,726,527																		
Total Revenue	\$ 24,312,679	\$	18,161,441	\$	18,853,659	\$	16,528,214	\$	(1,633,227)																		
Total Expenses	\$ 13,284,536	\$	13,718,670	\$	\$ 13,315,467		\$ 13,315,467		\$ 13,315,467 <b>\$</b> 15,44		15,445,197	\$	1,726,527														
Net Increase/(loss)	\$ 11,028,143	\$	4,442,771	\$			1,083,017	\$	(3,359,754)																		







	2017	2018	2018	2019
	ACTUAL	ADOPTED	PROJECTED	PROPOSED
Revenue	\$ 24,312,679	\$ 18,161,441	\$ 18,853,659	\$ 16,528,214
Expenses	\$ 13,284,536	\$ 13,718,670	\$ 13,315,467	\$ 15,445,197



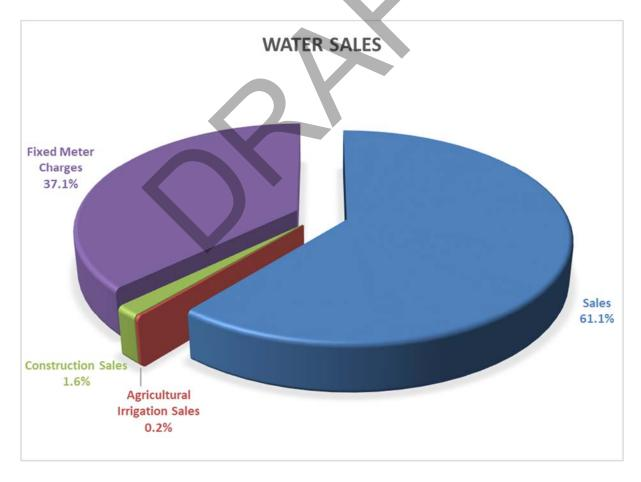
#### **Revenue Detail**

#### **OPERATING REVENUE**

#### Water Sales

The District produces potable water for sale to seven customer classes; single family residential, multifamily residential, commercial, industrial, irrigation, agricultural irrigation, and other. Most customers are billed on a bimonthly cycle based on the amount of water usage, which is metered and measured in hundred cubic feet (HCF) where 1 HCF is equal to 748 gallons, as well as a fixed charge for the meter. Proposed water sales for 2019 are \$8,437,000, a 4.4 percent increase above budgeted sales for 2018 with potable water usage estimated at 10,716 AF for 2019.

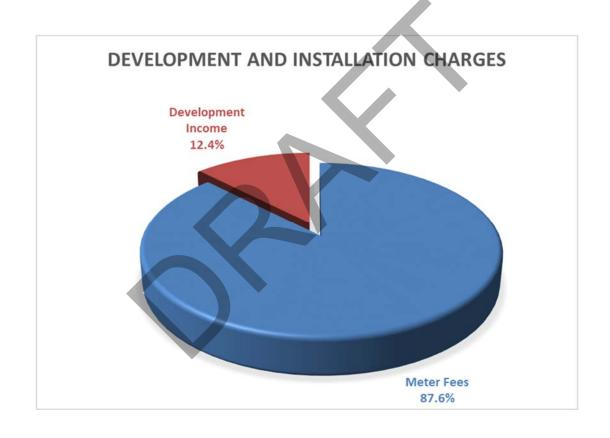
		2017 ACTUAL	2018 ADOPTED	2018 PROJECTED	2019 PROPOSED	CHANGE
Water Sales						
01-50-510-410100	Sales	\$ 4,917,722	\$ 4,750,617	\$ 5,100,271	\$ 5,151,000	\$ 400,383
01-50-510-410151	Agricultural Irrigation Sales	22,019	20,000	22,560	20,000	-
01-50-510-410171	Construction Sales	121,017	150,000	140,152	135,000	(15,000)
01-50-510-413011	Fixed Meter Charges	2,972,780	3,158,771	3,100,372	3,131,000	(27,771)
		8,033,538	8,079,388	8,363,355	8,437,000	357,612



#### Development and Installation Charges

The District incurs engineering, legal and administrative costs associated with new development, which are charged against deposits collected and recorded as revenue. The District also collects deposits for new service installations, which are recorded as revenue against the deposits when the services are installed. Proposed development and installation charges for 2019 are \$485,000, a 32.7 percent decrease below budgeted charges for 2018, based on conservative projections of a slowing in development growth.

		 2017 CTUAL	A	2018 DOPTED	PR	2018 OJECTED	PF	2019 ROPOSED	 CHANGE
Development and Installation Charges									
01-50-510-413021	Meter Fees	\$ 598,031	\$	619,974	\$	622,471	\$	425,000	\$ (194,974)
01-50-510-419011	Development Income	\$ 220,399	\$	100,626	\$	60,157	\$	60,000	\$ (40,626)
		\$ 818,430	\$	720,600	\$	682,628	\$	485,000	\$ (235,600)



#### Water Importation Surcharge

The Water Importation Surcharge is the cost to the end user (Rate Payer) for imported water supplies to offset existing groundwater overdraft not to exceed the actual State Water Project Water costs incurred by the District. The proposed water importation surcharge for 2019 is \$2,853,000, a 32.1 increase above the budgeted amount for 2018.

		2017 ACTUAL	A	2018 DOPTED	PF	2018 ROJECTED	P	2019 ROPOSED	CHANGE	
Water Importation Sur	charge									
01-50-510-415001	SGPWA Importation Charges	\$ 2,288,455	\$	2,160,000	\$	2,375,405	\$	2,853,000	\$	693,000

#### Water Pumping Energy Surcharge

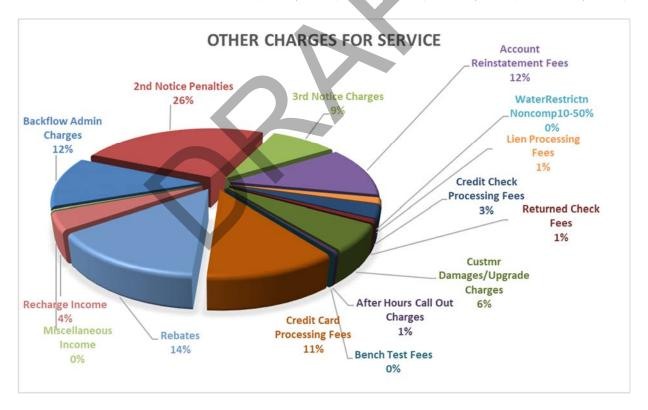
The Water Pumping Energy Surcharge is the cost to the end user (Rate Payer) for electricity to pump and deliver water. It includes all Southern California Edison (SCE) charges for operation of pumps and wells in the water system. Beaumont-Cherry Valley Water District uses SCE Time of Use (off peak) rates to limit the cost to the water user. The proposed water pumping energy surcharge for 2019 is \$1,717,000, a 9.6 percent increase above the budgeted amount for 2018.

		2017 ACTUAL	2018 ADOPTED	2018 PROJECTED	2019 PROPOSED	CHANGE
Water Pumping Energ	y Surcharge					
01-50-510-415011	SCE Power Charges	\$ 1,641,681	\$ 1,566,443	\$ 1,700,357	\$ 1,717,000	\$ 150,557

#### Other Charges for Service

Other Charges for Service include many of the user fees customers pay to utilize specific services such as account reinstatement fees, past due notices and other service fees. The proposed charges for 2019 are \$361,500, a 3.7 percent increase from budgeted charges for 2018.

		4	2017 ACTUAL	Α	2018 DOPTED	PF	2018 ROJECTED	P	2019 PROPOSED	С	HANGE
Other Charges for Serv	vice		,								
01-50-510-413001	Backflow Admin Charges	\$	41,971	\$	41,501	\$	44,884	\$	44,000	\$	2,499
01-50-510-417001	2nd Notice Penalties	\$	91,437	\$	93,072	\$	92,902	\$	92,000	\$	(1,072)
01-50-510-417011	3rd Notice Charges	\$	31,060	\$	32,000	\$	32,636	\$	32,000	\$	-
01-50-510-417021	Account Reinstatement Fees	\$	60,750	\$	35,490	\$	48,974	\$	44,000	\$	8,510
01-50-510-417030	WaterRestrictn Noncomp10-50%	\$	204	\$	-	\$	_	\$	-	\$	-
01-50-510-417031	Lien Processing Fees	\$	7,600	\$	5,000	\$	5,979	\$	5,000	\$	-
01-50-510-417041	Credit Check Processing Fees	\$	11,190	\$	12,000	\$	11,340	\$	11,000	\$	(1,000)
01-50-510-417051	Returned Check Fees	\$	2,730	\$	3,000	\$	3,034	\$	3,000	\$	
01-50-510-417061	Custmr Damages/Upgrade Charges	\$	23,253	\$	18,819	\$	56,635	\$	22,000	\$	3,181
01-50-510-417071	After Hours Call Out Charges	\$	1,750	\$	1,931	\$	1,599	\$	1,500	\$	(431)
01-50-510-417081	Bench Test Fees	\$	120	\$	-	\$	-	\$	-	\$	- '
01-50-510-417091	Credit Card Processing Fees	\$	40,800	\$	44,381	\$	41,582	\$	41,000	\$	(3,381)
01-50-510-419001	Rebates	\$	-	\$	_	\$	50,073	\$	50,000	\$	50,000
01-50-510-419021	Recharge Income	\$	82,539	\$	61,140	\$	30,637	\$	15,000	\$	(46,140)
01-50-510-419061	Miscellaneous Income	\$	89,591	\$	200	\$	6,028	\$	1,000	\$	800
		\$	484,995	\$	348,534	\$	426,303	\$	361,500	\$	12,966



#### **NON-OPERATING REVENUE**

#### Rental Income

The District owns four residential properties and charges rental income and utilities for use of the properties. Proposed rental income for 2019 is \$20,814, a 1.2 percent increase above budgeted revenue for 2018.

Rental Income		A	2017 CTUAL	A	2018 DOPTED	2018 JECTED	PI	2019 ROPOSED	СН	ANGE
01-50-510-471001	Rent - 12303 Oak Glen	\$	2,400	\$	2,400	\$ 2,400	\$	2,400	\$	-
01-50-510-471011	Rent - 13695 Oak Glen	\$	2,400	\$	2,400	\$ 2,400	\$	2,400	\$	-
01-50-510-471021	Rent - 13697 Oak Glen	\$	2,400	\$	2,400	\$ 2,400	\$	2,400	\$	-
01-50-510-471031	Rent - 9781 Avenida Miravilla	\$	2,400	\$	2,400	\$ 2,400	\$	2,400	\$	-
01-50-510-471101	Util - 12303 Oak Glen	\$	2,593	\$	2,273	\$ 2,200	\$	2,614	\$	341
01-50-510-471111	Util - 13695 Oak Glen	\$	2,438	\$	2,531	\$ 2,500	\$	2,500	\$	(31)
01-50-510-471121	Util - 13697 Oak Glen	\$	3,889	\$	3,436	\$ 3,400	\$	3,400	\$	(36)
01-50-510-471131	Util - 9781 Avenida Miravilla	\$	3,195	\$	2,737	\$ 2,700	\$	2,700	\$	(37)
		\$	21,715	\$	20,577	\$ 20,400	\$	20,814	\$	237

#### Facilities Charges

Facilities fees or development impact fees are paid by industrial, commercial and residential developers to fund the cost of the impacts of their developments on the District's water system. The District has collected facilities fees since the early 1980's. Facilities fees pay for oversizing of pipelines, new wells, tanks, transmission mains etc. needed to serve new developments. Proposed facilities charges for 2019 are \$2,000,000, a 60.1 percent decrease from budgeted facilities charges for 2018, based on conservative projections of a slowing in development growth.

		2017 ACTUAL		2018 ADOPTED		2018 PROJECTED		2019 PROPOSED		CHANGE	
Facilities Charges											
01-50-510-481001	Fac Fees-Wells	\$	1,997,733	\$	956,333	\$	818,541	\$	383,000	\$	(573,333)
01-50-510-481006	Fac Fees-Water Rights (SWP)	\$	1,287,645	\$	605,118	\$	550,597	\$	242,000	\$	(363,118)
01-50-510-481012	Fac Fees-Water Treatment Plant	\$	950,368	\$	454,950	\$	389,399	\$	182,000	\$	(272,950)
01-50-510-481018	Fac Fees-Local Water Resources	\$	509,802	\$	239,577	\$	217,991	\$	96,000	\$	(143,577)
01-50-510-481024	Fac Fees-Recycld Wtr Facilties	\$	1,585,963	\$	692,551	\$	649,477	\$	277,000	\$	(415,551)
01-50-510-481030	Fac Fees-Transmission (16")	\$	1,617,999	\$	774,550	\$	662,950	\$	310,000	\$	(464,550)
01-50-510-481036	Fac Fees-Storage	\$	2,072,029	\$	991,899	\$	848,982	\$	397,000	\$	(594,899)
01-50-510-481042	Fac Fees-Booster	\$	143,432	\$	68,662	\$	58,769	\$	27,000	\$	(41,662)
01-50-510-481048	Fac Fees-Pressure Reducing Stns	\$	73,264	\$	35,072	\$	30,019	\$	14,000	\$	(21,072)
01-50-510-481054	Fac Fees-Misc Projects	\$	77,473	\$	30,626	\$	26,214	\$	12,000	\$	(18,626)
01-50-510-481060	Fac Fees-Financing Costs	\$	318,922	\$	150,662	\$	130,663	\$	60,000	\$	(90,662)
01-50-510-485001	Front Footage Fees	\$	16,541	\$	16,541	\$	47,709	\$	-	\$	(16,541)
01-50-510-488001	Contributed Capital	\$	-	\$	-	\$	-	\$	-	\$	-
	-	\$	10,651,171	\$	5,016,541	\$	4,431,311	\$	2,000,000	\$	(3,016,541)

#### Interest Earned

The District currently holds a diverse portfolio of investments to meet both short term liquidity, mid-term cash funded Capital Improvement Plans, and long-term earnings. The goals for the District's investments are:

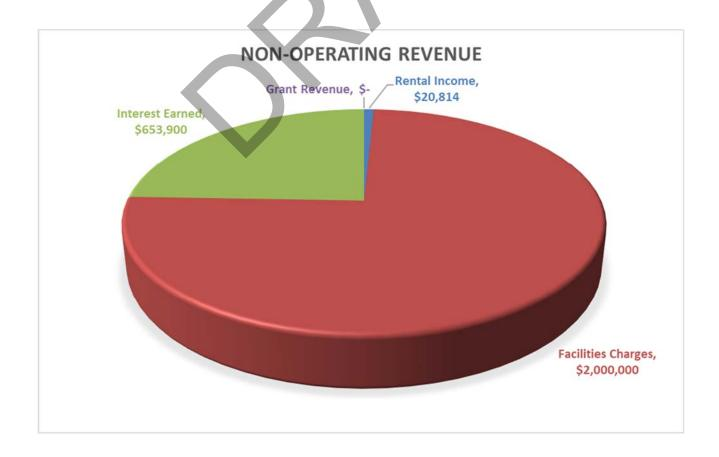
- Safety
- Liquidity
- Earn a total rate of return commensurate with the first two goals

The proposed \$653,900 of general interest earned for 2019 is based on the expected level of capital invested throughout the fiscal year, a 162.2 percent increase above 2018 budgeted interest revenue.

		2017 ACTUAL		2018 ADOPTED	2018 PROJECTED	2019 PROPOSED		 HANGE
Interest Earned								
01-50-510-490001	Interest Income - Bonita Vista	\$ 2,10	1 \$	1,995	\$ 1,900	\$	1,900	\$ (95)
01-50-510-490011	Interest Income-Fairway Canyon	61,92	:3	57,363	52,000		52,000	(5,363)
01-50-510-490021	Interest Income - General	308,67	0	190,000	800,000		600,000	410,000
01-50-510-490031	Unrlzd Gain/Loss on Investment	-		-			-	-
		372,69	4	249,358	853,900		653,900	404,542

#### Grant Revenue

The District does not anticipate receiving any grant funding in 2018.



## **Operating Expenses Detail**

#### 2018 DISTRICT-WIDE ACCOMPLISHMENTS

- Maintained and improved working relationships with regional stakeholders including:
  - City of Beaumont
  - o San Gorgonio Pass Water Agency
  - YVWD, City of Banning, San Gorgonio Pass Regional Water Alliance, County of Riverside, Riverside County Flood Control & Water Conservation District, and others
- Worked with SGPWA to complete design and bid activities related to the upsizing of the East Branch Extension - Noble Creek Turnout, from 20 cubic feet per second to 34 cubic feet per second
- Expect to complete Bogart Park Lease re-assignment for the remaining 12 year period from the County of Riverside to Beaumont Cherry Valley Recreation and Parks

#### 2019 DISTRICT-WIDE GOALS

- Continue improving working relationships with regional stakeholders including:
  - City of Beaumont
  - San Gorgonio Pass Water Agency
  - YVWD, City of Banning, San Gorgonio Pass Regional Water Alliance, County of Riverside,
     Riverside County Flood Control & Water Conservation District, and others
- Work with SGPWA to complete construction activities related to the upsizing of the East Branch Extension
   Noble Creek Turnout, from 20 cubic feet per second to 34 cubic feet per second
- Finalize as necessary Bogart Park Lease re-assignment for the remaining 12 year period from the County
  of Riverside to Beaumont Cherry Valley Recreation and Parks Department (BCVRPD) and work with
  BCVRPD to continue advancement of Bogart Park development opportunities and associated potential
  Lease extension
- Continue working with San Gorgonio Pass Water Agency regarding update of imported water supply rate

#### **BUDGET BY DEPARTMENT**

#### Department Descriptions

The District has three departments, each of which is an organizational unit of the District, providing distinct and different services. Included within each department are 2018 accomplishments and 2019 goals. Within every department are separate divisions, each with a listing of budgeted positions, a description of the division, and a three-year financial trend detailing the division's expenses at the account level.

Operating expenses are controlled at the department level and should not exceed appropriations. Budget transfers between divisions may be made administratively, if the transfer is within the same department. Budget transfers between departments must be approved by both department directors. Any single modification in excess of \$50,000 shall require approval by the Board. Any addition to the budget shall also require approval by the Board. All budget transfers are documented and tracked in the District's computerized financial system and reported to the Finance and Audit committee at their regular meetings on the first Thursday of each month.

#### Salaries and Benefits

The personnel budget for 2019 reflects 39 full-time equivalent (FTE) positions, not including the Board of Directors. This includes the addition of 2 FTE positions for fiscal 2019. The personnel budget for 2019 also reflects 6 part-time positions, for employees working 1,000 hours or less, for a total of 45 positions in the budget. Total payroll and related costs are budgeted at \$6,349,823 for an increase of \$1,284,183 or 25.4%, as compared to 2018.

The District reorganized between the end of 2011and beginning of 2012, losing 8 FTEs and an enormous amount of institutional knowledge. Over the years, as the economy has continued to recover, the reduction in workforce which resulted in a temporary suspension of certain operation and maintenance tasks, has been replaced by the need for additional personnel to reinstate suspended activities, add additional services, and meet state mandates. The following table depicts increases in personnel from fiscal 2015 through fiscal 2019 required in order to meet those requirements.

The Beaumont-Cherry Valley Water District Employee Association is the bargaining unit of the Beaumont- Cherry Valley Water District, with a multiyear Memorandum of Understanding (MOU) that expires on December 31, 2021. The MOU provides a COLA based upon the August to August Unadjusted Consumer Price Index, U.S. Cities average.

Personnel Summary by Department Full and Part-Time District Employees	2015 Actual	2016 Actual	2017 Actual	2018 Budget (FT)	2018 Budget (PT)	2019 Budget (FT)	2019 Budget (PT)
Engineering	2	3	5	3	4	4	3
Finance and Administrative Services							
Finance and Administrative Services	10	10	12	11	2	11	3
Information Technology	1	1	1	1	0	1	0
Human Resources	0	0	0	0	0	1	0
Operations							
Source of Supply	3	3	4	5	0	5	0
Transmission and Distribution	11	11	10	14	0	14	0
Field Inspections	0	0	0	0	0	0	0
Customer Service and Meter Reading	3	3	3	3	0	3	0
Maintenance and General Plant	0	0	0	0	0	0	0
Total Positions	30	31	35		43 (FT+PT)		45(FT+PT)

#### Salaries and Benefits

The District contributes to CalPERS, a multiple-employer defined benefit pension plan. Effective fiscal 2002, the District contracted the retirement formula of 2.7% @ 55. All employees hired before 01/01/13 are covered under this retirement formula, and are referred to as Classic Members. The Public Employees' Pension Reform Act

(PEPRA) went into effect 01/01/13, with a retirement formula of 2% @ 62. All employees hired after 12/31/12 and not a prior Classic Member of CalPERS, are covered under this retirement formula.

Participants are required to contribute up to 8% of their annual covered salary. In previous years the District's unfunded liability was included as a percentage of the employer's contribution. Effective fiscal 2018, CalPERS collects the employer contributions toward the plan's unfunded liability as dollar amounts instead of the prior method of a contribution rate. This is being done to avoid any possible funding issues that could arise from a declining payroll or reduction in the number of active members in the plan. The plan's normal contribution will continue to be collected as a percentage of payroll. The unfunded accrued liability (UAL) is billed at the beginning of the fiscal year, with the option of prepayment at a discounted rate or monthly payments. The District's UAL payment was \$111,538 for 2018. The District opted to go with the prepayment option of \$107,639, saving \$3,899.

Retiree Benefits/Other Post-Employment Benefits (OPEB)

The District offers post-employment medical benefits. Benefits and employee/employer contributions are based on a minimum of five years of service, hire date, and date of retirement. These benefits are currently funded on a payas-you-go basis.

Annual OPEB costs are calculated based on the Annual Required Contribution (ARC) of the employer, an amount actuarially determined in accordance with the parameters of GASB Statement 45.

ARC represents a level of funding that, if paid on an ongoing basis, is projected to cover normal expenses each year and to amortize any unfunded actuarial liabilities over a period not to exceed 30 years. In 2017, the District rolled forward its 2016 GASB 45 Actuarial Valuation with the assistance of an actuary.

## **BOARD OF DIRECTORS**

#### **BOARD OF DIRECTORS**

Board of Directors		Positions
Director, Division 1		1
Director, Division 2		1
Director, Division 3		1
Director, Division 4		1
Director, Division 5		1
	Total Positions	5

### Division Description

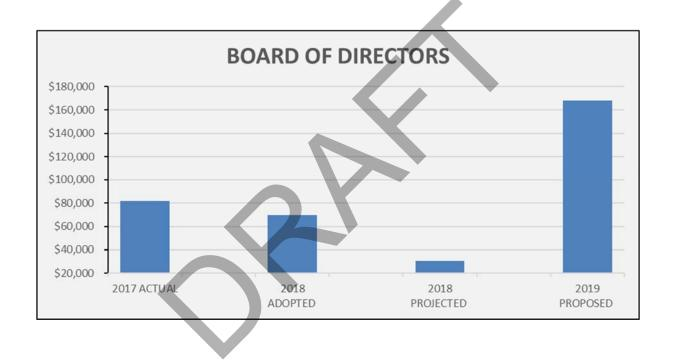
This division includes per diem paid to each Board member as well as the associated payroll tax expenses, election expenses and seminar/travel expenses.



Division Budget

Proposed expenses for 2019 are \$167,988, a 141.1 percent increase from budgeted expenses for 2018. This increase is primarily due to election-related expenses from the 2018 elections of four Directors, as well as an increase in the number of regular Board meetings held.

		2017		2018		2018		2019			
BOARD OF DIRECTORS		ACTUAL		ADOPTED		PROJECTED		PROPOSED		С	HANGE
01-10-110-500101	Board of Directors Fees	\$	24,400	\$	36,000	\$	26,800	\$	61,400	\$	25,400
01-10-110-500115	Social Security		1,500		2,235		1,662		3,807		1,572
01-10-110-500120	Medicare		354		525		389		891		366
01-10-110-500145	Workers' Compensation		239		520		229		890		370
01-10-110-500175	Training/Education/Mtgs/Travel		140		10,000		-		10,000		-
01-10-110-550012	Election Expenses		54,827		20,000		180		90,000		70,000
01-10-110-550042	Supplies-Other		378		400		1,579		1,000		600
01-10-110-550051	Advertising/Legal Notices		-		-		-		-		-
		\$	81,838	\$	69,680	\$	30,838	\$	167,988	\$	98,308



# **ENGINEERING**

#### **DIVISIONS**

Engineering

## 2018 ACCOMPLISHMENTS

- Prepared water supply review and analysis for the District, the San Gorgonio Pass Water Agency, and the San Gorgonio Pass Region stakeholders including an in depth review and analysis of District and regional water supply, water demand, expenses and financing analysis of current and future District and regional water supply needs and expenses as set forth in White Papers 1 through 7
- Commenced implementation of recycled water opportunity with the City of Beaumont including: coordination
  of activities with City of Beaumont Staff and Council Members; preparation of Recycled Water
  Implementation Memorandum and Implementation Schedule; preparation of recycled water booster station
  preliminary design requirements, design and equipment parameters, and construction schedule and
  associated expenses; participation in preparation of draft Memorandum of Understanding
- Provided complete in-house (District Staff) development support activities including but not limited to: planning, water system modeling, water supply review and assessment, development plan checking, main extension agreement preparation, construction support (including project management pre-construction and construction support, inspection, project coordination, project testing and commissioning, final project inspection, and project closeout)
- Continued revision to and improvement of Engineering Department including but not limited to: hiring of new Senior Engineer staff member; reorganization of engineering department to provide for second engineering staff member to support ongoing development activities, in house project development, and implementation of recycled water system activities; updating of existing equipment including implementation of new scanner/plotter equipment, etc.
- Provided engineering support to Operations department for rehabilitation and repair of existing wells due to failure or ongoing maintenance cycle activities as follows:
  - Maintenance activities related to equipment failures for Wells 22, 26, 29 pumping unit, Well 29 wiring,
     Well 3 electrical wiring and starter, and Well 25 wiring (Beaumont Basin Wells)
  - Maintenance activities related to on-going equipment maintenance activities for Wells 11, 12, 19 and 20 (Edgar Canyon Wells)

## **2019 GOALS**

- Continue advancing water supply review and analysis for the District, the San Gorgonio Pass Water Agency, and the San Gorgonio Pass region stakeholders
- Continue implementation of recycled water opportunity with the City of Beaumont including:
  - o Coordination of activities with City of Beaumont Staff and Council Members
  - o Preparation of recycled water implementation MOU and associated Recycled Water Agreement
  - Continue District recycled water implementation efforts
- Continue to provide in-house (District Staff) development support activities
- Provide support for rehabilitation and repair of existing Beaumont Basin and Edgar Canyon wells due to failure and ongoing maintenance cycle activities as follows:
  - o Maintenance activities related to equipment failures for Well 3 (Beaumont Basin Well)

- Maintenance activities related to on-going equipment maintenance activities for Wells 4A, 10, and
   18 (Edgar Canyon Wells)
- Complete Capital Improvement Design activities and commence construction for Noble Reservoir No. 2 and Pipeline, 2018 Replacement Pipeline Project, and Well 1A and 2A Well Drilling Project, Well 25 block wall, Noble Creek Recharge Facility Phase I security fencing, Noble Booster equipment purchase, 4A Booster equipment replacement
- Commence Capital Improvement Projects including request for proposals (as necessary) and design of Well 30 and 31, Well 1A and 2A Pumping Plants, Well 30 and 31 Pumping Plant, Raw Water Filter and Pump Station, City of Beaumont WWTP Recycled Water Booster Station and connection piping, 2750 PZ to 2850 PZ Booster Station, 2019 Replacement Pipelines, and miscellaneous projects
- Work with Finance Staff to complete a comprehensive rate study for Domestic Water and Recycled Water




### **ENGINEERING**

Engineering	Full Time Positions	Part-Time Positions
Director of Engineering	1	0
Senior Engineer	0	0
District Engineer	0	2
Civil Engineering Assistant	2	0
Customer Service Representative III	1	0
Engineering Intern	0	1
Total Positions		7

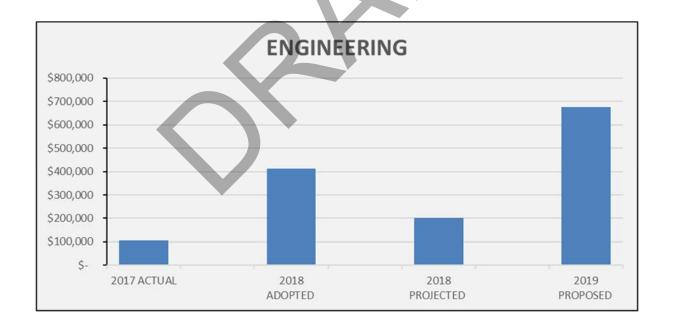
## **Division Description**

This division is responsible for the plan, design, and construction of the District's domestic water, non-potable water, and general District facilities included in the District's Ten Year Capital Improvement Plan. It develops and implements developer capacity and connection charges and tracks all new development within the District service area, prepares development review letters and agreements, and coordinates developer meetings.



Proposed expenses for 2019 are \$676,648, a 64.5 percent increase above budgeted expenses for 2018. The expected increase is due to the anticipated need for additional labor and associated benefits in the management of the District's Capital Improvement Plan.

		2017		2018		2018		2019		
ENGINEERING		 CTUAL	A	OOPTED	PRO	JECTED	PF	ROPOSED	C	HANGE
01-20-210-500105	Labor	\$ 224,190	\$	391,181	\$	254,807	\$	523,699	\$	132,518
01-20-210-500115	Social Security	15,041		24,489		16,151		37,186		12,697
01-20-210-500120	Medicare	3,518		5,730		3,777		8,702		2,972
01-20-210-500125	Health Insurance	21,086		43,440		19,346		94,896		51,456
01-20-210-500140	Life Insurance	477		1,524		576		2,640		1,116
01-20-210-500143	EAP Program	-		-		33		260		260
01-20-210-500145	Workers' Compensation	2,873		5,842		2,919		7,821		1,979
01-20-210-500150	Unemployment Insurance	-		13,303		-		17,810		4,507
01-20-210-500155	Retirement/CalPERS	29,949		57,099		30,962		77,054		19,955
01-20-210-500165	Uniforms & Employee Benefits	-		50		-		350		300
01-20-210-500170	Education Expenses	-		5,000		-		-		(5,000)
01-20-210-500175	Training/Education/Mtgs/Travel	35		1,000		53		6,000		5,000
01-20-210-500180	Accrued Sick Leave Expenses	(13,338)		16,230		4,270		26,765		10,535
01-20-210-500185	Accrued Vacation Expenses	(16,125)		13,127		2,521		20,238		7,111
01-20-210-500187	Accrual Leave Payments	-		2,657		384		21,741		19,084
01-20-210-500195	CIP Related Labor	(175, 160)		(169,314)		(136, 199)		(169,314)		-
01-20-210-550051	Advertising/Legal Notices	-		-		800		800		800
01-20-210-550068	Software Maintenance	12,500		-		-		-		-
		\$ 105,046	\$	411,357	\$	200,399	\$	676,648	\$	265,291



# FINANCE AND ADMINISTRATIVE SERVICES

## **DIVISIONS**

- Professional Services
- Finance and Administrative Services
- Information Technology
- Human Resources

#### 2018 ACCOMPLISHMENTS

- Obtained an unmodified "clean" opinion for the financial statement audit of the year ended December 31, 2017
- Submitted first ever Comprehensive Annual Financial Report (CAFR), for the year ended December 31, 2017, to the Government Finance Officers' Association (GFOA) for an anticipated Certificate of Achievement for Excellence in Financial Reporting
- Investments: improved investments practices to maximize interest earning by 159% increase from prior year
- Records Retention Project: Records Retention Policy was updated to reflect best practices and current law.
   Staff organized, sorted and purged 10 years of obsolete records. Many records were scanned and organized prior to destruction
- Implemented first round of Salary Compensation Study
- Configured the Integrated Voice Response (IVR) system to provide automated calling notifications for past due balance and emergency shut off notifications, thereby creating efficiencies and improving customer service to the District's rate payers
- Began heavy deployment of Automated Meter Reading (AMR) technology both as upgrades and retrofits
  to existing meters, with the design of providing a streamlined and efficient way for staff to read water meters
  electronically
- Completed Phase I of the Supervisory Control and Data Acquisition System (SCADA) internally by replacing old hardware, upgrading operating systems, implementing new communication protocols and deploying software
- Built a server and installed all components of an upgraded version of Springbrook, the District's Accounting/Financial/Utility Billing/HR software system that is critical to District operations and used to process all transactions, saving the District \$35,000

#### **2019 GOALS**

- Obtain an unmodified "clean" opinion for the financial statement audit of the year ended December 31, 2018
- Timely completion of the District's audited Comprehensive Annual Financial Report (CAFR) and submittal to the Government Officers Association (GFOA) for the annual Certificate of Achievement for Excellence in Financial Reporting for the year ending December 31, 2018
- Timely production of District Budget and first ever submission of Budget document, for the 2020 calendar year, to California Society of Municipal Finance Officers (CSMFO) for an anticipated Operating Budget Excellence Award

- Continue with the AMR deployment project with a goal of upgrading and retrofitting 2,400 meters with AMR technology
- Deploy additional phone system equipment to prevent single points of failure in the system that may cause system outages
- Upgrade District email system to ensure the most up-to-date and secure systems are being utilized
- Continue seeking prudent cost saving mechanisms, such as applying for Grants for Capital Improvement Projects, etc.
- Create financial stability by initiating overdue Water Rate Study
- Update of District's Policy to current best practices and current laws, where applicable



## **PROFESSIONAL SERVICES**

There are no positions budgeted in this division.

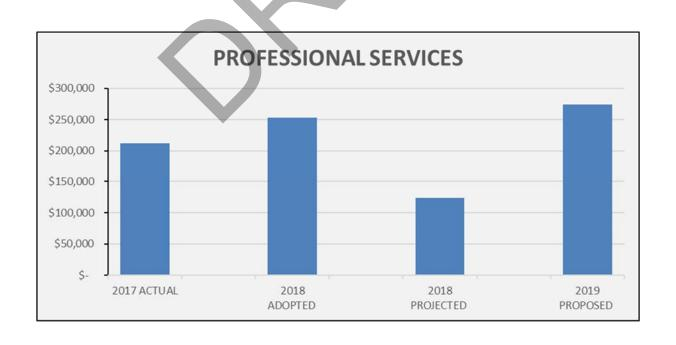
## Division Description

This category includes professional services from outside consultants for legal services, engineering, auditing, and other professional services.

## Division Budget

Proposed expenses for 2019 are \$274,000, a 7.9 percent increase above budgeted professional services expenses for 2018, due to an anticipated increase in other professional services expenses.

		2017		2018		2018		2019	
PROFESSIONAL SERVICES	3	 ACTUAL	A	DOPTED	PRO	JECTED	PR	ROPOSED	 CHANGE
01-20-210-540012	Dev Reimbursable Engineering	\$ 32,095	\$		\$	-	\$	-	\$ -
01-20-210-540018	Grant & Loan Procurement	-		- 4		-		-	-
01-20-210-540048	Permits, Fees & Licensing	-		2,000		1,608		2,000	-
01-20-210-580031	Outside Engineering	14,048		60,000		-		60,000	-
01-20-210-580032	CIP Related Outside Engineering	-		(40,000)		-		(40,000)	-
01-30-310-580001	Accounting & Audit	28,294		35,000		26,485		35,000	-
01-30-310-580011	General Legal	75,697		150,000		47,224		150,000	-
01-30-310-580036	Other Professional Services	19,890		5,000		15,905		25,000	20,000
01-50-510-550096	Beaumont Basin Watermaster	42,726		42,000		32,658		42,000	-
		\$ 212,750	\$	254,000	\$	123,880	\$	274,000	\$ 20,000



#### FINANCE AND ADMINISTRATIVE SERVICES

Finance and Administrative Services	Full Time Positions	
General Manager	1	0
Director of Finance and Administrative Services	1	0
Senior Finance and Administrative Analyst	1	0
Senior Accountant	1	0
Accountant III	1	1
Accounting Technician	1	0
Administrative Assistant	1	1
Customer Service Representative III	1	0
Customer Service Representative II	1	0
Customer Service Representative I	2	1
Total Positions		14

## Division Description

This division includes all administrative salaries, employee benefits, operating supplies, property insurance and other expenses associated with the following administrative functions of the District.

## General Manager

Appointed by the Board of Directors, the General Manager plans, directs and oversees District programs, services and resources in accordance with short and long-range goals, policy statements and directives.

## Accounting

The accounting section is responsible for managing the general ledger, bank reconciliation, fixed assets, financial reports, payroll, accounts payable, accounts receivable, annual budget and investment and cash management.

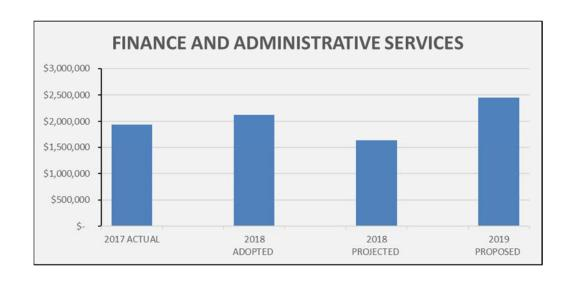
## Billing and Customer Service

This section is responsible for managing all billing data, coordinating with other departments, ensuring that all customer bills are accurate and sent on time, providing assistance with payments, opening and closing accounts, account information, water consumption and more.



Proposed expenses for 2019 are \$2,448,492, a 15.1 percent increase above budgeted finance and administrative services expenses for 2018.

			2017		2018		2018		2019	
FINANCE AND ADMINISTRA	ATIVE SERVICES	1	ACTUAL	Δ	DOPTED	PR	OJECTED	PI	ROPOSED	CHANGE
01-30-310-500105	Labor	\$	1,021,099	\$	963,090	\$	812,220	\$	1,088,933	\$ 125,843
01-30-310-500110	Overtime		36		-		5,877		5,604	5,604
01-30-310-500115	Social Security		56,735		62,324		48,165		87,863	25,539
01-30-310-500120	Medicare		17,477		14,583		25,871		20,558	5,975
01-30-310-500125	Health Insurance		178,351		246,160		167,534		260,964	14,804
01-30-310-500130	CalPERS Health Admin Costs		1,686		2,000		1,846		2,000	-
01-30-310-500140	Life Insurance		3,612		6,072		3,334		6,564	492
01-30-310-500143	EAP Program		-		-		179		777	777
01-30-310-500145	Workers' Compensation		9,716		14,012		8,845		15,866	1,854
01-30-310-500150	Unemployment Insurance		1,343		32,751		-		37,032	4,281
01-30-310-500155	Retirement/CalPERS		127,248		156,625		131,741		178,906	22,281
01-30-310-500161	Estim Current Yr OPEB Expense		103,103		100,000		-		100,000	-
01-30-310-500165	Uniforms & Employee Benefits		472		750		571		750	-
01-30-310-500170	Education Expenses		448		2,000		1,054		-	(2,000)
01-30-310-500175	Training/Education/Mtgs/Travel		10,903		15,000		10,725		17,000	2,000
01-30-310-500180	Accrued Sick Leave Expenses		30,865		27,897		17,945		62,055	34,158
01-30-310-500185	Accrued Vacation Expenses		106,656		103,444		29,451		91,967	(11,477)
01-30-310-500187	Accrual Leave Payments		-		40,781		34,814		159,803	119,022
01-30-310-500195	CIP Related Labor		(12,325)		-		-		-	-
01-30-310-550001	Bank/Financial Service Fees		48,055		42,000		14,607		20,000	(22,000)
01-30-310-550006	Cashiering Shortages/Overages		16		50		55		50	-
01-30-310-550008	Transaction/Return Fees		-		3,000		1,277		3,000	-
01-30-310-550010	Transaction/Credit Card Fees		-		44,381		41,907		44,000	(381)
01-30-310-550014	Credit Check Fees		-		12,000		5,742		10,000	(2,000)
01-30-310-550018	Employee Medical/First Aid		10		200		-		100	(100)
01-30-310-550024	Employment Testing		210		200		127		200	-
01-30-310-550030	Membership Dues		41,964		42,000		36,129		42,000	-
01-30-310-550036	Notary & Lien Fees		1,868		2,000		1,345		2,000	-
01-30-310-550042	Office Supplies		15,366		10,500		11,702		10,500	-
01-30-310-550046	Office Equipment		36,759		40,000		20,497		17,000	(23,000)
01-30-310-550048	Postage		49,327		50,000		51,552		5,000	(45,000)
01-30-310-550050	Utility Billing Service		-		-		67,000		68,000	68,000
01-30-310-550051	Advertising/Legal Notices		4,298		4,000		5,412		4,000	-
01-30-310-550054	Property, Auto& Gen Liab Insur		73,674		80,000		72,172		80,000	-
01-30-310-550066	Subscriptions		6,657		3,000		-		2,000	(1,000)
01-30-310-550072	Misc Operating Expenses		-		1,000		4,446		1,000	-
01-30-310-550078	Bad Debt Expense		12		5,000		-		3,000	(2,000)
		\$	1,935,641	\$	2,126,820	\$	1,634,142	\$	2,448,492	\$ 321,672
NOTE: System Depreciation	is omitted from the chart for clarity	7								
01-30-310-550084	Depreciation	\$	2,591,208	\$	2,554,781	\$	2,535,846	\$	2,554,000	\$ (781)



## **INFORMATION TECHNOLOGY**

Information Technology	Full Time Positions	Part-Time Positions
Information Systems Manager	1	0
Total Positions		1

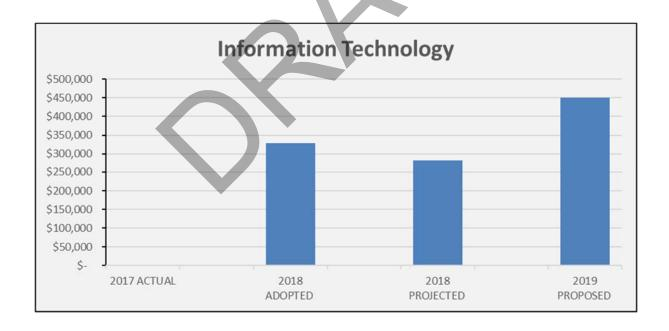
# **Division Description**

This division includes the administrative salaries, employee benefits, operating supplies, and other expenses associated with the effective and efficient integration of technology into the District's business practices and procedures.



Proposed expenses for 2019 are \$449,893, a 36.8 percent increase above budgeted information technology expenses for 2018, due to an anticipated increase in salary and benefit expenses and license, maintenance, and support expenses related to information technology.

		2	2017		2018		2018		2019		
INFORMATION TECHNO	LOGY	AC	TUAL	ΑI	OOPTED	PR	DJECTED	PR	OPOSED	C	HANGE
01-30-315-500105	Labor	\$	-	\$	118,311	\$	109,968	\$	151,008	\$	32,697
01-30-315-500115	Social Security		-		7,802		6,927		13,627		5,825
01-30-315-500120	Medicare		-		1,825		1,620		3,187		1,362
01-30-315-500125	Health Insurance		-		21,720		21,714		23,724		2,004
01-30-315-500140	Life Insurance		-		780		503		972		192
01-30-315-500143	EAP Program		-		-		16		65		65
01-30-315-500145	Workers' Compensation		-		1,709		1,101		2,181		472
01-30-315-500150	Unemployment Insurance		-		4,023		-		5,135		1,112
01-30-315-500155	Retirement/CalPERS		-		11,648		10,694		13,989		2,341
01-30-315-500175	Training/Education/Mtgs/Travel		-		4,000		498		4,000		-
01-30-315-500180	Accrued Sick Leave Expenses		-		6,883		-		8,785		1,902
01-30-315-500185	Accrued Vacation Expenses		-		14,648		2,275		15,972		1,324
01-30-315-500187	Accrual Leave Payments		-		7,458		-		43,303		35,845
01-30-315-500195	CIP Related Labor		-		(31,855)		-		(31,855)		-
01-30-315-501511	Phones - 560 Magnolia		-		25,200		19,259		28,000		2,800
01-30-315-501561	Phones - 815 E. 12th		-		2,800		3,816		3,800		1,000
01-30-315-550030	Membership Dues		-		2,000		289		2,000		-
01-30-315-550044	Printing/Toner & Maint		-		15,000		13,094		17,000		2,000
01-30-315-550051	Advertising/Legal Notices		-		<del>-</del>		-		-		-
01-30-315-580016	Computer Hardware		-		20,000		11,790		20,000		-
01-30-315-580021	IT/Software Support		-		5,000		2,687		5,000		-
01-30-315-580026	License/Maintenance/Support		-		90,000		75,214		120,000		30,000
		\$		\$	328,952	\$	281,466	\$	449,893	\$	120,941



## **HUMAN RESOURCES AND RISK MANAGEMENT**

Human Resources		Part-Time Positions
Human Resources Manager	1	0
Total Positions		1

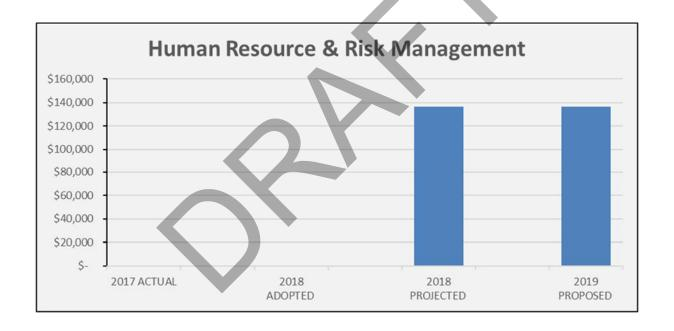
# **Division Description**

This division ensures the District is compliant with all legal and regulatory requirements related to personnel, as well as a healthy and happy workplace environment.



This is a new division for 2019, based on recommendations made in the study performed by outside human resources consultants, with proposed expenses of \$136,732 for 2019.

			017		018		2018		2019		
HUMAN RESOURCES AN	D RISK MANAGEMENT	AC1	ΓUAL	ADC	PTED	PRO	DJECTED	PR	OPOSED	CI	HANGE
01-30-320-500105	Labor	\$	-	\$	-	\$	64,626	\$	64,626	\$	64,626
01-30-320-500110	Overtime		-		-		-		-		-
01-30-320-500115	Social Security		-		-		4,914		4,914		4,914
01-30-320-500120	Medicare		-		-		1,150		1,150		1,150
01-30-320-500125	Health Insurance		-		-		23,724		23,724		23,724
01-30-320-500140	Life Insurance		-		-		432		432		432
01-30-320-500143	EAP Program		-		-		65		65		65
01-30-320-500145	Workers' Compensation		-		-		4,561		4,561		4,561
01-30-320-500150	Unemployment Insurance		-		-		2,198		2,198		2,198
01-30-320-500155	Retirement/CalPERS		-		-		10,618		10,618		10,618
01-30-320-500177	General Safety Training & Supplies		-		-		10,200		10,200		10,200
01-30-320-500180	Accrued Sick Leave Expenses		-		-		7,014		7,014		7,014
01-30-320-500185	Accrued Vacation Expenses		-		-		7,230		7,230		7,230
01-30-320-500187	Accrual Leave Payments		-		-		-		-		-
01-30-320-550051	Advertising/Legal Notices		-		-		-		-		-
		\$	-	\$	4.	\$	136,732	\$	136,732	\$	136,732



# **OPERATIONS**

#### **DIVISIONS**

- Source of Supply
- Transmission and Distribution
- Field Inspections
- Customer Service and Meter Reading
- Maintenance and General Plant

### 2018 ACCOMPLISHMENTS

- Rehabilitation of four (4) wells in Edgar canyon to maximize low cost water resources and reduce the need for expensive imported water replenishment.
- Improved District Safety Program by utilizing professional risk management, updating Injury and Illness Prevention Program (IIPP), safe work practices, training, and by providing additional safety equipment.
- Improved management practices at the Noble Creek Recharge Facility Phases I and II, significantly reducing the cost of maintenance and increasing groundwater recharge capabilities.

### **2019 GOALS**

- Ongoing Improve best management practices to reduce staff exposure to workplace hazards by mitigating hazards, providing professional development opportunities, and increasing access to safety equipment and training.
- Ongoing Complete the District's first full cycle of well rehabilitation in Edgar Canyon by rehabilitating an additional four (4) canyon wells to maximize low cost water resources and reduce the need for imported water.
- Receive permitting from the California Department of Water Resources for the use of Title 22 compliant recycled water in the Districts non-potable water system.

### SOURCE OF SUPPLY

Source of Supply	Full Time Positions	Part-Time Positions
Recycled Water Supervisor	1	0
Production Supervisor	1	0
Production Maintenance II	2	0
Production Maintenance I	1	0
Total Positions		5

## Division Description

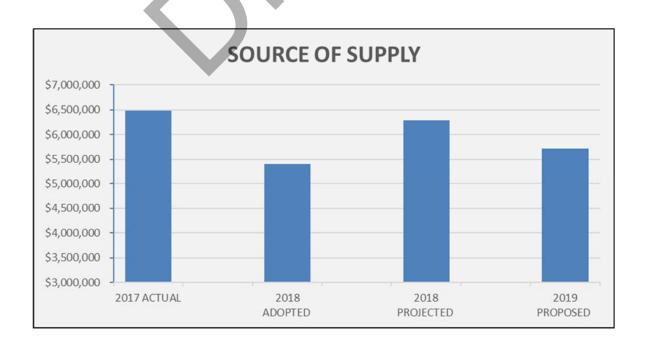
Source of Supply represents the division responsible for expenses related to the operation and maintenance of wells, booster stations, storage facilities, State Water Project supplies. It oversees supervisory control and data acquisition (SCADA), water quality functions, and the construction, installation, testing, calibration, maintenance and repair of electrical systems and process control instrumentation systems.



When well No. 2 was sunk north of Beaumont, it produced an adequate supply of water to the town, and a canal flume was built to bring it to Beaumont. The complexity of such an undertaking involved shoring up the canal wall, as can be seen in this photograph. (Courtesy of SGPHS.)

Source of supply expenses for 2019 are proposed as \$5,712,765, a 5.8 percent increase above 2018 budgeted expenses.

		2017	2018	2018	2019	
SOURCE OF SUPPLY		ACTUAL	ADOPTED	PROJECTED	PROPOSED	CHANGE
01-40-410-500105	Labor	\$ 192,622	\$ 328,948	\$ 195,436	\$ 339,562	\$ 10,614
01-40-410-500110	Overtime	13,766	18,393	4,178	18,568	175
01-40-410-500111	Double Time	180	930	745	1,631	701
01-40-410-500113	Standby/On-Call	-	4,550	8,333	9,275	4,725
01-40-410-500115	Social Security	14,436	21,988	13,572	26,983	4,995
01-40-410-500120	Medicare	3,376	5,148	3,181	6,316	1,168
01-40-410-500125	Health Insurance	63,023	108,600	63,803	118,620	10,020
01-40-410-500140	Life Insurance	878	2,160	989	2,316	156
01-40-410-500143	EAP Program	-	-	69	325	325
01-40-410-500145	Workers' Compensation	11,813	23,214	10,814	24,619	1,405
01-40-410-500150	Unemployment Insurance	-	48,080	2,325	51,129	3,049
01-40-410-500155	Retirement/CalPERS	48,143	75,285	46,677	77,416	2,131
01-40-410-500165	Uniforms & Employee Benefits	1,410	2,200	905	2,600	400
01-40-410-500170	Education Expenses	61	1,000	3,093	-	(1,000)
01-40-410-500175	Training/Education/Mtgs/Travel	1,190	4,000	1,100	4,000	-
01-40-410-500180	Accrued Sick Leave Expense	8,417	9,519	7,578	16,792	7,273
01-40-410-500185	Accrued Vacation Expenses	19,126	6,355	9,615	21,897	15,542
01-40-410-500187	Accrual Leave Payments	-	6,235	-	26,091	19,856
01-40-410-500195	CIP Related Labor	-	(25,000)	(119)	(25,000)	-
01-40-410-500501	State Project Water Purchases	4,308,030	2,813,692	3,699,601	2,853,000	39,308
01-40-410-500511	Ground Water Purchases	-		-	-	-
01-40-410-501101	Electricity - Wells	1,575,484	1,566,443	1,895,741	1,717,000	150,557
01-40-410-501201	Gas - Wells	180	225	179	225	-
01-40-410-510011	Treatment & Chemicals	59,902	80,000	82,418	90,000	10,000
01-40-410-510021	Lab Testing	49,943	90,000	37,180	120,000	30,000
01-40-410-510031	Small Tools, Parts & Maint	2,807	3,200	1,690	3,200	-
01-40-410-520021	Maint & Rpr-Telemetry Equip	3,381	10,000	-	10,000	-
01-40-410-520031	Maint & Rpr-General Equipment	527	-	-	-	-
01-40-410-520061	Maint & Rpr-Pumping Equipment	40,297	125,000	109,572	125,000	-
01-40-410-540048	Permits, Fees & Licensing	-	-	-	-	-
01-40-410-540084	State Mandates & Tariffs	69,988	70,000	96,293	70,000	-
01-40-410-550024	Employment Testing		200	-	200	-
01-40-410-550066	Subscriptions		400	-	1,000	600
		\$ 6,488,980	\$ 5,400,765	\$ 6,294,971	\$ 5,712,765	\$ 312,000



## TRANSMISSION AND DISTRIBUTION

Transmission and Distribution	Full Time Positions	Part-Time Positions
Director of Operations	1	0
Assistant Director of Operations	1	0
Field Superintendent	1	0
Transmission and Distribution Supervisor	1	0
Water Utility Person III	3*	0
Water Utility Person II	2*	0
Water Utility Person I	5*	0
Total Positions		14
*Fractions of positions budgeted across more than one Maintenance and General Plant)	division (i.e. Field	Inspections and

## **Division Description**

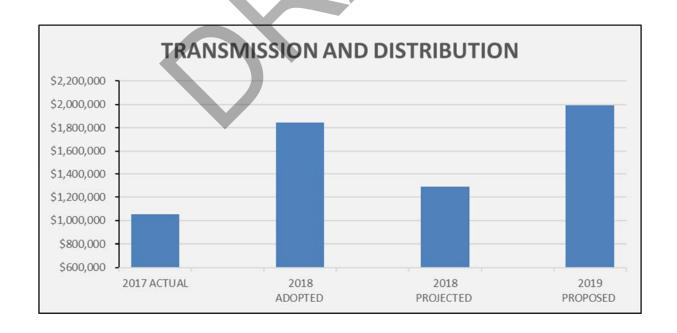
This division includes the maintenance of the distribution system, service connections, meters, reservoirs and pressure regulating stations that deliver water throughout the District. This division also includes expenses associated with new service requests, fire hydrants and fire services.



At the beginning of the 20th Century, water-well drilling was quite a chore due to the fact that there was no sophisticated well-drilling equipment as there is today. Seen here is a wood-constructed derrick used in Edgar Canyon for drilling for water. Although rather crude compared with today's equipment, it did get the job done. (Courtesy of SGPHS.)

Proposed expenses for 2019 are \$1,992,619, an 8.1 percent increase above 2018 budgeted transmission and distribution expenses.

		2017	2018	2018		2019	
TRANSMISSION AND DIS	STRIBUTION	 ACTUAL	 DOPTED	 OJECTED	PF	ROPOSED	 CHANGE
01-40-440-500105	Labor	\$ 419,114	\$ 922,072	\$ 553,064	\$	901,594	\$ (20,478)
01-40-440-500110	Overtime	23,951	36,825	34,567		40,243	3,418
01-40-440-500111	Double Time	1,844	3,000	5,536		4,607	1,607
01-40-440-500113	Standby/On-Call	-	7,800	12,367		15,600	7,800
01-40-440-500115	Social Security	32,395	61,467	40,580		71,623	10,156
01-40-440-500120	Medicare	7,681	14,387	9,475		16,763	2,376
01-40-440-500125	Health Insurance	157,384	304,080	176,772		309,348	5,268
01-40-440-500140	Life Insurance	2,057	6,060	2,724		6,048	(12)
01-40-440-500143	EAP Program	-	-	170		847	847
01-40-440-500145	Workers' Compensation	19,053	51,310	25,131		50,310	(1,000)
01-40-440-500155	Retirement/CalPERS	89,960	170,684	119,704		174,925	4,241
01-40-440-500165	Uniforms & Employee Benefits	3,887	4,500	5,755		5,500	1,000
01-40-440-500170	Education Expenses	282	1,000	-		-	(1,000)
01-40-440-500175	Training/Education/Mtgs/Travel	14	500	1,239		3,000	2,500
01-40-440-500180	Accrued Sick Leave Expense	39,478	9,260	15,983		46,222	36,962
01-40-440-500185	Accrued Vacation Expenses	50,235	20,816	34,741		64,919	44,103
01-40-440-500187	Accrual Leave Payments	-	28,454	30,432		75,670	47,216
01-40-440-500195	CIP Related Labor	-	(57,300)	(50,431)		(60,000)	(2,700)
01-40-440-510031	Small Tools, Parts & Maint	8,074	6,500	6,933		8,500	2,000
01-40-440-520071	Maint & Rpr-Pipelines&Hydrants	46,321	55,000	78,959		55,000	-
01-40-440-520081	Maint & Rpr-Pressure Regulatrs	97	7,500	6,546		7,500	-
01-40-440-540001	Backflow Program	724	2,500	2,649		7,500	5,000
01-40-440-540024	Inventory Adjustments	3,408	3,000	(215)		3,000	-
01-40-440-540036	Line Locates	2,142	3,500	4,714		3,500	-
01-40-440-540042	Meters Maintenance & Services	130,561	150,000	150,361		150,000	-
01-40-440-540078	Reservoirs Maintenance	17,788	30,000	19,781		30,000	-
01-40-440-550024	Employment Testing	100	200	300		400	200
01-40-440-550051	Advertising/Legal Notices	-	_	-		-	-
		\$ 1,056,550	\$ 1,843,114	\$ 1,287,836	\$	1,992,619	\$ 149,505



## **INSPECTIONS**

Inspections	Full Time Positions	Part-Time Positions
Transmission and Distribution Supervisor	0*	0
Total Positions		0*
*Budget amount represents portion of full time-position of Distribution employees who perform duties within this division		Fransmission and

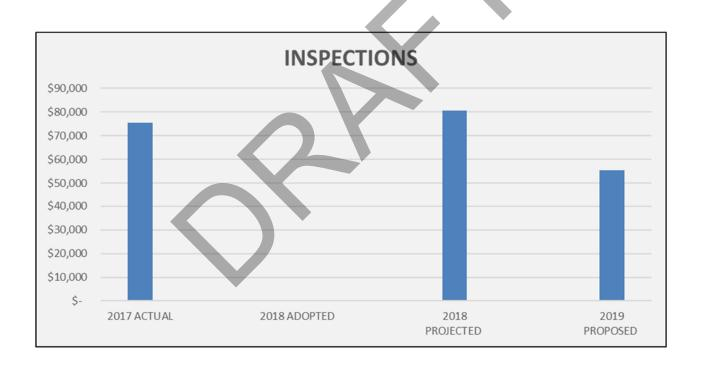
# Division Description

This division includes the labor expenses of inspecting developer-constructed additions to the distribution system such as service connections, meters, reservoirs and pressure regulating stations that deliver water throughout the District. These expenses are typically recovered through inspection fees and development charges.



The budgeted expenses associated with field inspections have previously been included with the budget for other divisions, such as transmission and distribution or customer service and meter reading. Proposed expenses for 2019 are \$55,445.

			2017	2	018		2018		2019		
INSPECTIONS		A	CTUAL	ADO	OPTED	PRO	JECTED	PR	OPOSED	С	HANGE
01-40-450-500105	Labor	\$	46,620	\$	-	\$	35,420	\$	28,126	\$	28,126
01-40-450-500110	Overtime		568		-		17,017		4,985		4,985
01-40-450-500111	Double Time		-		-		-		217		217
01-40-450-500113	Standby/On-Call		-		-		-		88		88
01-40-450-500115	Social Security		2,930		-		2,996		2,075		2,075
01-40-450-500120	Medicare		685		-		701		486		486
01-40-450-500125	Health Insurance		13,566		-		14,573		8,064		8,064
01-40-450-500140	Life Insurance		143		-		180		192		192
01-40-450-500143	EAP Program		-		-		2		22		22
01-40-450-500145	Workers' Compensation		2,103		-		2,143		1,991		1,991
01-40-450-500155	Retirement/CalPERS		8,829		-		7,587		9,199		9,199
		\$	75,444	\$	<del>-</del>	\$	80,619	\$	55,445	\$	55,445



## **CUSTOMER SERVICE AND METER READING**

Customer Service and Meter Reading	Full Time Positions	Part-Time Positions
Water Utility Person III	1	0
Water Utility Person II	2	0
Total Positions		3

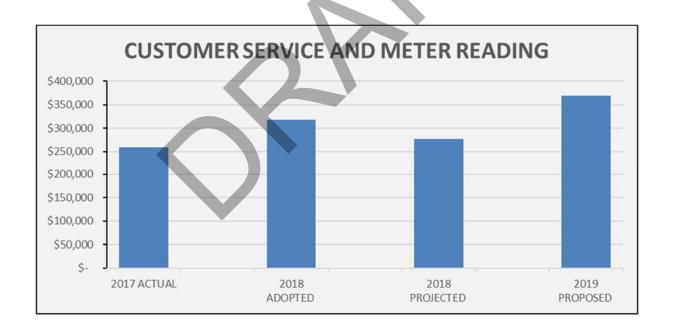
# Division Description

This department conducts meter reading and field related customer service activities for approximately 18,744 accounts.



Proposed expenses for 2019 are \$368,421, a 16.1 percent increase above 2018 budgeted customer service and meter reading expenses.

			2017		2018		2018		2019		
CUSTOMER SERVICE AND	METER READING	A	CTUAL	AD	OPTED	PR	OJECTED	PR	OPOSED	С	HANGE
01-40-460-500105	Labor	\$	133,642	\$	162,730	\$	149,997	\$	166,735	\$	4,005
01-40-460-500110	Overtime		8,557		14,102		3,052		14,351		249
01-40-460-500111	Double Time		557		1,579		821		2,057		478
01-40-460-500113	Standby/On-Call		-		3,900		1,833		7,800		3,900
01-40-460-500115	Social Security		10,042		11,267		10,156		14,451		3,184
01-40-460-500120	Medicare		2,349		2,639		2,380		3,383		744
01-40-460-500125	Health Insurance		66,481		65,160		61,697		71,172		6,012
01-40-460-500140	Life Insurance		629		1,068		722		1,152		84
01-40-460-500143	EAP Program		-		-		58		195		195
01-40-460-500145	Workers' Compensation		8,226		11,484		8,141		12,318		834
01-40-460-500155	Retirement/CalPERS		31,362		39,276		33,081		42,238		2,962
01-40-460-500165	Uniforms & Employee Benefits		214		200		228		200		-
01-40-460-500170	Education Expenses		-		200		-		-		(200)
01-40-460-500175	Training/Education/Mtgs/Travel		14		200		-		400		200
01-40-460-500180	Accrued Sick Leave Expense		8,507		147		5,630		7,776		7,629
01-40-460-500185	Accrued Vacation Expenses		9,916				8,082		14,431		14,431
01-40-460-500187	Accrual Leave Payments		-		3,221		-		19,562		16,341
01-40-460-500195	CIP Related Labor		(20,938)		_ ·		(9,267)		(10,000)		(10,000)
01-40-460-550024	Employment Testing		-		200		- 1		200		-
		\$	259,558	\$	317,373	\$	276,612	\$	368,421	\$	51,048



## **MAINTENANCE AND GENERAL PLANT**

Maintenance and General Plant	Full Time Positions	Part-Time Positions
Transmission and Distribution Supervisor	0*	0
Water Utility Person III	0*	0
Water Utility Person II	0*	0
Water Utility Person I	0*	0
Total Positions		0
*Budget amount represents portion of full time-position expen	ses from Transmission	n and Distribution

<sup>\*</sup>Budget amount represents portion of full time-position expenses from Transmission and Distribution employees who perform duties within this division

## Division Description

This category includes utilities, auto/equipment fuel, maintenance and repairs for all residences and offices. It also includes all landscape maintenance related labor as well as general maintenance in the canyon areas, recharge basin system and the Noble Creek Recharge facility.



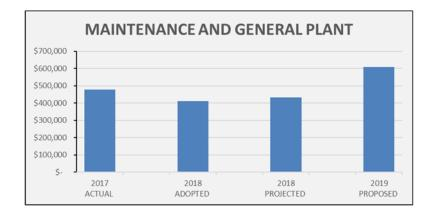
Well 1 is seen here being flushed for the first time in 1935. Well 1 is located at the intersection of 12<sup>th</sup> and Palm but predates the surrounding structures



This is Well 1 today updated with a more efficient and modern pump.

Proposed expenses for 2019 are \$608,194 a 47.7 percent increase above 2018 budgeted maintenance and general plant expenses.

MAINTENANCE AND GENE	RAI PLANT		017 TUAL	ΔΙ	2018 DOPTED		018 JECTED		2019 OPOSED		CHANGE
01-40-470-500105	Labor	\$	32,076	\$	-	\$	31,938	\$	34,443	\$	34,443
01-40-470-500110	Overtime	Ψ	-	Ψ	_	Ψ	-	Ψ	2,475	Ψ	2,475
01-40-470-500111	Double Time		_		_		_		214		214
01-40-470-500113	Standby/On-Call		_		_		_		88		88
01-40-470-500115	Social Security		1,989		_		1,982		2,313		2,313
01-40-470-500110	Medicare		465		_		464		543		543
01-40-470-500125	Health Insurance		15,274		_		9,699		14,724		14,724
01-40-470-500120	Life Insurance		162		_		134		240		240
01-40-470-500143	EAP Program		-				16		41		41
01-40-470-500145	Workers' Compensation		1.626		_		1,300		2.439		2.439
01-40-470-500155	Retirement/CalPERS		6,080		_		5,747		7,806		7,806
01-40-470-501111	Electricity - 560 Magnolia		18,605		23,000		22,144		27,200		4,200
01-40-470-501111	Electricity - 12303 Oak Glen		2,593		2,159		2,936		2,500		341
01-40-470-501121	Electricity - 12303 Oak Glen		1,317		1,848	7	1,519		1,848		341
01-40-470-501131	Electricity - 13697 Oak Glen		2,492		2,818		2,433		2,818		-
01-40-470-501151	Elec - 9781 Avenida Miravilla		1,793		1,834		1,854		1,834		-
01-40-470-501151	Electricity - 815 E. 12th		4,576		6,000		1,654 4,878		6,000		-
			4,576		A 7 1		4,070		114		-
01-40-470-501321 01-40-470-501331	Propane - 12303 Oak Glen				114 683		1,288		683		-
	Propane - 13695 Oak Glen		1,121								-
01-40-470-501341	Propane - 13697 Oak Glen		1,397		618		1,332		618		-
01-40-470-501351	Propane-9781 Avenida Miravilla		1,402		903		1,464		903		-
01-40-470-501411	Sanitation - 560 Magnolia		1,761		2,400		2,441		2,900		500
01-40-470-501461	Sanitation - 815 E. 12th		3,215		4,050		3,753		4,050		-
01-40-470-501471	Sanitation - 11083 Cherry Ave		3,023		3,200		3,089		3,200		-
01-40-470-501511	Phones - 560 Magnolia		16,447		-		-		-		-
01-40-470-501561	Phones - 815 E. 12th		4,546				-		-		-
01-40-470-501600	Property Maintenance & Repairs				-		-		-		-
01-40-470-501611	Maint & Repair- 560 Magnolia		17,148		16,000		26,356		20,000		4,000
01-40-470-501621	Maint & Repair- 12303 Oak Glen		443		1,200		319		1,200		-
01-40-470-501631	Maint & Repair- 13695 Oak Glen		265		1,000		-		1,000		-
01-40-470-501641	Maint & Repair- 13697 Oak Glen		1,132		500		-		500		-
01-40-470-501651	Maint & Rpr-9781 Ave Miravilla		100		1,500		552		1,500		-
01-40-470-501661	Maint & Repair- 815 E. 12th		4,397		5,000		9,990		5,000		-
01-40-470-501691	Maint & Rpr- Buildgs (General)		3,267		5,000		8,033		5,000		. <del>.</del>
01-40-470-510001	Auto/Fuel		61,684		75,000		78,803		78,000		3,000
01-40-470-510002	CIP Related Fuel				. <del>.</del>		<del>-</del>				
01-40-470-520011	Maint & Rpr-Safety Equipment		7,902		3,000		2,114		17,000		14,000
01-40-470-520031	Maint & Rpr-General Equipment		52,497		46,000		45,030		46,000		-
01-40-470-520041	Maint & Rpr-Fleet		50,274		50,000		44,706		50,000		-
01-40-470-520091	Maint & Rpr-Communicatn Equip		2,676		5,500		-		5,500		-
01-40-470-540030	Landscape Maintenance		2,913		45,000		6,906		61,560		16,560
01-40-470-540072	Rechrg Facs, Cnyns&Ponds Maint		119,661		75,000		47,953		108,440		33,440
01-50-510-510031	Small Tools, Parts & Maint		3,115		500		-		500		-
01-50-510-540066	Property Damages & Theft		15,927		15,000		42,460		15,000		-
01-50-510-550040	General Supplies		10,840		11,000		17,375		11,000		-
01-50-510-550060	Publc Education/Community Outreach		1,320		5,000		1,120		60,000		55,000
01-50-510-550072	Misc Operating Expenses				1,000		-		1,000		
		\$	477,521	\$	411,827	\$	432,128	\$	608,194	\$	196,367



# **Budget Detail**



The Upper Edgar Reservoir, seen here under construction, was built in 2000.

Revenues: 2018 Adopted Budget versus 2018 Projected Actuals versus 2019 Proposed Budget

•	2017 ACTUAL	2018 ADOPTED	2018 PROJECTED	2019 PROPOSED	CHANGE
OPERATING REVENUE					
<b>Water Sales</b> 01-50-510-410100 Sales	\$ 4,917,722	4,750,617	5,100,271	5,151,000	400,383
01-50-510-410151 Agricultural Irrigation Sales	22,019	20,000	22,560	20,000	-
01-50-510-410171 Construction Sales	121,017	150,000	140,152	135,000	(15,000)
01-50-510-413011 Fixed Meter Charges	2,972,780	3,158,771	3,100,372	3,131,000	(27,771)
	8,033,538	8,079,388	8,363,355	8,437,000	357,612
Development and Installation Charges	500.004	040.074	000 474	405.000	(404.074)
01-50-510-413021 Meter Fees 01-50-510-419011 Development Income	598,031 220,399	619,974 100,626	622,471 60,157	425,000 60,000	(194,974) (40,626)
01-30-310-419011 Development income	818,430	720,600	682,628	485.000	(235,600)
Water Importation Surcharge	0.0,.00	. 20,000	002,020	100,000	(200,000)
01-50-510-415001 SGPWA Importation Charges	2,288,455	2,160,000	2,375,405	2,853,000	693,000
Water Pumping Energy Surcharge	4 044 004	4 500 440	4 700 057	4 747 000	450 557
01-50-510-415011 SCE Power Charges	1,641,681	1,566,443	1,700,357	1,717,000	150,557
Other Charges for Service					
01-50-510-413001 Backflow Admin Charges	41,971	41,501	44,884	44,000	2,499
01-50-510-417001 2nd Notice Penalties	91,437	93,072	92,902	92,000	(1,072)
01-50-510-417011 3rd Notice Charges	31,060	32,000	32,636	32,000	-
01-50-510-417021 Account Reinstatement Fees	60,750	35,490	48,974	44,000	8,510
01-50-510-417030 WaterRestrictn Noncomp10-50%	204			-	-
01-50-510-417031 Lien Processing Fees	7,600	5,000	5,979	5,000	-
01-50-510-417041 Credit Check Processing Fees	11,190	12,000	11,340	11,000	(1,000)
01-50-510-417051 Returned Check Fees	2,730	3,000	3,034	3,000	- 0.404
01-50-510-417061 Custmr Damages/Upgrade Charges	23,253	18,819	56,635	22,000	3,181
01-50-510-417071 After Hours Call Out Charges 01-50-510-417081 Bench Test Fees	1,750 120	1,931	1,599	1,500	(431)
01-50-510-417091 Credit Card Processing Fees	40,800	44,381	41,582	41,000	(3,381)
01-50-510-419001 Rebates	,	- 1,00	50,073	50,000	(0,00.)
01-50-510-419021 Recharge Income	82,539	61,140	30,637	15,000	(46,140)
01-50-510-419061 Miscellaneous Income	89,591	200	6,028	1,000	800
	484,995	348,534	426,303	361,500	12,966
Total Operating Revenues	13,267,099	12,874,965	13,548,048	13,853,500	978,535
Total Operating Nevertuces	10,207,033	12,074,000	10,040,040	10,000,000	370,000
NON-OPERATING REVENUE					
Rental Income		,			
01-50-510-471001 Rent - 12303 Oak Glen	2,400	2,400	2,400	2,400	-
01-50-510-471011 Rent - 13695 Oak Glen	2,400	2,400	2,400	2,400	-
01-50-510-471021 Rent - 13697 Oak Glen	2,400	2,400	2,400	2,400	-
01-50-510-471031 Rent - 9781 Avenida Miravilla	2,400	2,400	2,400	2,400	-
01-50-510-471101 Util - 12303 Oak Glen 01-50-510-471111 Util - 13695 Oak Glen	2,593 2,438	2,273 2,531	2,200 2,500	2,614 2,500	341 (31)
01-50-510-471111	3,889	3,436	3,400	3,400	(36)
01-50-510-471131 Util - 9781 Avenida Miravilla	3,195	2,737	2,700	2,700	(37)
	21,715	20,577	20,400	20,814	237
Facilities Charges					
01-50-510-481001 Fac Fees-Wells	1,997,733	956,333	818,541	383,000	(573,333)
01-50-510-481006 Fac Fees-Water Rights (SWP)	1,287,645	605,118	550,597	242,000	(363,118)
01-50-510-481012 Fac Fees-Water Treatment Plant	950,368	454,950	389,399	182,000	(272,950)
01-50-510-481018 Fac Fees-Local Water Resources	509,802	239,577	217,991	96,000	(143,577)
01-50-510-481024 Fac Fees-Recycld Wtr Facilities 01-50-510-481030 Fac Fees-Transmission (16")	1,585,963	692,551 774,550	649,477	277,000	(415,551)
01-50-510-461030 Fac Fees-Transmission (16)	1,617,999 2,072,029	991,899	662,950 848,982	310,000 397,000	(464,550) (594,899)
01-50-510-461060 Fac Fees-Booster	143,432	68,662	58,769	27,000	(41,662)
01-50-510-481048 Fac Fees-Pressure Reducing Stns	73,264	35,072	30,019	14,000	(21,072)
01-50-510-481054 Fac Fees-Misc Projects	77,473	30,626	26,214	12,000	(18,626)
01-50-510-481060 Fac Fees-Financing Costs	318,922	150,662	130,663	60,000	(90,662)
01-50-510-485001 Front Footage Fees	16,541	16,541	47,709	-	(16,541)
01-50-510-488001 Contributed Capital	40.054.474		4 404 044		(0.040.544)
Interest Earned	10,651,171	5,016,541	4,431,311	2,000,000	(3,016,541)
01-50-510-490001 Interest Income - Bonita Vista	2,101	1,995	1,900	1,900	(95)
01-50-510-490011 Interest Income-Fairway Canyon	61,923	57,363	52,000	52,000	(5,363)
01-50-510-490021 Interest Income - General	308,670	190,000	800,000	600,000	410,000
01-50-510-490031 Unrlzd Gain/Loss on Investment					
	372,694	249,358	853,900	653,900	404,542
Grant Revenue					
01-50-510-419051 Grant Revenue	- 44.045.500				(0.044.700)
Total Non-Operating Revenues	11,045,580	5,286,476	5,305,611	2,674,714	(2,611,762)
Total Revenues	\$ 24,312,679	\$ 18,161,441	\$ 18,853,659	\$ 16,528,214	\$ (1,633,227)
i otal ito rollaco	¥ =1,012,010	ψ .3,101, <del>11</del> 1	÷ .0,000,000	Ψ . 3,020,217	Ψ ( .,000,221)

Expenses: 2018 Adopted Budget versus 2018 Projected Actuals versus 2019 Proposed Budget

EXPENSES		2017 ACTUAL	2018 ADOPTED	2018 PROJECTED	2019 PROPOSED	CHANGE
BOARD OF DIREC		04.400	00.000	00.000	04.400	05.400
01-10-110-500101	Board of Directors Fees	24,400	36,000	26,800	61,400	25,400
01-10-110-500115 01-10-110-500120	Social Security Medicare	1,500 354	2,235 525	1,662 389	3,807 891	1,572 366
01-10-110-500120	Workers' Compensation	239	520	229	890	370
01-10-110-500145	Training/Education/Mtgs/Travel	140	10,000	-	10,000	-
01-10-110-550017	Election Expenses	54,827	20,000	180	90,000	70,000
01-10-110-550042	Supplies-Other	378	400	1,579	1,000	600
01-10-110-550051	Advertising/Legal Notices	-	-	-	-	-
		81,838	69,680	30,838	167,988	98,308
ENGINEERING						
01-20-210-500105	Labor	224,190	391,181	254,807	523,699	132,518
01-20-210-500115	Social Security	15,041	24,489	16,151	37,186	12,697
01-20-210-500120	Medicare	3,518	5,730	3,777	8,702	2,972
01-20-210-500125	Health Insurance	21,086	43,440	19,346	94,896	51,456
01-20-210-500140	Life Insurance	477	1,524	576	2,640	1,116
01-20-210-500143	EAP Program	-	-	33	260	260
01-20-210-500145	Workers' Compensation	2,873	5,842	2,919	7,821	1,979
01-20-210-500150	Unemployment Insurance	-	13,303	-	17,810	4,507
01-20-210-500155	Retirement/CalPERS	29,949	57,099	30,962	77,054	19,955
01-20-210-500165	Uniforms & Employee Benefits	-	50	-	350	300
01-20-210-500170	Education Expenses	-	5,000	-	-	(5,000)
01-20-210-500175	Training/Education/Mtgs/Travel	35	1,000	53	6,000	5,000
01-20-210-500180	Accrued Sick Leave Expenses	(13,338)	16,230	4,270	26,765	10,535
01-20-210-500185 01-20-210-500187	Accrued Vacation Expenses Accrual Leave Payments	(16,125)	13,127	2,521 384	20,238	7,111
01-20-210-500187	CIP Related Labor	(175,160)	2,657 (169,314)	(136,199)	21,741 (169,314)	19,084
01-20-210-550051	Advertising/Legal Notices	(173,100)	(103,514)	800	800	800
01-20-210-550068	Software Maintenance	12,500		-	-	-
0120210 000000	Contraro Maintonario	105,046	411,357	200,399	676,648	265,291
PROFESSIONAL	0.FD/4.0F0					
PROFESSIONAL : 01-20-210-540012	Dev Reimbursable Engineering	32,095		_	_	_
01-20-210-540012	Grant & Loan Procurement	32,033		_		_
01-20-210-540048	Permits, Fees & Licensing		2,000	1,608	2,000	_
01-20-210-580031	Outside Engineering	14,048	60,000	-	60,000	_
01-20-210-580032	CIP Related Outside Engineering		(40,000)	_	(40,000)	_
01-30-310-580001	Accounting & Audit	28,294	35,000	26,485	35,000	-
01-30-310-580011	General Legal	75,697	150,000	47,224	150,000	-
01-30-310-580036	Other Professional Services	19,890	5,000	15,905	25,000	20,000
01-50-510-550096	Beaumont Basin Watermaster	42,726	42,000	32,658	42,000	-
		212,750	254,000	123,880	274,000	20,000
FINANCE AND AD	MINISTRATIVE SERVICES					
01-30-310-500105	Labor	1,021,099	963,090	812,220	1,088,933	125,843
01-30-310-500110	Overtime	36	-	5,877	5,604	5,604
01-30-310-500115	Social Security	56,735	62,324	48,165	87,863	25,539
01-30-310-500120	Medicare	17,477	14,583	25,871	20,558	5,975
01-30-310-500125	Health Insurance	178,351	246,160	167,534	260,964	14,804
01-30-310-500130	CalPERS Health Admin Costs	1,686	2,000	1,846	2,000	-
01-30-310-500140	Life Insurance	3,612	6,072	3,334	6,564	492
01-30-310-500143	EAP Program	0.740	-	179	777	777
01-30-310-500145	Workers' Compensation	9,716	14,012	8,845	15,866	1,854
01-30-310-500150 01-30-310-500155	Unemployment Insurance Retirement/CalPERS	1,343 127 248	32,751 156 625	- 131,741	37,032 178 906	4,281 22,281
01-30-310-500161	Estim Current Yr OPEB Expense	127,248 103,103	156,625 100,000	131,741	178,906 100,000	22,281
01-30-310-500165	Uniforms & Employee Benefits	472	750	- 571	750	-
01-30-310-500170	Education Expenses	448	2,000	1,054	-	(2,000)
01-30-310-500175	Training/Education/Mtgs/Travel	10,903	15,000	10,725	17,000	2,000
01-30-310-500180	Accrued Sick Leave Expenses	30,865	27,897	17,945	62,055	34,158
01-30-310-500185	Accrued Vacation Expenses	106,656	103,444	29,451	91,967	(11,477)
01-30-310-500187	Accrual Leave Payments	-	40,781	34,814	159,803	119,022
01-30-310-500195	CIP Related Labor	(12,325)	-	-	-	-
01-30-310-550001	Bank/Financial Service Fees	48,055	42,000	14,607	20,000	(22,000)
01-30-310-550006	Cashiering Shortages/Overages	16	50	55	50	-
01-30-310-550008	Transaction/Return Fees	-	3,000	1,277	3,000	-
01-30-310-550010	Transaction/Credit Card Fees	-	44,381	41,907	44,000	(381)
01-30-310-550014	Credit Check Fees	-	12,000	5,742	10,000	(2,000)
01-30-310-550018	Employee Medical/First Aid	10	200	-	100	(100)
01-30-310-550024	Employment Testing	210	200	127	200	-
01-30-310-550030	Membership Dues	41,964	42,000	36,129	42,000	-
01-30-310-550036	Notary & Lien Fees	1,868	2,000	1,345	2,000	-
01-30-310-550042	Office Supplies	15,366	10,500	11,702	10,500	(00,000)
01-30-310-550046	Office Equipment	36,759 49,327	40,000 50,000	20,497 51,552	17,000 5,000	(23,000)
01-30-310-550048	Postage	49,327	50,000	51,552	5,000	(45,000)

Expenses: 2018 Adopted Budget versus 2018 Projected Actuals versus 2019 Proposed Budget

		·		•	J	
		2017 ACTUAL	2018 ADOPTED	2018 PROJECTED	2019 PROPOSED	CHANGE
	MINISTRATIVE SERVICES (continued)			07.000	00.000	00.000
01-30-310-550050 01-30-310-550051	Utility Billing Service	- 4,298	4,000	67,000 5.412	68,000	68,000
01-30-310-550051	Advertising/Legal Notices Property, Auto& Gen Liab Insur	73,674	80,000	5,412 72,172	4,000 80,000	-
01-30-310-550066	Subscriptions	6,657	3,000	72,172	2,000	(1,000)
01-30-310-550072	Misc Operating Expenses	-	1,000	4,446	1,000	(1,000)
01-30-310-550078	Bad Debt Expense	12	5,000	-	3,000	(2,000)
	•	1,935,641	2,126,820	1,634,142	2,448,492	321,672
DEPRECIATION 01-30-310-550084	Depreciation	2,591,208	2,554,781	2,535,846	2,554,000	(791)
01-30-310-330004	Depreciation	2,591,208	2,554,781	2,535,846	2,554,000	(781)
		_,,	_,,,	_,,	_,,	()
INFORMATION TE	CHNOLOGY					
01-30-315-500105	Labor	-	118,311	109,968	151,008	32,697
01-30-315-500115	Social Security	-	7,802	6,927	13,627	5,825
01-30-315-500120	Medicare	-	1,825	1,620	3,187	1,362
01-30-315-500125	Health Insurance	-	21,720	21,714	23,724	2,004
01-30-315-500140 01-30-315-500143	Life Insurance EAP Program	-	780	503 16	972 65	192 65
01-30-315-500145	Workers' Compensation	-	1,709	1,101	2,181	472
01-30-315-500145	Unemployment Insurance	_	4,023	1, 101	5,135	1,112
01-30-315-500155	Retirement/CalPERS	_	11,648	10,694	13,989	2,341
01-30-315-500175	Training/Education/Mtgs/Travel	_	4,000	498	4,000	2,0-11
01-30-315-500180	Accrued Sick Leave Expenses	_	6,883	.00	8,785	1,902
01-30-315-500185	Accrued Vacation Expenses	_	14,648	2,275	15,972	1,324
01-30-315-500187	Accrual Leave Payments	-	7,458	- 1	43,303	35,845
01-30-315-500195	CIP Related Labor	-	(31,855)	- `	(31,855)	-
01-30-315-501511	Phones - 560 Magnolia	-	25,200	19,259	28,000	2,800
01-30-315-501561	Phones - 815 E. 12th	-	2,800	3,816	3,800	1,000
01-30-315-550030	Membership Dues	-	2,000	289	2,000	-
01-30-315-550044	Printing/Toner & Maint		15,000	13,094	17,000	2,000
01-30-315-550051	Advertising/Legal Notices	-	-	- 44 700	-	-
01-30-315-580016	Computer Hardware		20,000	11,790	20,000	-
01-30-315-580021 01-30-315-580026	IT/Software Support License/Maintenance/Support		5,000 90,000	2,687 75,214	5,000 120,000	30,000
01-30-313-300020	License/Maintenance/Support	- 1	328,952	281,466	449,893	120,941
			020,002	201,100	1.0,000	120,011
HUMAN RESOUR	CES AND RISK MANAGEMENT					
01-30-320-500105	Labor		-	64,626	64,626	64,626
01-30-320-500110	Overtime		-	-	-	-
01-30-320-500115	Social Security	-	-	4,914	4,914	4,914
01-30-320-500120	Medicare	-	-	1,150	1,150	1,150
01-30-320-500125	Health Insurance	-	-	23,724	23,724	23,724
01-30-320-500140	Life Insurance	-	-	432	432	432
01-30-320-500143 01-30-320-500145	EAP Program Workers' Compensation	-	-	65 4 561	65	65
01-30-320-500145	Unemployment Insurance	_	_	4,561 2,198	4,561 2,198	4,561 2,198
01-30-320-500155	Retirement/CalPERS	_	_	10,618	10,618	10,618
01-30-320-500177	General Safety Training & Supplies	_	_	10,200	10,200	10,200
01-30-320-500180	Accrued Sick Leave Expenses	_	-	7,014	7,014	7,014
01-30-320-500185	Accrued Vacation Expenses	-	-	7,230	7,230	7,230
01-30-320-500187	Accrual Leave Payments	-	-	-	-	-
01-30-320-550051	Advertising/Legal Notices	-				
		-	-	136,732	136,732	136,732
SOURCE OF SUP	DI V					
01-40-410-500105	Labor	192,622	328,948	195,436	339,562	10,614
01-40-410-500110	Overtime	13,766	18,393	4,178	18,568	175
01-40-410-500111	Double Time	180	930	745	1,631	701
01-40-410-500113	Standby/On-Call	-	4,550	8,333	9,275	4,725
01-40-410-500115	Social Security	14,436	21,988	13,572	26,983	4,995
01-40-410-500120	Medicare	3,376	5,148	3,181	6,316	1,168
01-40-410-500125	Health Insurance	63,023	108,600	63,803	118,620	10,020
01-40-410-500140	Life Insurance	878	2,160	989	2,316	156
01-40-410-500143	EAP Program	-	-	69	325	325
01-40-410-500145	Workers' Compensation	11,813	23,214	10,814	24,619	1,405
01-40-410-500150	Unemployment Insurance	-	48,080	2,325	51,129	3,049
01-40-410-500155	Retirement/CalPERS	48,143	75,285	46,677	77,416	2,131
01-40-410-500165	Uniforms & Employee Benefits	1,410	2,200	905	2,600	400
01-40-410-500170	Education Expenses	61 1 100	1,000	3,093	4 000	(1,000)
01-40-410-500175	Training/Education/Mtgs/Travel Accrued Sick Leave Expense	1,190 8,417	4,000 9.519	1,100 7 578	4,000 16 792	- 7,273
01-40-410-500180 01-40-410-500185	Accrued Sick Leave Expense Accrued Vacation Expenses	19,126	9,519 6,355	7,578 9,615	16,792 21,897	7,273 15,542
01-40-410-500187	Accrual Leave Payments	19,120	6,235	-	26,091	19,856
01-40-410-500195	CIP Related Labor	-	(25,000)	(119)	(25,000)	-
			, ,/	` -/	,	

Expenses: 2018 Adopted Budget versus 2018 Projected Actuals versus 2019 Proposed Budget

SOURCE OF SUPPLY (continued)			2017 ACTUAL	2018 ADOPTED	2018 PROJECTED	2019 PROPOSED	CHANGE
0-104-105-00510   Crount Water Purchases   1-05-005		` ,					
0.1404-9.0-1101   Electricity - Wells			4,308,030	2,813,692	3,699,601	2,853,000	39,308
0-140-150-1201   Clas - Wels   180   225   17.9   225   17.0   10.0000   10.00000   10.0000   10.0000   10.0000   10.0000   10.0000   10.0000   10.0000   10.0000   10.0000   10.0000   10.0000   10.0000   10.0000   10.0000   10.0000   10.0000   10.0000   10.0000   10.00000   10.00000   10.00000   10.00000   10.00000   10.00000   10.00000   10.00000   10.00000   10.00000   10.00000   10.000000   10.0000000   10.0000000000			- 1 575 484	- 1 566 443	- 1 895 7 <i>1</i> 1	- 1 717 000	- 150 557
0.140419-0.0021		,					-
0.1404 (19-50031)   Small Tools, Parts & Manet   2,807   3,200   1,650   3,200   -1.0404 (19-520031)   Maris & Ryn-General Equipment   527   -2.00   -1.0000   -0.00000   -0.00000   -0.0000   -0.00000   -0.00000   -0.00000   -0.0000000   -0.000							10,000
01-04-016-200021 Maint & Rp-Telemetry Equip 01-04-016-200081 Maint & Rp-Telement Equipment 01-04-016-200081 Maint & Rp-Telement Equipment 01-04-016-200081 Maint & Rp-Pumping Equipment 01-04-016-200081 Parills, Fees & Liourning 01-04-016-200081 State Mandates & Turtis 01-04-04-05-200081 State State Mandates & Turtis 01-04-04-05-200081 State Mandates & Turtis 01-04-04-05-200181 State Mandates & Turtis 01-04-04-05-200181 Labor 01-04-04-05-200181 Dustre Turtis 01-04-04-05-200181 Dustre Turtis 01-04-04-05-200181 Dustre Turtis 01-04-04-05-200181 Dustre Turtis 01-04-04-05-200181 State Sta		<u> </u>	,	,			30,000
01-04-01-020031   Marin & Rys-Ceneral Equipment   40,297   125,000   100,572   125,000   -							-
14-04-10-320081   Marin & Rips-Pumping Equipment   40,287   125,000   10-572   125,000   -1-10-10-10-10-10-10-10-10-10-10-10-10-1				10,000		10,000	-
01-04-04-0540048   Permits, Fees & Licensing   01-04-04-0550024   Employment Testing				125 000		125 000	-
01-04-04-050006   Employment Testing   - 200							-
1-10-410-550008			69,988	70,000	96,293	70,000	-
TRANSMISSION AND DISTRIBUTION	01-40-410-550024	Employment Testing	-	200	-	200	-
TRANSMISSION AND DISTRIBUTION	01-40-410-550066	Subscriptions					
01-04-04-0501010   Loebro			6,488,980	5,400,765	6,294,971	5,712,765	312,000
01-01-04-0500110   Outritime   13.45   38.625   34.567   40.243   3.419	TRANSMISSION	AND DISTRIBUTION					
1-104-04-0500111   Double Time	01-40-440-500105	Labor	419,114	922,072	553,064	901,594	(20,478)
1404-04500113   Standby/On-Call   - 7.800   12.387   15.800   7.800   140-044500115   Social Security   32.395   61.467   40.580   71.623   10.156   140-044500120   Medicare   7.881   14.387   34.75   16.783   2.376   140-044500120   Health Insurance   157.384   304.800   176.7772   30.348   5.286   140-044500140   Life Insurance   2.057   6.060   2.724   5.048   (12)   140-044500140   Life Insurance   2.057   6.060   2.724   5.048   (12)   140-044500145   EAPProgram   1.70   84.77   84.77   140-044500165   Earlement/CalPERS   8.99.90   170.684   119.704   119.704   119.705   119.7							
01-04-04-050015  Social Security   32,395   61,467   40,580   71,623   10,156			1,844				
10-140-440-500120   Medicare   7,881   14,387   9,475   16,763   2,376     1140-444-500140   Life Insurance   157,384   304,080   176,772   309,348   5,268     11-04-044-500140   Life Insurance   2,057   6,060   2,724   6,048   (12)     1140-440-500150   EAPP Program     170   847   847     1140-440-500155   ReliferentifyCallPERS   8,996   170,084   119,704   117,4025   4,241     1140-440-500165   Uniforms & Employee Benefits   3,887   4,500   5,755   5,500   1,000     1140-440-500170   Education Expenses   282   1,000     (1,000     1140-440-500170   Education Expenses   39,478   9,260   1,239   3,000   2,500     1140-440-500170   Accrued Skic Lawe Expense   39,478   9,260   1,593   46,222   36,602     1140-440-500180   Accrued Skic Lawe Expense   59,285   20,816   34,741   64,919   44,103     1140-440-500181   Accrued Skic Lawe Expense   59,285   20,816   34,741   64,919   44,103     1140-440-500181   Accrued Skic Lawe Expense   59,285   20,816   34,741   64,919   44,103     1140-440-500181   Accrued Skic Lawe Expense   59,285   20,816   34,741   64,919   44,103     1140-440-500181   Accrued Skic Lawe Expense   59,285   28,458   30,432   75,670   47,670     1140-440-500181   Accrued Skich Program   46,321   55,000   69,331   69,000   (2,700     1140-440-500181   Maint & Rpr-Pipelinesk Hydranis   46,321   55,000   78,999   55,000   -     1140-440-500018   Maint & Rpr-Pipelinesk Hydranis   46,321   55,000   78,999   55,000   -     1140-440-500018   Maint & Rpr-Pipelinesk Hydranis   46,321   55,000   2,649   7,500   5,000   -     1140-440-500018   Maint & Rpr-Pipelinesk Hydranis   46,321   5,000   4,714   3,500   -     1140-440-500018   Maint & Rpr-Pipelinesk Hydranis   46,321   5,000   4,714   3,500   -     1140-440-500018   Maint & Rpr-Pipelinesk Hydranis   46,321   5,000   4,714   3,500   -     1140-440-500018   Maint & Rpr-Pipelinesk Hydranis   46,321   5,000   5,000   5,000   5,000   5,000   5,000   5,000   5,000   5,000   5,000   5,000   5,000   5,000   5,000   5,000   5,000   5,000   5,000   5		•	- 20.205				
01-04-04-050015    Health Insurance   157,384   304,080   176,772   309,348   5,288   104-04-045-00145   Life Insurance   2,057   6,060   2,778   6,048   (12)   01-04-04-050015    Continue   Conti		•					
10-14-04-05-00140							
01-04-04-0500145							
01-01-04-05-00156   Carliement/CaiPERS   89.960   170,684   119,704   174,925   4,241		EAP Program	•	-			
01-04-04-0500165   Uniforms & Employee Benefits   3,887   4,590   5,755   5,500   1,000   10-04-044-0500175   Education Expenses   282   1,000     -   (1,000)   10-04-04-0500175   Education Expenses   39,478   9,260   15,983   46,222   36,982   01-04-045-0500178   Accrued Sick Leave Expenses   50,285   20,816   34,741   64,919   44,103   01-04-045-0500178   Accrued Vacation Expenses   50,285   20,816   34,741   64,919   44,103   01-04-045-0500179   CIP Related Labor     -   (57,300)   (50,431)   (60,000)   (2,700)   01-04-045-0500179   CIP Related Labor     -   (75,300)   (50,431)   (60,000)   (2,700)   01-04-045-0500179   CIP Related Labor     -   (75,300)   (50,431)   (50,000)   (2,700)   01-04-045-050018   Maint & Rpr-Pipeliness Hydrants   46,321   55,000   78,999   55,000   -     (10-04-045-050018   Maint & Rpr-Pipeliness Hydrants   49,321   55,000   78,999   55,000   -     (10-04-045-050018   Maint & Rpr-Pipeliness Hydrants   49,321   55,000   6,546   7,500   -     (10-04-045-050014   Maint & Rpr-Pipeliness Hydrants   34,008   3,000   (215)   3,000   -     (10-04-045-050012   Maint & Rpr-Pipeliness Response Regulatis   97   7,500   6,546   7,500   -     (10-04-045-050012   Maint & Rpr-Pipeliness Response Regulatis   97   7,500   6,546   7,500   -     (10-04-045-050012   Maint & Rpr-Pipeliness Response Regulatis   97   7,500   6,546   7,500   -     (10-04-045-050012   Meters Maintenance & Services   130,961   150,000   150,361   150,000   -     (10-04-045-050012   Meters Maintenance & Services   130,961   150,000   150,361   150,000   -     (10-04-05-050015   Meters Maintenance & Services   1,056,550   1,843,114   1,287,836   1,992,619   149,555       (10-04-05-050015   Meters Maintenance & Services   1,056,550   1,843,114   1,287,836   1,992,619   149,556     (10-04-05-050015   Meters Maintenance & Services   1,056,550   1,843,114   1,287,836   1,992,619   149,556     (10-04-05-050015   Meters Maintenance & Services   1,056,550   1,843,114   1,287,836   1,992,619   1,992,619   1,992,619	01-40-440-500145	Workers' Compensation	19,053	51,310	25,131	50,310	(1,000)
01-01-04-04-0500170   Calcuation Expenses   282   1,000							,
0.14-0.440-500175   Training/Education/Ntgs/Travel   14   500   1.239   3.000   2.500   1.01-0.440-500180   Accrued Vacation Expenses   50.235   20.816   34.741   64.919   44.103   1.01-0.440-500187   Accrued Vacation Expenses   50.235   20.816   34.741   64.919   44.103   1.01-0.440-500187   Accrued Vacation Expenses   50.235   20.816   34.741   64.919   44.103   1.01-0.440-500187   Accrued Vacation Expenses   50.235   20.816   34.741   64.919   44.103   1.01-0.440-500187   Accrued Vacation Expenses   50.235   20.816   34.741   64.919   44.103   1.01-0.440-500187   Accrued Vacation Expenses   50.235   20.816   34.741   64.919   44.103   47.216   61.040-640-500071   Adina K app-Pipelines-Hydratis   46.521   55.500   79.959   55.000   7.00							
01-04-04-0500180   Accrued Sick Leave Expense   39,476   9,260   15,983   46,222   36,962   01-04-04-0500187   Accrual Leave Payments   28,458   30,432   75,670   47,216   01-04-04-0500187   Accrual Leave Payments   28,458   30,432   75,670   47,216   01-04-04-0500187   Accrual Leave Payments   28,458   30,432   75,670   47,216   01-04-04-0500187   Accrual Leave Payments   8,074   6,500   6,933   8,500   2,000   01-04-04-0500193   Small Tools, Parts & Maint   8,074   6,500   6,933   8,500   2,000   01-04-04-05000193   Small Tools, Parts & Maint   8,074   6,500   6,933   8,500   2,000   01-04-04-0500018   Maint & Rpr-Piersure Repulates   97   7,500   6,546   7,500   - 01-04-04-0500018   Maint & Rpr-Piersure Repulates   97   7,500   6,546   7,500   - 01-04-04-0500018   Maint & Rpr-Piersure Repulates   97   7,500   2,649   7,590   5,000   01-04-04-0500018   Maint & Rpr-Piersure Repulates   97   7,500   4,741   3,500   - 01-04-04-0500024   Inventory Adjustments   34,008   3,000   2(15)   3,000   - 01-04-04-0500024   Mainton Maintenance   17,788   30,000   19,781   30,000   - 01-04-0500024   Mainton Maintenance   1,788   30,000   19,781   30,000   - 01-04-0500024   Maintenance   1,788   30,000   1,835   1,992,619   149,505		·					
01-04-04-0500187   Accrued Vacation Expenses   50,235   20,816   34,741   64,919   44,103   01-04-04-0500187   Accrued Vacation Expenses   70,235   32,845   30,432   75,670   47,216   01-04-04-0500187   CIP Related Labor   75,300   (50,431)   (60,000)   (2,700)   01-04-04-050017   Maint & Rip-Pipelines-Hydrants   46,321   55,500   79,959   55,000   - 01-04-04-0500070   Maint & Rip-Pipelines-Hydrants   46,321   55,500   79,959   55,000   - 01-04-04-0500010   Backflow Program   724   2,500   2,649   7,500   5,000   01-04-04-0500010   Backflow Program   724   2,500   2,649   7,500   5,000   01-04-04-05-00010   Backflow Program   724   2,500   2,649   7,500   5,000   01-04-04-05-00010   Backflow Program   724   2,500   4,714   3,500   - 01-04-04-05-00010   Backflow Program   724   2,500   4,714   3,500   - 01-04-04-05-00024   Invertory Adjustments   3,408   3,000   (215)   3,000   - 01-04-04-05-00036   Line Locates   2,142   3,500   4,714   3,500   - 01-04-04-05-00036   Line Locates   17,788   30,000   187,81   30,000   - 01-04-04-05-00010   Employment Testing   100   200   300   400   200   01-04-04-05-00011   Contribute   7,788   7,800   1,843,114   1,287,836   1,992,619   149,505    INSPECTIONS   1,843,114   1,287,836   1,992,619   149,505    INSPECTIONS   1,843,114   1,287,836   1,992,619   149,505    INSPECTIONS   1,843,114   1,887,836   1,992,619   149,505   1,992,619   1							
1-14-04-05-00195   CPR calculated Labor   (57.300)   (50.431)   (60.000)   (27.00)		·					
0.140.440-520031   Small Tools, Parts & Maint   8,074   6,500   6,933   8,500   2,000   1.40.440-520081   Maint & Rpr-Pipelines&Hydrants   46,321   55,000   78,959   55,000   - 1.40.440-520081   Maint & Rpr-Pipessure Regulatrs   97   7,500   6,546   7,500   - 1.40.440-520081   Maint & Rpr-Pressure Regulatrs   97   7,500   6,646   7,500   - 1.40.440-5400024   Inventory Adjustments   3,408   3,000   0.215   3,000   - 1.40.440-540034   Inventory Adjustments   3,408   3,000   4,714   3,500   - 1.40.440-540028   Inventory Adjustments   130,561   150,000   150,361   150,000   - 1.40.440-540028   Reservoirs Maintenance   17,788   30,000   19,781   30,000   - 1.40.440-540028   Reservoirs Maintenance   17,788   30,000   19,781   30,000   - 1.40.440-550024   Reployment Testing   100   200   300   400   200   200   - 1.40.440-550015   Advertising Legal Notices   1,056,550   1,843,114   1,287,836   1,992,619   149,505   1.40.450-50015   Advertising Legal Notices   1,056,550   1,843,114   1,287,836   1,992,619   149,505   1.40.450-500110   Overtime   568   - 17,017   4,985   4,985   1.40.450-500111   Double Time   2   217   2		•					
1-14-04-40-520011   Maint & Rpr-Pipelines&Hydrants   97   7,500   6,546   7,500   - 0	01-40-440-500195	•					
Display	01-40-440-510031	Small Tools, Parts & Maint	8,074	6,500	6,933	8,500	2,000
0.140-440-540001   Backflow Program   7.24   2.500   2.649   7.500   5.000   1.40-440-540024   Inventory Adjustments   3.408   3.000   (215)   3.000   - 1.40-440-540036   Line Locates   2.142   3.500   4.714   3.500   - 1.40-440-540036   Line Locates   2.142   3.500   4.714   3.500   - 1.40-440-540078   Reservoirs Maintenance & Services   130,561   150,000   150,361   150,000   - 1.40-440-550078   Reservoirs Maintenance & Services   1.7788   30,000   1.9781   30,000   - 1.40-440-550024   Employment Testing   100   200   200   300   400   200   1.40-440-550021   Advertising/Legal Notices     -   -   -   -   -							
1-40-440-540024   Inventory Adjustments							
1-140-440-540036   Line Locates   2.142   3.500   4.714   3.500		-					
1-10-10-440-540042					, ,		-
100   200   300   400   200   200   140-440-550051   Advertising/Legal Notices   1,056,550   1,843,114   1,287,836   1,992,619   149,505   149,505   1,40-450-500105   1,40-450-500105   1,40-450-500105   1,40-450-500105   1,40-450-500110   1,40-450-500110   1,40-450-500111   1,40-450-500111   1,40-450-500111   1,40-450-500111   1,40-450-500111   1,40-450-500111   1,40-450-500111   1,40-450-500111   1,40-450-500111   1,40-450-500111   1,40-450-500111   1,40-450-500111   1,40-450-500111   1,40-450-500111   1,40-450-500111   1,40-450-500111   1,40-450-500111   1,40-450-500112   1,40-450-500112   1,40-450-500120   1,40-450-500120   1,40-450-500120   1,40-450-500120   1,40-450-500120   1,40-450-500120   1,40-450-500140   1,40-450-500150   1,40-							-
Name	01-40-440-540078	Reservoirs Maintenance	17,788	30,000	19,781	30,000	-
1,056,550		, ,	100	200	300	400	200
INSPECTIONS	01-40-440-550051	Advertising/Legal Notices	4.050.550	- 4 042 444	4 007 000	4 000 040	- 440.505
01-40-450-500105         Labor         46,620         -         35,420         28,126         28,126           01-40-450-5001110         Overtime         568         -         17,017         4,985         4,985           01-40-450-500113         Double Time         -         -         -         -         217         217           01-40-450-500113         Standby/On-Call         -         -         -         -         88         88           01-40-450-5001125         Social Security         2,930         -         2,996         2,075         2,075           01-40-450-500120         Medicare         685         -         701         486         486           01-40-450-500125         Health Insurance         13,566         -         14,573         8,064         8,064           01-40-450-500140         Life Insurance         143         -         180         192         192           01-40-450-500143         EAP Program         -         -         2,143         1,991         1,991           01-40-450-500145         Workers' Compensation         2,103         -         2,143         1,991         1,991           01-40-450-500155         Retirement/CalPERS         8,829			1,000,000	1,843,114	1,287,830	1,992,619	149,505
01-40-450-500110         Overtime         568         -         17,017         4,985         4,985           01-40-450-500111         Double Time         -         -         -         -         217         217           01-40-450-500113         Standby/On-Call         -         -         -         -         88         88           01-40-450-500115         Social Security         2,930         -         2,996         2,075         2,075           01-40-450-500125         Medicare         685         -         701         486         486           01-40-450-500125         Health Insurance         13,566         -         14,573         8,064         8,064           01-40-450-500140         Life Insurance         143         -         180         192         192           01-40-450-500143         EAP Program         -         -         2	INSPECTIONS						
1-40-450-500111   Double Time			,	-			
140-450-500113   Standby/On-Call   Social Security   2,930		<b>*</b>	568	-	17,017		
1-40-450-500115				-	-		
01-40-450-500120         Medicare         685         -         701         486         486           01-40-450-500125         Health Insurance         13,566         -         14,573         8,064         8,064           01-40-450-500140         Life Insurance         143         -         180         192         192           01-40-450-500143         EAP Program         -         -         -         2         2         22         22           01-40-450-500145         Workers' Compensation         2,103         -         2,143         1,991         1,991           01-40-450-500155         Retirement/CalPERS         8,829         -         7,587         9,199         9,199           01-40-460-500155         Retirement/CalPERS         8,829         -         7,587         9,199         9,199           01-40-460-500115         Labor         133,642         162,730         149,997         166,735         4,005           01-40-460-500110         Overtime         8,557         14,102         3,052         14,351         249           01-40-460-500111         Double Time         557         1,579         821         2,057         478           01-40-460-500115         Social Security		•		-			
01-40-450-500125         Health Insurance         13,566         -         14,573         8,064         8,064           01-40-450-500140         Life Insurance         143         -         180         192         192           01-40-450-500143         EAP Program         -         -         -         2         22         22         22           01-40-450-500145         Workers' Compensation         2,103         -         2,143         1,991         1,991           01-40-450-500155         Retirement/CalPERS         8,829         -         7,587         9,199         9,199           CUSTOMER SERVICE AND METER READING           01-40-460-500105         Labor         133,642         162,730         149,997         166,735         4,005           01-40-460-500110         Overtime         8,557         14,102         3,052         14,351         249           01-40-460-500111         Double Time         557         1,579         821         2,057         478           01-40-460-500113         Standby/On-Call         -         3,900         1,833         7,800         3,900           01-40-460-500115         Social Security         10,042         11,267         10,156         14,451		•		-			
01-40-450-500140 Life Insurance         143				-			
01-40-450-500145         Workers' Compensation         2,103         -         2,143         1,991         1,991           01-40-450-500155         Retirement/CalPERS         8,829         -         7,587         9,199         9,199           CUSTOMER SERVICE AND METER READING           01-40-460-500105         Labor         133,642         162,730         149,997         166,735         4,005           01-40-460-500110         Overtime         8,557         14,102         3,052         14,351         249           01-40-460-500111         Double Time         557         1,579         821         2,057         478           01-40-460-500113         Standby/On-Call         -         3,900         1,833         7,800         3,900           01-40-460-500115         Social Security         10,042         11,267         10,156         14,451         3,184           01-40-460-500120         Medicare         2,349         2,639         2,380         3,383         744           01-40-460-500125         Health Insurance         66,481         65,160         61,697         71,172         6,012           01-40-460-500145         Korkers' Compensation         8,226         11,484         8,141         12,318 <td></td> <td></td> <td></td> <td>-</td> <td></td> <td></td> <td></td>				-			
Name	01-40-450-500143	EAP Program	-	-	2	22	22
CUSTOMER SERVICE AND METER READING           01-40-460-500105 Labor         133,642         162,730         149,997         166,735         4,005           01-40-460-500110 Overtime         8,557         14,102         3,052         14,351         249           01-40-460-500111 Double Time         557         1,579         821         2,057         478           01-40-460-500113 Standby/On-Call         -         3,900         1,833         7,800         3,900           01-40-460-500115 Social Security         10,042         11,267         10,156         14,451         3,184           01-40-460-500120 Medicare         2,349         2,639         2,380         3,383         744           01-40-460-500125 Health Insurance         66,481         65,160         61,697         71,172         6,012           01-40-460-500140 Life Insurance         629         1,068         722         1,152         84           01-40-460-500143 EAP Program         -         -         58         195         195           01-40-460-500145 Workers' Compensation         8,226         11,484         8,141         12,318         834           01-40-460-500155 Retirement/CalPERS         31,362         39,276         33,081         42,238				-	2,143		1,991
CUSTOMER SERVICE AND METER READING           01-40-460-500105 Labor         133,642         162,730         149,997         166,735         4,005           01-40-460-500110 Overtime         8,557         14,102         3,052         14,351         249           01-40-460-500111 Double Time         557         1,579         821         2,057         478           01-40-460-500113 Standby/On-Call         -         3,900         1,833         7,800         3,900           01-40-460-500115 Social Security         10,042         11,267         10,156         14,451         3,184           01-40-460-500120 Medicare         2,349         2,639         2,380         3,383         744           01-40-460-500125 Health Insurance         66,481         65,160         61,697         71,172         6,012           01-40-460-500140 Life Insurance         629         1,068         722         1,152         84           01-40-460-500143 EAP Program         -         -         -         58         195         195           01-40-460-500145 Workers' Compensation         8,226         11,484         8,141         12,318         834           01-40-460-500155 Retirement/CalPERS         31,362         39,276         33,081	01-40-450-500155	Retirement/CalPERS					
01-40-460-500105         Labor         133,642         162,730         149,997         166,735         4,005           01-40-460-500110         Overtime         8,557         14,102         3,052         14,351         249           01-40-460-500111         Double Time         557         1,579         821         2,057         478           01-40-460-500113         Standby/On-Call         -         3,900         1,833         7,800         3,900           01-40-460-500115         Social Security         10,042         11,267         10,156         14,451         3,184           01-40-460-500120         Medicare         2,349         2,639         2,380         3,383         744           01-40-460-500125         Health Insurance         66,481         65,160         61,697         71,172         6,012           01-40-460-500140         Life Insurance         629         1,068         722         1,152         84           01-40-460-500143         Workers' Compensation         8,226         11,484         8,141         12,318         834           01-40-460-500155         Retirement/CalPERS         31,362         39,276         33,081         42,238         2,962           01-40-460-500165         <			75,444	-	80,619	55,445	55,445
01-40-460-500105         Labor         133,642         162,730         149,997         166,735         4,005           01-40-460-500110         Overtime         8,557         14,102         3,052         14,351         249           01-40-460-500111         Double Time         557         1,579         821         2,057         478           01-40-460-500113         Standby/On-Call         -         3,900         1,833         7,800         3,900           01-40-460-500115         Social Security         10,042         11,267         10,156         14,451         3,184           01-40-460-500120         Medicare         2,349         2,639         2,380         3,383         744           01-40-460-500125         Health Insurance         66,481         65,160         61,697         71,172         6,012           01-40-460-500140         Life Insurance         629         1,068         722         1,152         84           01-40-460-500143         EAP Program         -         -         58         195         195           01-40-460-500145         Workers' Compensation         8,226         11,484         8,141         12,318         834           01-40-460-500155         Retirement/CalPERS	CUSTOMER SERV	/ICE AND METER READING					
01-40-460-500111         Double Time         557         1,579         821         2,057         478           01-40-460-500113         Standby/On-Call         -         3,900         1,833         7,800         3,900           01-40-460-500115         Social Security         10,042         11,267         10,156         14,451         3,184           01-40-460-500120         Medicare         2,349         2,639         2,380         3,383         744           01-40-460-500125         Health Insurance         66,481         65,160         61,697         71,172         6,012           01-40-460-500143         EAP Program         -         -         58         195         195           01-40-460-500145         Workers' Compensation         8,226         11,484         8,141         12,318         834           01-40-460-500155         Retirement/CalPERS         31,362         39,276         33,081         42,238         2,962           01-40-460-500165         Uniforms & Employee Benefits         214         200         228         200         -	01-40-460-500105	Labor	133,642	162,730	149,997	166,735	4,005
01-40-460-500113         Standby/On-Call         -         3,900         1,833         7,800         3,900           01-40-460-500115         Social Security         10,042         11,267         10,156         14,451         3,184           01-40-460-500120         Medicare         2,349         2,639         2,380         3,383         744           01-40-460-500125         Health Insurance         66,481         65,160         61,697         71,172         6,012           01-40-460-500140         Life Insurance         629         1,068         722         1,152         84           01-40-460-500143         EAP Program         -         -         58         195         195           01-40-460-500145         Workers' Compensation         8,226         11,484         8,141         12,318         834           01-40-460-500155         Retirement/CalPERS         31,362         39,276         33,081         42,238         2,962           01-40-460-500165         Uniforms & Employee Benefits         214         200         228         200         -							
01-40-460-500115         Social Security         10,042         11,267         10,156         14,451         3,184           01-40-460-500125         Medicare         2,349         2,639         2,380         3,383         744           01-40-460-500125         Health Insurance         66,481         65,160         61,697         71,172         6,012           01-40-460-500144         Life Insurance         629         1,068         722         1,152         84           01-40-460-500143         EAP Program         -         -         -         58         195         195           01-40-460-500145         Workers' Compensation         8,226         11,484         8,141         12,318         834           01-40-460-500155         Retirement/CalPERS         31,362         39,276         33,081         42,238         2,962           01-40-460-500165         Uniforms & Employee Benefits         214         200         228         200         -							
01-40-460-500120         Medicare         2,349         2,639         2,380         3,383         744           01-40-460-500125         Health Insurance         66,481         65,160         61,697         71,172         6,012           01-40-460-500140         Life Insurance         629         1,068         722         1,152         84           01-40-460-500143         EAP Program         -         -         58         195         195           01-40-460-500145         Workers' Compensation         8,226         11,484         8,141         12,318         834           01-40-460-500155         Retirement/CalPERS         31,362         39,276         33,081         42,238         2,962           01-40-460-500165         Uniforms & Employee Benefits         214         200         228         200         -		•					
01-40-460-500125         Health Insurance         66,481         65,160         61,697         71,172         6,012           01-40-460-500140         Life Insurance         629         1,068         722         1,152         84           01-40-460-500143         EAP Program         -         -         58         195         195           01-40-460-500145         Workers' Compensation         8,226         11,484         8,141         12,318         834           01-40-460-500155         Retirement/CalPERS         31,362         39,276         33,081         42,238         2,962           01-40-460-500165         Uniforms & Employee Benefits         214         200         228         200         -		•					
01-40-460-500140         Life Insurance         629         1,068         722         1,152         84           01-40-460-500143         EAP Program         -         -         -         58         195         195           01-40-460-500145         Workers' Compensation         8,226         11,484         8,141         12,318         834           01-40-460-500155         Retirement/CalPERS         31,362         39,276         33,081         42,238         2,962           01-40-460-500165         Uniforms & Employee Benefits         214         200         228         200         -							
01-40-460-500143         EAP Program         -         -         -         58         195         195           01-40-460-500145         Workers' Compensation         8,226         11,484         8,141         12,318         834           01-40-460-500155         Retirement/CalPERS         31,362         39,276         33,081         42,238         2,962           01-40-460-500165         Uniforms & Employee Benefits         214         200         228         200         -							
01-40-460-500145         Workers Compensation         8,226         11,484         8,141         12,318         834           01-40-460-500155         Retirement/CalPERS         31,362         39,276         33,081         42,238         2,962           01-40-460-500165         Uniforms & Employee Benefits         214         200         228         200         -							
01-40-460-500165 Uniforms & Employee Benefits 214 200 228 200 -		•	8,226	11,484			
							2,962
U1-40-400-50U17U Education Expenses - 20U (200)							- (000)
	01-40-400-500170	Education Expenses	-	200	-	-	(200)

Expenses: 2018 Adopted Budget versus 2018 Projected Actuals versus 2019 Proposed Budget

		2017 ACTUAL	2018 ADOPTED	2018 PROJECTED	2019 PROPOSED	CHANGE
MAINTENANCE A	ND GENERAL PLANT					
01-40-460-500175	Training/Education/Mtgs/Travel	14	200	-	400	200
01-40-460-500180	Accrued Sick Leave Expense	8,507	147	5,630	7,776	7,629
01-40-460-500185	Accrued Vacation Expenses	9,916	-	8,082	14,431	14,431
01-40-460-500187	Accrual Leave Payments	-	3,221	- (0.007)	19,562	16,341
01-40-460-500195	CIP Related Labor	(20,938)	-	(9,267)	(10,000)	(10,000)
01-40-460-550024	Employment Testing	259,558	317,373	276,612	200 368,421	51,048
01-40-470-500105	Labor	32,076	-	31,938	34,443	34,443
01-40-470-500110	Overtime	-	-	-	2,475	2,475
01-40-470-500111	Double Time	-	-	-	214	214
01-40-470-500113	Standby/On-Call	-	-	-	88	88
01-40-470-500115	Social Security	1,989	-	1,982	2,313	2,313
01-40-470-500120	Medicare	465	-	464	543	543
01-40-470-500125	Health Insurance	15,274	-	9,699	14,724	14,724
01-40-470-500140	Life Insurance	162	-	134	240	240
01-40-470-500143	EAP Program	4 000	-	16	41	41
01-40-470-500145	Workers' Compensation	1,626	-	1,300	2,439	2,439
01-40-470-500155	Retirement/CalPERS	6,080		5,747	7,806	7,806
01-40-470-501111 01-40-470-501121	Electricity - 560 Magnolia Electricity - 12303 Oak Glen	18,605 2,593	23,000 2,159	22,144 2,936	27,200 2,500	4,200 341
01-40-470-501131	Electricity - 13695 Oak Glen	1,317	1,848	1,519	1,848	
01-40-470-501141	Electricity - 13697 Oak Glen	2,492	2,818	2,433	2,818	_
01-40-470-501151	Elec - 9781 Avenida Miravilla	1,793	1,834	1,854	1,834	_
01-40-470-501161	Electricity - 815 E. 12th	4,576	6,000	4,878	6,000	_
01-40-470-501321	Propane - 12303 Oak Glen	-	114	-	114	_
01-40-470-501331	Propane - 13695 Oak Glen	1,121	683	1,288	683	_
01-40-470-501341	Propane - 13697 Oak Glen	1,397	618	1,332	618	_
01-40-470-501351	Propane-9781 Avenida Miravilla	1,402	903	1,464	903	-
01-40-470-501411	Sanitation - 560 Magnolia	1,761	2,400	2,441	2,900	500
01-40-470-501461	Sanitation - 815 E. 12th	3,215	4,050	3,753	4,050	-
01-40-470-501471	Sanitation - 11083 Cherry Ave	3,023	3,200	3,089	3,200	-
01-40-470-501511	Phones - 560 Magnolia	16,447	-	-	-	-
01-40-470-501561	Phones - 815 E. 12th	4,546	-	-	-	-
01-40-470-501600	Property Maintenance & Repairs		·	-		
01-40-470-501611	Maint & Repair- 560 Magnolia	17,148	16,000	26,356	20,000	4,000
01-40-470-501621	Maint & Repair- 12303 Oak Glen	443	1,200	319	1,200	-
01-40-470-501631	Maint & Repair 13695 Oak Glen	265	1,000	-	1,000	-
01-40-470-501641 01-40-470-501651	Maint & Repair- 13697 Oak Glen Maint & Rpr-9781 Ave Miravilla	1,132 100	500 1,500	- 552	500 1,500	-
01-40-470-501661	Maint & Repair- 815 E. 12th	4,397	5,000	9,990	5,000	-
01-40-470-501691	Maint & Rpr- Buildgs (General)	3,267	5,000	8,033	5,000	_
01-40-470-510001	Auto/Fuel	61,684	75,000	78,803	78,000	3,000
01-40-470-510002	CIP Related Fuel	-	-	-		-
01-40-470-520011	Maint & Rpr-Safety Equipment	7,902	3,000	2,114	17,000	14,000
01-40-470-520031	Maint & Rpr-General Equipment	52,497	46,000	45,030	46,000	-
01-40-470-520041	Maint & Rpr-Fleet	50,274	50,000	44,706	50,000	_
01-40-470-520091	Maint & Rpr-Communicatn Equip	2,676	5,500	-	5,500	-
01-40-470-540030	Landscape Maintenance	2,913	45,000	6,906	61,560	16,560
01-40-470-540072	Rechrg Facs, Cnyns&Ponds Maint	119,661	75,000	47,953	108,440	33,440
01-50-510-510031	Small Tools, Parts & Maint	3,115	500	-	500	-
01-50-510-540066	Property Damages & Theft	15,927	15,000	42,460	15,000	-
01-50-510-550040	General Supplies	10,840	11,000	17,375	11,000	-
01-50-510-550060 01-50-510-550072	Public Education/Community Outreach Misc Operating Expenses	1,320	5,000 1,000	1,120	60,000 1,000	55,000
01-00-010-000072	wise Operating Expenses	477,521	411,827	432,128	608,194	196,367
		\$ 13,284,536	\$ 13,718,670	\$ 13,315,467	\$ 15,445,197	\$ 1,726,527

# **Account Descriptions**



It can readily be seen that water was quite available in Edgar Canyon. By use of a Weir gate, water could be directed into a flume for transport to Beaumont or either routed to a nearby reservoir for storage. Ample water was an important consideration for buying farmland in the area. Shown here are a group of anxious workmen awaiting the first flow of water to their new tank. (Courtesy of Nara Haskell.)

#### **OPERATING REVENUE**

#### **WATER SALES**

- 01-50-510-410100 Sales Commodity charges for commercial, residential and landscape irrigation water usage.
- 01-50-510-410151 Agricultural Irrigation Sales Commodity charges for irrigation water usage.
- **01-50-510-410171 Construction Sales** Commodity charges for water used for new construction and other purposes through portable fire hydrant meters.
- **01-50-510-413011** Fixed Meter Charges Fixed service charges for installed meters.

#### **DEVELOPMENT AND INSTALLATION CHARGES**

- **01-50-510-413021 Meter Fees** Charges for new service installations.
- **01-50-510-419011 Development Income** Revenue earned and charged to deposits that were collected to cover engineering, legal and administrative costs associated with new development.

#### WATER IMPORTATION SURCHARGE

**01-50-510-415001** — **SGPWA Importation Charges** — Pass through charge to cover the cost of purchasing imported water.

#### WATER PUMPING ENERGY SURCHARGE

**01-50-510-415011** — **SCE Power Charges** — Pass through charge to cover the cost of electricity used for pumping water from wells and through the system.

#### OTHER CHARGES FOR SERVICE

- **01-50-510-413001 Backflow Administration Charges** Administrative charge for required annual backflow program administration.
- 01-50-510-417001 Second Notice Penalties Late fee assessed on delinquent accounts.
- 01-50-510-417011 Third Notice Charges Fee associated with disconnection notices sent on delinquent accounts.
- **01-50-510-417021** Account Reinstatement Fees Fees associated with the reinstatement of service when an account is inactivated due to non-payment.
- 01-50-510-417030 Water Restriction Noncompliance 10% 50% Fees assessed on accounts where water waste is deemed to have occurred.
- 01-50-510-417031 Lien Processing Fees Fees associated with filing and releasing liens on delinquent accounts.
- 01-50-510-417041 Credit Check Processing Fees Pass through charge to cover the cost of performing a credit check.
- 01-50-510-417051 Returned Check Fees Pass through charges for payments returned by the bank as unpaid.
- 01-50-510-417061 Customer Damages/Upgrade Charges Reimbursements for work performed when customers/developers cause damage to District property or customer requested changes such as meter relocation charges.
- 01-50-510-417071 After-Hours Call Out Charges Reimbursement charge for after-hours services provided.
- 01-50-510-417081 Bench Test Fees Fees for pulling a meter and bench testing it.
- **01-50-510-417091** Credit Card Processing Fees Pass-through charge to cover the bank fees charged to the District for credit card processing.
- **01-50-510-419001 Rebates/Reimbursements** Rebates and reimbursements issued to the District from various sources, including from credit card usage, insurance carrier for safety improvements, etc.
- **01-50-510-419021** Recharge Income Income received for the recharge of imported water from San Gorgonio Pass Water Agency (SGPWA) for the City of Banning.
- **01-50-510-419061 Miscellaneous Income** Receipts for miscellaneous, non-recurring revenues.

## **NON-OPERATING REVENUE**

#### RENTAL INCOME

- 01-50-510-471001 Rent 12303 Oak Glen Road Rental of District residential property.
- 01-50-510-471011 Rent 13695 Oak Glen Road Rental of District residential property.
- 01-50-510-471021 Rent 13697 Oak Glen Road Rental of District residential property.
- 01-50-510-471031 Rent 9781 Avenida Miravilla Rental of District residential property.
- 01-50-510-471101 Utilities 12303 Oak Glen Road Utility payments for District residential property.
- 01-50-510-471111 Utilities 13695 Oak Glen Road Utility payments for District residential property.
- 01-50-510-471121 Utilities 13697 Oak Glen Road Utility payments for District residential property.

01-50-510-471131 — Utilities — 9781 Avenida Miravilla — Utility payments for District residential property.

#### **FACILITIES CHARGES**

- 01-50-510-481001 Facility Fees Wells Fees paid per EDU by individual homeowners and industrial, residential, and commercial developers to fund the cost of the impacts of their developments on the District's water system, specifically for new wells.
- **01-50-510-481006** Facility Fees Water Rights (SWP) Fees paid per EDU by individual homeowners and industrial, residential, and commercial developers to fund the cost of the impacts of their developments on the District's water system, specifically for State Water Project water rights.
- **01-50-510-481012** Facility Fees Water Treatment Plant Fees paid per EDU by individual homeowners and industrial, residential, and commercial developers to fund the cost of the impacts of their developments on the District's water system, specifically for new water treatment plants.
- **01-50-510-481018** Facility Fees Local Water Resources Fees paid per EDU by individual homeowners and industrial, residential, and commercial developers to fund the cost of the impacts of their developments on the District's water system, specifically for local water resources.
- 01-50-510-481024 Facility Fees Recycled Water Facilities Fees paid per EDU by individual homeowners and industrial, residential, and commercial developers to fund the cost of the impacts of their developments on the District's water system, specifically for new recycled water facilities.
- 01-50-510-481030 Facility Fees Transmission (16") Fees paid per EDU by individual homeowners and industrial, residential, and commercial developers to fund the cost of the impacts of their developments on the District's water system, specifically for new 16" transmission lines.
- **01-50-510-481036** Facility Fees Storage Fees paid per EDU by individual homeowners and industrial, residential, and commercial developers to fund the cost of the impacts of their developments on the District's water system, specifically for new storage facilities.
- 01-50-510-481042 Facility Fees Booster Fees paid per EDU by individual homeowners and industrial, residential, and commercial developers to fund the cost of the impacts of their developments on the District's water system, specifically for new booster stations.
- **01-50-510-481048** Facility Fees Pressure Reducing Stations Fees paid per EDU by individual homeowners and industrial, residential, and commercial developers to fund the cost of the impacts of their developments on the District's water system, specifically for new pressure reducing stations.
- 01-50-510-481054 Facility Fees Miscellaneous Projects Fees paid per EDU by individual homeowners and industrial, residential, and commercial developers to fund the cost of the impacts of their developments on the District's water system, for miscellaneous projects not covered by other types of facilities fees.
- 01-50-510-481060 Facility Fees Financing Costs Fees paid per EDU by individual homeowners and industrial, residential, and commercial developers to fund the cost of the impacts of their developments on the District's water system, specifically for costs of financing new facilities.
- **01-50-510-485001** Front Footage Fees Charged to cover the cost of pipelines traveling along the frontage of properties requesting service.
- 01-50-510-488001 Contributed Capital Fees and infrastructure contributed to enhance District facilities.

## **INTEREST EARNED**

- 01-50-510-490001 Interest Income Bonita Vista Interest income on Bonita Vista note receivable.
- 01-50-510-490011 Interest Income- Fairway Canyon— Interest earned on the Fairway Canyon note receivable.
- 01-50-510-490021 Interest Income- General Interest earned on District investments.
- **01-50-510-490031** Unrizd Gain/Loss on Investment Increase or decrease in value of an investment the District is holding that is not realized until the investment is sold.

#### **GRANT REVENUE**

**01-50-510-419051** — **Grant Revenue** — Grant funding received.

#### **OPERATING EXPENSES**

#### **BOARD OF DIRECTORS EXPENSES**

- **01-10-110-500101 Board of Director Fees** Each Director can be paid per diem for attendance at meetings/days of service.
- 01-10-110-500115 Social Security Expenses for the District's portion of Social Security (FICA) for this department.
- 01-10-110-500120 Medicare Expenses for the District's portion of Medicare for this department.
- **01-10-110-500145 Workers' Compensation** Standard costs paid for employees in this department to the District's insurance carrier.
- 01-10-110-500175 Training/Educational/Mtgs./Travel Expense Provides for costs associated with attendance to District approved training, educational forums, webinars, meetings, seminars and conferences, mileage reimbursement for board members.
- 01-10-110-550012 Election Expenses Costs associated with directorial elections.
- **01-10-110-550042 Supplies Other** Cost of supplies used by Directors such as name placards, professional photos, and business cards.
- 01-10-110-550051 Advertising/Legal Notices Cost associated with advertising notices, etc.

#### **ENGINEERING EXPENSES**

The three digit departmental number 210 seen in this section of the General Ledger refers to the expenses incurred for the labor of the Engineering staff.

- **01-20-210-500105** Labor Wage expenses for this department.
- 01-20-210-500115 Social Security Expenses for the District's portion of Social Security (FICA) for this department.
- 01-20-210-500120 Medicare Expenses for the District's portion of Medicare for this department.
- 01-20-210-500125 Health Insurance Cost of providing health benefits to employees in this department.
- 01-20-210-500140 Life Insurance District paid life insurance offered to each full time employee.
- **01-20-210-500143 EAP Program** Cost of providing Employee Assistance Program.
- **01-20-210-500145** Workers' Compensation Standard costs paid for employees in this department to the District's insurance carrier.
- **01-20-210-500150 Unemployment Insurance** Cost of providing unemployment benefits for employees in this department.
- 01-20-210-500155 Retirement/CalPERS Retirement contributions paid on behalf of employees in this department.
- 01-20-210-500165 Uniforms and Employee Benefits Annual purchase of uniforms and boot allowance.
- 01-20-210-500170 Education Expenses DO NOT USE. Costs are now included in 500175.
- 01-20-210-500175 Training/Educational/Mtgs./Travel Expense Provides for costs associated with personnel development, which include attendance and or participation of District approved training, educational forums, webinars, meetings, seminars and conferences, mileage reimbursement for employees in this department.
- 01-20-210-500180 Accrued Sick Leave Expense Cost of unused sick time earned by employees in this department.
- **01-20-210-500185** Accrual Vacation Leave Expense Cost of unused vacation time earned by employees in this department.
- **01-20-210-500187 Accrual Leave Payments** Cash payouts of excess vacation and sick time permitted under District policy.
- 01-20-210-500195 CIP Related Labor Wage expenses for a Capital Improvement Project in this department.
- 01-20-210-550051 Advertising/Legal Notices Cost associated with advertising notices, inviting bids, etc.
- **01-20-210-550068 Software Maintenance** This category total reflects software licensing activity for this department only.

#### PROFESSIONAL SERVICES EXPENSES

The section of the General Ledger refers to the expenses incurred for Professional Expenses. The three digit department number 210 seen in this section of the General Ledger refers to the expenses incurred related to Engineering. The three digit department number 310 seen in this section refers to the expenses related to Finance and Administrative Services. The three digit department number 510 seen in this section refers to general District related professional services not associated with a specific department.

- **01-20-210-540012 Development Reimbursable Engineering** This section includes all engineering required to be reimbursed by development for plan checks and plan processing.
- 01-20-210-540018 Grant and Loan Procurement This section includes all procurement costs for grants and loans.
- **01-20-210-540048 Permits**, **Fees and Licensing** This includes all engineering costs associated with non-potable water.
- **01-20-210-580031 Outside Engineering** This section includes any contract engineering work performed by outside vendors
- **01-20-210-580032** CIP Related Outside Engineering This section includes any contract engineering work performed by outside vendors on Capital Improvement Projects.
- 01-30-310-580001 Accounting and Audit Includes costs associated with audits of District financials.
- 01-30-310-580011 General Legal Costs associated with both day to day and unforeseen legal matters. This section includes costs for general legal counselling as well as all fees associated with legal matters including legal fees, court fees, and other expenses of a lawyer. This may include litigation expenses not associated with Capital Improvements (property acquisitions etc.).
- **01-30-310-580036 Other Professional Services** Costs associated with outside legal, engineering and auditing services.
- **01-50-510-550096 Beaumont Basin Watermaster** This section accounts for the District's cost of participation in the Beaumont Basin Watermaster.

#### FINANCE AND ADMINISTRATIVE SERVICES EXPENSES

The three digit departmental number 310 seen in this section of the General Ledger refers to the expenses incurred for Finance and Administrative Services as well as General District expenses. This section of the General Ledger includes expenses incurred for Professional Expenses related to Finance and Administrative Services that are not included in the Professional Services Expenses above.

- 01-30-310-500105 Labor Wage expenses for this department.
- **01-30-310-500110** Overtime Overtime expenses for this department.
- 01-30-310-500115 Social Security Expenses for the District's portion of Social Security (FICA) for this department.
- 01-30-310-500120 Medicare Expenses for the District's portion of Medicare for this department.
- 01-30-310-500125 Health Insurance Cost of providing health benefits to employees in this department.
- 01-30-310-500130 CalPERS Health Administration Costs Administrative fees charged for CalPERS health insurance.
- 01-30-310-500140 Life Insurance Life insurance premiums paid on behalf of employees in this department.
- **01-30-310-500143 EAP Program** Cost of providing Employee Assistance Program.
- **01-30-310-500145** Workers' Compensation Standard costs paid for employees in this department to the District's insurance carrier.
- **01-30-310-500150 Unemployment Insurance** Cost of providing unemployment benefits for employees in this department.
- 01-30-310-500155 Retirement/CalPERS Retirement contributions paid on behalf of employees in this department.

```
01-30-310-500161 — Estimated Current Year OPEB Expense — Actuarially-determined Annual OPEB Expense for retiree
                    health benefits provided by the District. It is calculated as the Annual Required Contribution (ARC),
                    plus the interest cost on the beginning Net OPEB Obligation, plus or minus the ARC adjustment.
01-30-310-500165 — Uniforms and Employee Benefits — Annual purchase of uniforms and boot allowance.
01-30-310-500170 — Education Expenses — DO NOT USE. Costs are now included in 500175.
01-30-310-500175 — Training/Educational/Mtgs./Travel Expense — Provides for costs associated with personnel
                     development, which include attendance and or participation of District approved training, educational
                    forums, webinars, meetings, seminars and conferences, mileage reimbursement for employees in this
                     department.
01-30-310-500180 — Accrued Sick Leave Expense — Cost of unused sick time earned by employees in this department.
01-30-310-500185 — Accrual Vacation Leave Expense — Cost of unused vacation time earned by employees in this
                     department.
01-30-310-500187 — Accrual Leave Payments — Cash payouts of excess vacation and sick time permitted under District
01-30-310-500190 — Temporary Labor — Labor expenses for the use of temporary employees.
01-30-310-500195 — CIP Related Labor — Wage expenses for a Capital Improvement Project in this department.
01-30-310-550001 — Bank/Financial Service Fees — Service fees associated with District bank deposit accounts.
01-30-310-550006 — Cashiering Shortages/Overages — Accounts for cash shortages and overages at the cashiering
01-30-310-550008 — Transaction/Return Fees — Fees Bank fees charged for payments returned by the bank as unpaid.
01-30-310-550010 — Transaction/Credit Card Fees — Bank fees charged to the District for credit card processing.
01-30-310-550014 — Credit Check Fees — Costs of performing credit checks for water service applicants.
01-30-310-550018 — Employee Medical/First Aid — Cost of supplies for First Aid kits located in District Offices.
01-30-310-550024 — Employment Testing — Cost associated with pre-employment and random drug testing.
01-30-310-550030 — Membership Dues — Membership dues for associations including the Beaumont Chamber of
                     Commerce, Cherry Valley Chamber of Commerce and the California Special District Association,
                    ACWA, AWWA, etc.
01-30-310-550036 — Notary and Lien Fees — Fees associated with filing and releasing liens on delinquent accounts.
01-30-310-550042 — Office Supplies — Cost of miscellaneous office supplies.
01-30-310-550046 — Office Equipment — Costs that are part of service and/or lease agreements for the office equipment.
01-30-310-550048 — Postage — Costs such as postage for regular and delinquent utility bills as well as daily
                     correspondence.
01-30-310-550050 — Utility Billing Service — Cost associated with the production, mailing, etc. of Utility Bills
01-30-310-550051 — Advertising/Legal Notices — Cost associated with advertising notices, inviting bids, unclaimed funds,
01-30-310-550054 — Property, Auto and General Liability Insurance — Annual insurance premiums covering District
                    properties and facilities.
01-30-310-550066 — Subscriptions — Costs associated with subscriptions to regulatory and technical materials. Also
                    includes cost for accessing credit verification information.
01-30-310-550072 — Miscellaneous Operating Expenses — Miscellaneous expenses include expenses which do not fall
                    directly under another general ledger account.
01-30-310-550078 — Bad Debt Expense — Cost of providing water service to accounts which are deemed to be
                    uncollectible.
01-30-310-590001 — Interest Expense — Interest expense for notes or bonds payable.
01-30-310-590011 — Cost of Issuance Amortization — Allocation of cost of issuance expenses for notes or bonds
                    payable.
DEPRECIATION
```

01-30-310-550084 — Depreciation — Annual depreciation expenses on capital assets.

#### **INFORMATION TECHNOLOGY EXPENSES**

The three digit departmental number 315 seen in this section of the General Ledger includes the administrative salaries, employee benefits, operating supplies, and other expenses associated with the information technology function of the District.

**01-30-315-500105** — Labor — Wage expenses for this department. 01-30-315-500115 — Social Security— This category reflects the District's portion of Social Security (FICA). 01-30-315-500120 — Medicare — This category reflects the District's portion of Medicare. 01-30-315-500125 — Health Insurance — Cost of providing health benefits to employees in this department. 01-30-315-500140 — Life Insurance — Life insurance premiums paid on behalf of employees in this department. 01-30-315-500143 — EAP Program — Cost of providing Employee Assistance Program. 01-30-315-500145 — Workers' Compensation — This category includes standard charges paid for employees in this department to the District's insurance carrier. 01-30-315-500150 — Unemployment Insurance — Cost of providing unemployment benefits for employees in this department. 01-30-315-500155 — Retirement/CalPERS — Retirement contributions paid on behalf of employees in this department. 01-30-315-500175 — Training/Educational/Mtgs./Travel Expense — Provides for costs associated with personnel development, which include attendance and or participation of District approved training, educational forums, webinars, meetings, seminars and conferences, mileage reimbursement for employees in this 01-30-315-500180 — Accrued Sick Leave Expense — Cost of unused sick time earned by employees in this department. 01-30-315-500185 — Accrual Vacation Leave Expense — Cost of unused vacation time earned by employees in this department. 01-30-315-500187 — Accrual Leave Payments — Cash payouts of excess vacation and sick time permitted under District policy. 01-30-315-500190 — Temporary Labor — Labor expenses for the use of temporary employees. 01-30-315-500195 — CIP Related Labor — Wage expenses for a Capital Improvement Project in this department. 01-30-315-501511 — Phones – 560 Magnolia Ave — Phone and communication services for office and field operation. 01-30-315-501561 — Phones – 815 E. 12<sup>th</sup> Street — There are both internet services (telemetry and District network) and fax services at the field office. 01-30-315-550030 — Membership Dues — Membership dues for information technology related associations such as Multi-State Information Sharing & Analysis Center (MS-ISAC) and Municipal Information Systems Association of California (MISAC). 01-30-315-550044 — Printing/Toner and Maintenance — Costs associated with toner supplies, imaging, or enterprise printers. 01-30-315-550051 — Advertising/Legal Notices — Cost associated with advertising notices, inviting bids, etc. 01-30-315-580016 — Computer Hardware — Costs for general information technology hardware related items such as cables, wire management, keyboards, mouse, computer repair components. 01-30-315-580021 — IT/Software Support — Costs for general information technology software related items. 01-30-315-580026 — License/Maintenance/Support — Costs for information technology related license renewals, maintenance agreements and renewals and Annual Support Agreements.

#### **HUMAN RESOURCES AND RISK MANAGEMENT**

The three digit departmental number 320 seen in this section of the General Ledger includes the administrative salaries, employee benefits, operating supplies, and other expenses associated with the human resource related functions of the District.

```
01-30-320-500105 — Labor — Wage expenses for this department. 01-30-320-500110 — Overtime — Overtime expenses for this department.
```

- 01-30-320-500115 Social Security— This category reflects the District's portion of Social Security (FICA).
- 01-30-320-500120 Medicare This category reflects the District's portion of Medicare.
- **01-30-320-500125 Health Insurance** Cost of providing health benefits to employees in this department.
- 01-30-320-500140 Life Insurance Life insurance premiums paid on behalf of employees in this department.
- **01-30-320-500143 EAP Program** Cost of providing Employee Assistance Program.
- **01-30-320-500145** Workers' Compensation This category includes standard charges paid for employees in this department to the District's insurance carrier.
- **01-30-320-500150 Unemployment Insurance** Cost of providing unemployment benefits for employees in this department.
- 01-30-320-500155 Retirement/CalPERS Retirement contributions paid on behalf of employees in this department.
- 01-30-320-500177 General Safety Training and Supplies Provides for general safety-related training and supply costs such as OSHA-required training, quarterly facilities inspections for safety compliance, employee CPR/First Aid, and general safety materials or equipment.
- 01-30-320-500180 Accrued Sick Leave Expense Cost of unused sick time earned by employees in this department.
- **01-30-320-500185** Accrual Vacation Leave Expense Cost of unused vacation time earned by employees in this department.
- **01-30-320-500187** Accrual Leave Payments Cash payouts of excess vacation and sick time permitted under District policy.
- 01-30-320-550051 Advertising/Legal Notices Cost associated with advertising notices, inviting bids, etc.

#### **SOURCE OF SUPPLY**

The three digit department number 410 seen in this section of the General Ledger refers to the expenses incurred for the operation and maintenance of wells, tanks, purchase and extraction of water.

- 01-40-410-500105 Labor Wage expenses for this department.
- 01-40-410-500110 Overtime Overtime expenses for this department.
- **01-40-410-500111 Double-time** Double-time expenses for this department.
- 01-40-410-500113 Standby/On-Call Expenses for minimum two-hour off-duty work for this department.
- 01-40-410-500115 Social Security Expenses for the District's portion of Social Security (FICA) for this department.
- 01-40-410-500120 Medicare Expenses for the District's portion of Medicare for this department.
- 01-40-410-500125 Health Insurance Cost of providing health benefits for employees in this department.
- 01-40-410-500140 Life Insurance Life insurance premiums paid on behalf of employees in this department.
- 01-40-410-500143 EAP Program Cost of providing Employee Assistance Program.
- **01-40-410-500145** Workers' Compensation Standard costs paid for employees in this department to the District's insurance carrier.
- **01-40-410-500150 Unemployment Insurance** Cost of providing unemployment benefits for employees in this department.
- 01-40-410-500155 Retirement/CalPERS Retirement contributions paid on behalf of employees in this department.
- 01-40-410-500165 Uniforms and Employee Benefits Annual purchase of uniforms and boot allowance.
- 01-40-410-500170 Education Expense DO NOT USE. Costs are now included in 500175.
- 01-40-410-500175 Training/Educational/Mtgs./Travel Expense Provides for costs associated with personnel development, which include attendance and or participation of District approved training, educational forums, webinars, meetings, seminars and conferences, mileage reimbursement for employees in this department.
- 01-40-410-500180 Accrued Sick Leave Expense Cost of unused sick time earned by employees in this department.
- **01-40-410-500185** Accrual Vacation Leave Expense Cost of unused vacation time earned by employees in this department.
- **01-40-410-500187** Accrual Leave Payments Cash payouts of excess vacation and sick time permitted under District policy.
- 01-40-410-500195 CIP Related Labor Wage expenses for a Capital Improvement Project in this department.

- **01-40-410-500501** State Project Water Purchases Costs associated with the purchase of imported water from the SGPWA.
- **01-40-410-500511 Groundwater Purchases** Costs associated with the purchase of groundwater rights from South Mesa Mutual.
- **01-40-410-501101 Electricity Wells** Charges for power purchased from Southern California Edison to operate District pumping facilities.
- 01-40-410-501201 Gas Wells Natural gas purchased for the operation of an emergency booster pump.
- **01-40-410-510011 Treatment and Chemicals** Costs associated with the purchase of water treatment chemicals such as chlorine.
- **01-40-410-510021** Lab Testing Costs associated with water sample analysis conducted by outside laboratories.
- 01-40-410-510031 Small Tools, Parts and Maintenance Costs for minor repairs and small parts purchases.
- **01-40-410-520021 Maintenance and Repairs Telemetry Equipment** Costs associated with the maintenance and repair of the District's telemetry system.
- 01-40-410-520031 Maintenance and Repair General Equipment Costs associated with the equipment, maintenance and repair incurred for the operation and maintenance of wells, tanks, purchase and extraction of water.
- 01-40-410-520061 Maintenance and Repair Pumping Equipment Maintenance cost of pumping equipment, wells, booster and chlorination equipment.
- **01-40-410-540048 Permits, Fees and Licensing** Costs of permits, fees and licensing for District facilities and operations.
- 01-40-410-540084 State Mandates and Tariffs Expenses include National Pollutant Discharge Elimination System (NPDES) permit fees and water system fees to the California Department of Public Health as well as all permits and annual reports mandated by other Regulatory Agencies.
- 01-40-410-550024 Employment Testing Costs associated with pre-employment and random drug testing.
- 01-40-410-550066 Subscriptions Costs of subscriptions for regulatory and technical updates.

#### TRANSMISSION AND DISTRIBUTION

The three digit departmental number 440 seen in this section of the General Ledger refers to the expenses incurred for the operation and maintenance of the infrastructure used to bring water from wells to storage tanks and from storage tanks to the consumers.

- 01-40-440-500105 Labor Wage expenses for this department.
- 01-40-440-500110 Overtime Overtime expenses for this department.
- **01-40-440-500111 Double-time Double-time** expenses for this department.
- 01-40-440-500113 Standby/On-Call Expenses for minimum two-hour off-duty work for this department
- 01-40-440-500115 Social Security Expenses for the District's portion of Social Security (FICA) for this department.
- 01-40-440-500120 Medicare Expenses for the District's portion of Medicare for this department.
- 01-40-440-500125 Health Insurance Cost of providing health benefits for employees in this department.
- 01-40-440-500140 Life Insurance Life insurance premiums paid on behalf of employees in this department.
- **01-40-440-500143 EAP Program** Cost of providing Employee Assistance Program.
- **01-40-440-500145** Workers' Compensation Standard costs paid for employees in this department to the District's insurance carrier.
- 01-40-440-500155 Retirement/CalPERS Retirement contributions paid on behalf of employees in this department.
- 01-40-440-500165 Uniforms and Employee Benefits Annual purchase of uniforms and boot allowance.
- 01-40-440-500170 Education Expenses DO NOT USE. Costs are now included in 500175.
- 01-40-440-500175 Training/Educational/Mtgs./Travel Expense Provides for costs associated with personnel development, which include attendance and or participation of District approved training, educational forums, webinars, meetings, seminars and conferences, mileage reimbursement for employees in this department.
- 01-40-440-500180 Accrued Sick Leave Expense Cost of unused sick time earned by employees in this department.

01-40-440-500185 — Accrual Vacation Leave Expense — Cost of unused vacation time earned by employees in this department. 01-40-440-500187 — Accrual Leave Payments — Cash payouts of excess vacation and sick time permitted under District 01-40-440-500195 — CIP Related Labor — Wage expenses for a Capital Improvement Project in this department. 01-40-440-510031 — Small Tools, Parts and Maintenance — Costs for minor repairs and small parts purchases. 01-40-440-520071 — Maintenance and Repair - Pipeline and Hydrants — Costs associated with the maintenance and repair of pipelines and fire hydrants. 01-40-440-520081 — Maintenance and Repair - Hydraulically Controlled Valves — Costs associated with the maintenance and repair of Cla-Valves, including control valves, bypass valves, pressure regulating valves (PRV), pressure sustaining valves, and any other hydraulically controlled system valves. 01-40-440-540001 — Backflow Program — Costs associated with maintenance done to District owned and operated backflow devices, as well as costs for the annual required testing of these devices. 01-40-440-540024 — Inventory Adjustments — Costs associated with change in market value on inventory using an average-cost valuation method or costs associated with removing obsolete or damaged items from 01-40-440-540036 — Line Locates — Cost associated with the locating and marking of underground facilities. 01-40-440-540042 — Meters Maintenance and Services — Costs associated with repair and maintenance of existing meters and services, service lines, in accordance with the District's meter change out program.

01-40-440-540078 — Reservoirs Maintenance — Costs associated with the repair and maintenance of District water

**01-40-440-550024** — Employment Testing — Costs associated with pre-employment and random drug testing. **01-40-440-550051** — Advertising/Legal Notices — Cost associated with advertising notices, inviting bids, etc.

#### **INSPECTIONS**

The three digit departmental number 450 seen in this section of the General Ledger refers to the expenses incurred for the labor of the inspectors. These costs are typically recovered through inspection fees and development charges.

```
    01-40-450-500105 — Labor — Wage expenses for this department.
    01-40-450-500110 — Overtime — Overtime expenses for this department.
    01-40-450-500111 — Double-time — Double-time expenses for this department.
    01-40-450-500113 — Standby/On-Call — Expenses for minimum two-hour off-duty work for this department
    01-40-450-500115 — Social Security — Expenses for the District's portion of Social Security (FICA) for this department.
    01-40-450-500120 — Medicare — Expenses for the District's portion of Medicare for this department.
    01-40-450-500125 — Health Insurance — Cost of providing health insurance to employees in this department.
    01-40-450-500140 — Life Insurance — Life insurance premiums paid on behalf of employees in this department.
    01-40-450-500143 — EAP Program — Cost of providing Employee Assistance Program.
    01-40-450-500145 — Workers' Compensation — Standard costs paid for employees in this department to the District's insurance carrier.
    01-40-450-500155 — Retirement/CalPERS — Retirement contributions paid on behalf of employees in this department.
```

#### **CUSTOMER SERVICE AND METER READING**

storage facilities.

The three digit departmental number 460 seen in this section of the General Ledger refers to the expenses incurred for the labor of the meter readers and the field customer service representative.

```
01-40-460-500105 — Labor — Wage expenses for this department.
01-40-460-500110 — Overtime — Overtime expenses for this department.
01-40-460-500111 — Double-time — Double-time expenses for this department.
01-40-460-500113 — Standby/On-Call — Expenses for minimum two-hour off-duty work for this department
```

01-40-460-500115 — Social Security — Expenses for the District's portion of Social Security (FICA) for this department. 01-40-460-500120 — Medicare — Expenses for the District's portion of Medicare for this department. 01-40-460-500125 — Health Insurance — Cost of providing health benefits for employees in this department. 01-40-460-500140 — Life Insurance — Life insurance premiums paid on behalf of employees in this department. 01-40-460-500143 — EAP Program — Cost of providing Employee Assistance Program. 01-40-460-500145 — Workers' Compensation — Standard costs paid for employees in this department to the District's insurance carrier. 01-40-460-500155 — Retirement/CalPERS — Retirement contributions paid on behalf of employees in this department. 01-40-460-500165 — Uniforms and Employee Benefits — Annual purchase of uniforms and boot allowance. 01-40-460-500170 — Education Expenses — DO NOT USE. Costs are now included in 500175. 01-40-460-500175 — Training/Educational/Mtgs./Travel Expense — Provides for costs associated with personnel development, which include attendance and or participation of District approved training, educational forums, webinars, meetings, seminars and conferences, mileage reimbursement for employees in this department. 01-40-460-500180 — Accrued Sick Leave Expense — Cost of unused sick time earned by employees in this department. 01-40-460-500185 — Accrual Vacation Leave Expense — Cost of unused vacation time earned by employees in this department. 01-40-460-500187 — Accrual Leave Payments — Cash payouts of excess vacation and sick time permitted under District 01-40-460-500195 — CIP Related Labor — Wage expenses for a Capital Improvement Project in this department.

#### **MAINTENANCE and GENERAL PLANT EXPENSES**

The three digit departmental number 470 seen in this section of the General Ledger refers to the expenses incurred for the labor of employees performing landscape and general plant maintenance. This department includes expenses related to District owned properties. The three digit department number 510 seen in this section of the General Ledger refers to the general expenses incurred by the District that are not associated with a specific department.

01-40-460-550024 — Employment Testing — Costs associated with pre-employment and random drug testing.

```
01-40-470-500105 — Labor — Wage expenses for this department.
01-40-470-500110 — Overtime — Overtime expenses for this department.
01-40-470-500111 — Double-time — Double-time expenses for this department.
01-40-470-500113 — Standby/On-Call — Expenses for minimum two-hour off-duty work for this department
01-40-470-500115 — Social Security — Expenses for the District's portion of Social Security (FICA) for this department.
01-40-470-500120 — Medicare — Expenses for the District's portion of Medicare for this department.
01-40-470-500125 — Health Insurance — Cost of providing health benefits to employees in this department.
01-40-470-500140 — Life Insurance — Life insurance premiums paid on behalf of employees in this department.
01-40-470-500143 — EAP Program — Cost of providing Employee Assistance Program.
01-40-470-500145 — Workers' Compensation — Standard costs paid for employees in this department to the District's
                    insurance carrier.
01-40-470-500155 — Retirement/CalPERS — Retirement contributions paid on behalf of employees in this department.
01-40-470-501111 — Electricity – 560 Magnolia Avenue — Electricity for the main District Office.
01-40-470-501121 — Electricity – 12303 Oak Glen Rd — Electricity for District residence.
01-40-470-501131 — Electricity – 13695 Oak Glen Rd — Electricity for District residence.
01-40-470-501141 — Electricity – 13697 Oak Glen Rd — Electricity for District residence.
01-40-470-501151 — Electricity – 9781 Avenida Miravilla— Electricity for District residence.
01-40-470-501161 — Electricity – 815 E. 12th Street — Electricity for the field office.
01-40-470-501321 — Propane - 12303 Oak Glen Rd — Propane purchased for District residence.
01-40-470-501331 — Propane – 13695 Oak Glen Rd — Propane purchased for District residence.
01-40-470-501341 — Propane – 13697 Oak Glen Rd — Propane purchased for District residence.
```

- **01-40-470-501351 Propane 9781 Avenida Miravilla** Propane purchased for District residence.
- 01-40-470-501411 Sanitation 560 Magnolia Ave Sewer and Refuse for the main District Office.
- 01-40-470-501461 Sanitation 815 E. 12<sup>th</sup> Street Sewer/Refuse and trash bin for field office.
- 01-40-470-501471 Sanitation 11083 Cherry Ave Trash bin located at Cherry Yard.
- 01-40-470-501511 Phones 560 Magnolia Ave Phone and communication services for office and field operation.
- **01-40-470-501561** Phones 815 E. 12<sup>th</sup> Street There are both internet services (telemetry and District network) and fax services at the field office.
- **01-40-470-501600 Property Maintenance and Repairs** Maintenance work performed on the various District owned buildings (wells, pressure regulation stations, booster pumps, etc.).
- **01-40-470-501611 Maintenance and Repair 560 Magnolia Ave** Maintenance and repairs performed at the District Administration Office, including routine maintenance to A/C unit, cleaning services, and any other professional services associated with the maintenance or repair of this facility.
- **01-40-470-501621 Maintenance and Repair 12303 Oak Glen Rd** Maintenance and repairs performed at District residence.
- 01-40-470-501631 Maintenance and Repair 13695 Oak Glen Rd Maintenance and repairs performed at the District residence.
- 01-40-470-501641 Maintenance and Repair 13697 Oak Glen Rd Maintenance and repairs performed at the District residence.
- 01-40-470-501651 Maintenance and Repair 9781 Avenida Miravilla Maintenance and repairs performed at the District residence.
- **01-40-470-501661 Maintenance and Repair 815 E. 12**<sup>th</sup> **Street** Maintenance and Repair performed at the District Field Office, including routine maintenance to A/C unit, ice machine, cleaning services, and any other professional services associated with the maintenance or repair of this facility.
- 01-40-470-501691 Maintenance and Repair Buildings (General) Costs associated with maintenance and repair of general District facilities not otherwise specified.
- 01-40-470-510001 Auto/Fuel Fuel purchased for District fleet vehicles.
- 01-40-470-510002 CIP Related Fuel— Fuel purchased for Capital Improvement Projects.
- **01-40-470-520011 Maintenance and Repair Safety Equipment** Costs for safety items such as barricades, safety vests, etc. District keeps on-hand inventory; purchases would be only to replenish worn out items.
- 01-40-470-520031 Maintenance and Repair General Equipment Costs associated with preventative maintenance performed on District equipment.
- **01-40-470-520041 Maintenance and Repair Fleet** Costs associated with routine maintenance, parts, oil changes, repairs, vehicle cleaning service etc., for all fleet vehicles.
- **01-40-470-520091 Maintenance and Repair Communication Equipment** Cost of repair and maintenance of District radio equipment.
- **01-40-470-540030** Landscape Maintenance This is the landscape maintenance performed at the various District facilities.
- **01-40-470-540072** Recharge Facility, Canyon and Pond Maintenance Costs associated with the maintenance necessary for the basins at the recharge project and basins located in Edgar Canyon.
- **01-50-510-510031 Small Tools**, **Parts and Maintenance** Cost of general tools used for District operations not specifically associated with any one project.
- **01-50-510-540066 Property Damage and Theft** Costs associated with small claims on the District for property damage.
- **01-50-510-550040 General Supplies** Cost of general supplies used for District operations not specifically associated with any one project.
- 01-50-510-550060 Public Education/Community Outreach Costs associated with public education and community outreach, such as the mandated Annual Consumer Confidence Report (Water Quality Report), public relations, etc.
- **01-50-510-550072 Miscellaneous Operating Expenses** Expenses which do not fall directly under another general ledger account.

### 2019 Salary Schedule

Beaumont-CI	nerry Valley	y Water D	istrict Sal	ary Sche	dule		
Effective: January 1, 2019		H	ourly Rate				
Classification	1	2	3	4	5	Annual	Range
Engineering Intern	14.80	15.54	16.32	17.14	18.00	30,784.00	37,440.00
Customer Service Representative I	17.12	17.98	18.88	19.82	20.81	35,609.60	43,284.80
Water Utility Person I	18.00	18.90	19.85	20.84	21.88	37,440.00	45,510.40
Production Maintenance I	20.54	21.57	22.65	23.78	24.97	42,723.20	51,937.60
Customer Service Representative II	20.13	21.14	22.20	23.31	24.48	41,870.40	50,918.40
Water Utility Person II	21.17	22.23	23.34	24.51	25.74	44,033.60	53,539.20
Administrative Assistant	21.58	22.66	23.79	24.98	26.23	44,886.40	54,558.40
Production Maintenance II	24.16	25.37	26.64	27.97	29.37	50,252.80	61,089.60
Water Utility Person III	23.59	24.77	26.01	27.31	28.68	49,067.20	59,654.40
Customer Service Representative III	25.56	26.84	28.18	29.59	31.07	53,164.80	64,625.60
Human Resource Manager	25.56	26.84	28.18	29.59	31.07	53,164.80	64,625.60
Accounting Technician	25.95	27.25	28.61	30.04	31.54	53,976.00	65,603.20
Grade Checker (1000 HR)	28.79	30.23	31.74	33.33	35.00	59,883.20	72,800.00
Transmission & Distribution Supervisor	32.72	34.36	36.08	37.88	39.77	68,057.60	82,721.60
Recycled Water Supervisor	32.72	34.36	36.08	37.88	39.77	68,057.60	82,721.60
Production Supervisor	32.72	34.36	36.08	37.88	39.77	68,057.60	82,721.60
Heavy Equipment Operator (1000 HR)	31.27	32.83	34.47	36.19	38.00	65,041.60	79,040.00
Civil Engineering Assistant	33.09	34.74	36.48	38.30	40.21	68,827.20	83,636.80
Accountant III	34.25	35.96	37.76	39.65	41.63	71,240.00	86,590.40
Senior Accountant	35.96	37.76	39.65	41.63	43.71	74,796.80	90,916.80
Sr. Finance and Administrative Analyst	40.08	42.08	44.18	46.39	48.71	83,366.40	101,316.80
Assistant Director of Operations	40.92	42.97	45.12	47.38	49.75	85,113.60	103,480.00
Field Superintendent	40.92	42.97	45.12	47.38	49.75	85,113.60	103,480.00
Information Systems Manager	49.13	51.59	54.17	56.88	59.72	102,190.40	124,217.60
Senior Engineer	56.79	59.63	62.61	65.74	69.03	118,123.20	143,582.40
Director of Operations	59.53	62.51	65.64	68.92	72.37	123,822.40	150,529.60
Director of Finance and Administrative Services	60.96	64.01	67.21	70.57	74.10	126,796.80	154,128.00
Director of Engineering	66.81	70.15	73.66	77.34	81.21	138,964.80	168,916.80
General Manager	contract r	ate increa	sed by CC	DLA	98.79		205,483.20
Board of Directors	\$200 per	day for me	eeting atte	ndance in	accordan	ce with Distric	t rules

### **Capital Improvements**

#### What are Capital Improvements?

Capital improvements include the purchase, construction, replacement, addition, or major repair of public facilities, infrastructure, and equipment. The selection and evaluation of capital projects involves analysis of District requirements, speculation on growth, the ability to make estimates, and the consideration of historical perspectives. A "capital project" has a monetary value of at least \$5,000, has a useful life of more than a year, and results in the creation or revitalization of a fixed asset. A capital project is usually relatively large compared to other "capital outlay" items that may be included in the annual operating budget. Vehicles and heavy equipment are considered capital projects by the District for the purpose of financial planning.

#### Ten Year Capital Improvement Plan

In March 2017, the Board of Directors adopted the 2017-2026 Ten Year Capital Improvement Plan (CIP) which was subsequently updated in March 2018. The CIP is a ten-year fiscal planning tool used to identify the future capital needs of the Beaumont-Cherry Valley Water District (BCVWD/District), as well as identify the timing and method of financing those capital needs. The District, like other water agencies across California, must deal with population growth, aging infrastructure, climate change and environmental mandates, and an influx of new technologies. The reality is that infrastructure cannot simply be replaced. Upgrades are essential and necessary in order to meet customer needs at affordable rates. Water meters, for example, must become intuitive, two-way communication devices and wells need to be built with next-generation computers in order to maximize pumping efficiencies and provide for added security.

Many of these enhancements and upgrades are costly, but necessary. The CIP is designed to show how the District will build, maintain, and manage the assets needed to produce, treat, and distribute water while keeping costs as low as possible. This planning tool provides the framework for District investments over a ten-year horizon, while providing the flexibility to adapt to changing infrastructure needs and opportunities as they arise.

Generally, projects included in the CIP are non-recurring projects that exceed \$5,000 in cost and have a useful life of a minimum of two years which qualifies them as capital assets per the District's capitalization policy. In fact, the larger capital projects in the CIP have costs exceeding \$1,000,000 and useful lives of ten to fifty years. The District's CIP Plan includes projects in five distinct improvement groups: Potable Water Infrastructure projects (Appendix B), Non-Potable Water Infrastructure projects (Appendix C), Pipeline Replacement projects (Appendices D and E), and Capital Acquisitions such as IT replacements and upgrades and vehicle replacements (Appendix F). Projects in the CIP that have significant cost may require the use of reserves, low-interest loans or bond debt to finance their costs.

The schedules presented as Appendices A through F in this CIB include the next five years of the CIP as adopted by the Board in March 2018, showing the expected carry forward amount from 2018, with the years 2019 through 2023. The emphasis is on the 2019 budget year as this is the spending plan for the upcoming year. Because of periodic revisions, the CIP is considered a "dynamic" document. Of the ten year period covered in the CIP, the upcoming fiscal year is the most detailed and accurate since it is based on the most current plans and ongoing projects.

Changes to the CIP are documented in the schedules with footnotes that provide explanations for those changes, which are also detailed below. Otherwise, all schedules remain unchanged from the updated CIP adopted by the Board in 2018.

#### Appendix B

#### 2019 Additions:

#### Arc Flash Study (\$58,708)

Survey to be performed by a consultant to identify risk from arc flash, proper labeling of the hazards, and required Personnel Protective Equipment (PPE) to be used at all electrical energy sources within District facilities.

#### District Emergency Eyewash/Shower Facilities Improvements (\$51,630)

Construct facilities improvements to reduce employee risk and improve emergency eyewash/shower availability in areas where employee exposure to hazardous materials may exist.

#### Well 29 Primary Conductor Replacement (\$17,360)

Electrical conductors coming into the main disconnect at Well 29 show signs of impending failure due to excessive hear and must be replaced before catastrophic failure of the electric motor and/or electrical control equipment occurs.

#### Well 21 Generator Conduit and Wiring (\$33,090)

Replace electrical conductors from the Well 21 standby generator to the transfer switches in the pump house breezeway, including the addition of electrical conduit to diminish the opportunity for theft of the electrical conductors.

#### Climate Control for High Horsepower Electrical Buildings (\$50,000)

Reduce ambient temperature in the electrical room and panels at high horsepower well facilities to diminish chances of electrical failure of equipment and components due to excessive heat.

#### Modifications:

#### Chlorination Retrofit At Misc. Wells (6 Well Sites)

Two of the six wells were retrofitted with chlorinators in line with the budget for 2018. Two more wells were anticipated to be retrofitted in 2020, with an additional two in 2022. The revised plan is retrofit all four of those wells in 2019.

#### Appendix C

#### Modifications:

#### 2600 Zone to 2800 Zone Booster Pump Station

This project was originally spread over four years, from 2019 through 2022. The revised plan is to spread the project over 2019 through 2021 in conjunction with the City of Beaumont's plans to have recycled water in the near term.

#### Appendix F

#### 2019 Additions:

#### Redundant SAN Project (\$23,467)

Add storage and redundancy to the District's existing storage systems. This is an addition to the unspent \$27,950 budgeted in 2018, for a revised project amount of \$51,417.

#### Server Room Uninterrupted Power Source (\$50,886)

Add additional uninterrupted power system to the current environment, ensuring that during power outages the District will be able to continue to operate efficiently with little to no interruption.

#### Server Replacement Project (\$51,771)

Servers in the IT Server Room are aging devices that require replacement every 3-5 years in order to operate at optimum performance.

#### • Front Office Space Reconfiguration and Furniture Replacement (\$38,500)

Reconfiguration of the front of the office at 560 Magnolia Avenue to allow for more efficient use of space for existing and future employees. As part of this project, office furniture budgeted for replacement in 2018 for \$4,280 and unspent will be included at a revised amount of \$8,500.

#### New Dump Trailer (\$8,000)

District field staff is in need of a new dump trailer to assist in the delivery of materials to and from job sites, which would replace the small trailer purchased in the 1990s that has reached the end of its service life. The addition of this dump trailer would reduce the need to road backhoe tractors carrying material and significantly reduce the time spent by staff during normal job site excavation and backfilling activities.

#### • Confined Space Retrieval System (\$15,000)

District staff is in need of a diverse confined space retrieval system to self-rescue employees in the event of a confined space emergency at all confined space locations within the District, and in accordance with OSHA standards.

### **Appendices – Capital Improvements**

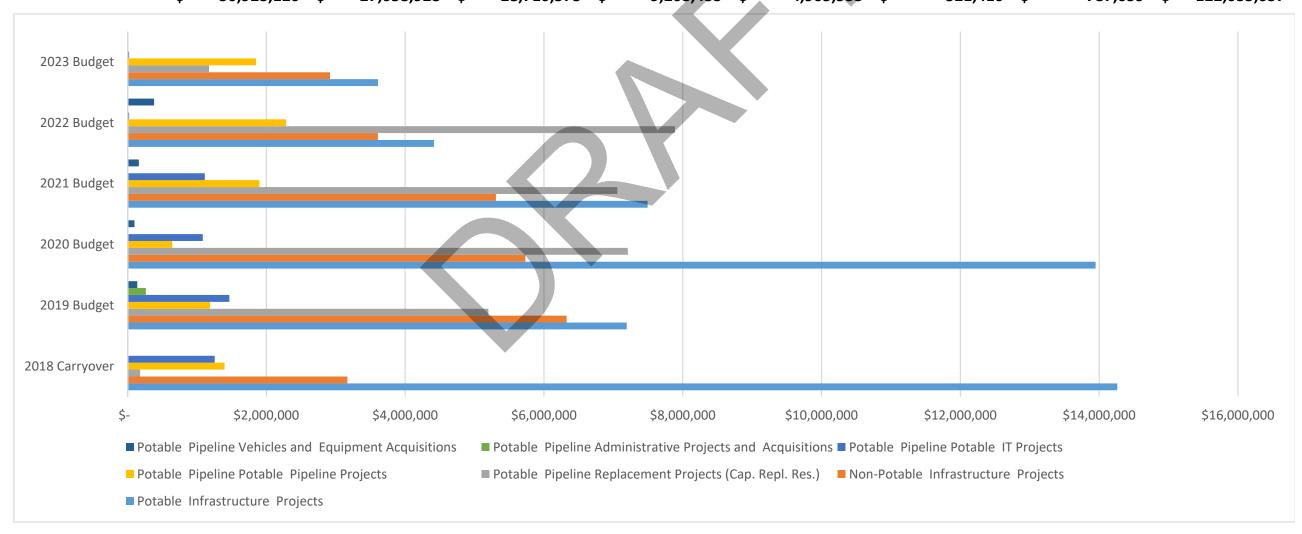


Beaumont Land & Water Street View

## Beaumont-Cherry Valley Water District Appendix A

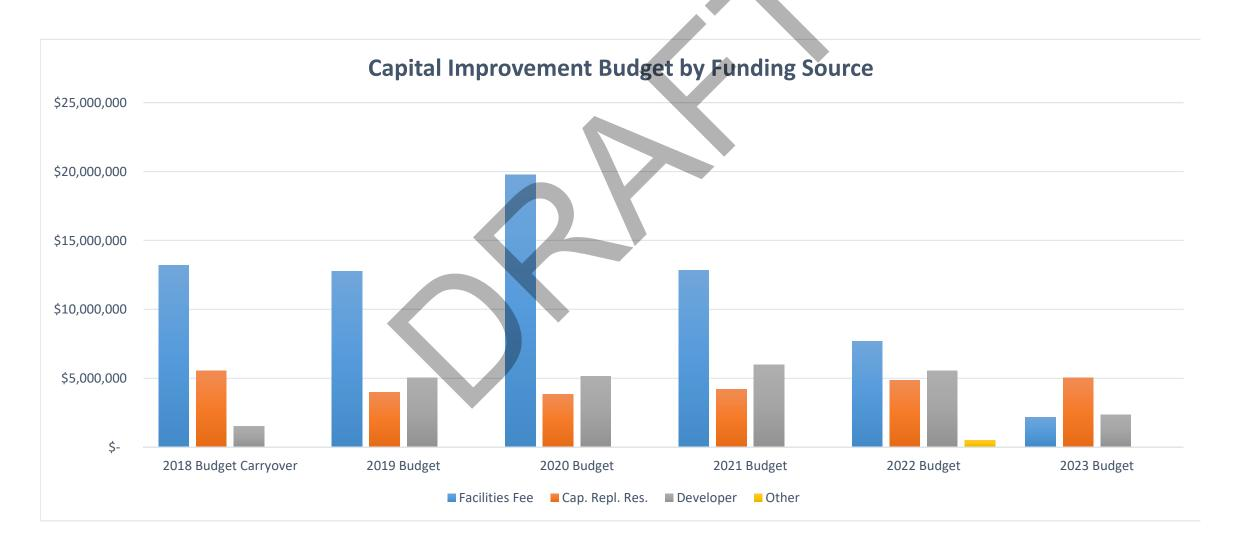
Table 1 - All Projects By Type, 2019-2023

	(A	ppendix B)	(	Appendix C)	(	Appendix D) Potable Pipeline	(Appendix E)	(	(Appendix F)	(Appendix F)		(Appendix F)	
		Potable		Ion-Potable	F	Replacement	Potable		ıŦ	dministrative	1	/ehicles and	
		rastructure Projects	ın	frastructure Projects	(Ca	Projects ap. Repl. Res.)	Pipeline Projects		IT Projects	Projects and Acquisitions		Equipment Acquisitions	TOTAL
2018 Carryover	\$	14,261,170	\$	3,166,869	\$	181,764	\$ 1,397,350	\$	1,256,416	\$ 13,559	\$	-	\$ 20,277,128
2019 Budget		7,193,337		6,327,277		5,200,051	1,189,630		1,467,083	264,955		140,665	21,782,998
2020 Budget		13,949,640		5,731,953		7,209,203	644,509		1,084,146	10,282		100,190	28,729,922
2021 Budget		7,494,146		5,307,605		7,056,700	1,900,221		1,112,992	10,571		163,634	23,045,869
2022 Budget		4,415,600		3,608,027		7,888,373	2,285,065		22,171	10,869		382,570	18,612,674
2023 Budget		3,609,226		2,917,197		1,174,483	1,851,660		22,725	11,175		-	9,586,466
-	\$	50,923,120	\$	27,058,928	\$	28,710,573	\$ 9,268,435	\$	4,965,533	\$ 321,410	\$	787,059	\$ 122,035,057



# Beaumont-Cherry Valley Water District Appendix A Table 2 - All Funding Sources, 2019-2023

	2	018 Budget						T	otal Adjusted
		Carryover	2019 Budget	2020 Budget	2021 Budget	2022 Budget	2023 Budget		Budget
Facilities Fee	\$	13,204,791	\$ 12,751,870	\$ 19,767,803	\$ 12,848,212	\$ 7,698,916	\$ 2,184,995	\$	68,456,588
Cap. Repl. Res.		5,552,526	3,987,830	3,823,675	4,206,518	4,865,546	5,041,663		27,477,758
Developer		1,519,811	5,043,297	5,138,443	5,991,140	5,550,207	2,359,808		25,602,706
Other		-	-	-	-	498,005	-		498,005
	\$	20,277,128	\$ 21,782,998	\$ 28,729,922	\$ 23,045,869	\$ 18,612,674	\$ 9,586,466	\$	122,035,057



### Beaumont-Cherry Valley Water District Appendix B

#### **Potable Infrastructure Projects, All Funding Sources**

		1 Otabic	IIIII astructu	Te i l'ojects,		unung 300	1003			I				
Project No.	Title/Description	2017 Budget Carryover	Original 2018 Budget	2018 Budget Adjustments	Footnotes	Adjusted Total 2018 Budget	Estimated Actual 2018	2018 Budget Carryover	2019 Budget	2020 Budget	<b>2021</b> Budget	<b>2022</b> Budget	<b>2023</b> Budget	Total Adjusted Budget
Inflation Factor			1.0571						1.0869	1.1175	1.149	1.1813	1.2146	
WR-SITES-Reser.	Investment in Sites Reservoir Project	\$ 93,800	\$ 73,800	\$ (93,800)	1	\$ (20,000)		\$ 73,800						\$ 73,800
WR-REWTR-Plan	Recycled Water Masterplan Update 2016	(78,644)	25,000	59,005	2	84,005	6,650	(1,289)						(1,289)
WR-IMWTR-Plan	Pass Agency Imported Water Strategy	(25,716)	7,000	60,445	2	67,445	70,245	(28,516)						(28,516)
WR-COBRW-Plan	City of Beaumont Recycled Water Project	(6,378)	15,000	(2,092)	2	12,908	13,085	(6,555)						(6,555)
M-3040-0001	Well 5 Liner	5,551	6,275	(11,826)	2	(5,551)		-						
M-3040-0002	Noble Booster Pump and Motor(Spare Pump & Motor)	24,381	26,188	(25,704)	1	484	1,654	23,211						23,211
M-0000-0001	800hp Spare Motor	127,497	131,945	(128,520)	1	3,425	1,410	129,512						129,512
M-2750-0001	2850/2750 Pressure Reducing Station & Piping (Cherry Reservoir)	50,539	52,767	(51,408)	1	1,359		51,898						51,898
M-0000-0002	Chlorination Retrofit At Misc. Wells (6 Well Sites)	30,845	31,713	(30,845)	1	868	28,738	2,975	65,214					68,189
TM-3040-0001	Highland Springs Reservoir Recoat & Retrofit	179,928	184,993	(179,928)	1	5,065		184,993	190,208					375,201
TM-3330-0001	Lower Edgar Reservoir Recoat & Retrofit	179,928	184,993	(179,928)	1	5,065		184,993	190,208					375,201
WT-2850-001	Well Head Treatment Plant Well 25 Cr VI											1,151,768	1,184,235	2,336,003
BP-2750-0001	2750 Zone to 2850 Zone Booster Pump Station										1,839,369	1,891,076		3,730,445
W-2750-0001	Replacement for Well 2	2,190,162	2,191,452	(2,194,185)	1	(2,733)	25,163	2,162,266	194,509	1,984,549	1,019,100			5,360,424
W-2750-0002	2750 Zone Well in Noble Creek Regional Park	3,203,050	3,208,817	(3,208,817)	1		10,965	3,192,085	1,849,225	937,607				5,978,918
W-2750-0005	Replace 2750 Zone Well 1	2,749,677	2,750,969	(2,754,844)	1	(3,875)	25,177	2,720,625	940,025	470,206				4,130,856
BP-2850-0001	2850 Zone to 3040 Zone Booster Pump Station	379,998	379,998	(379,998)	1	-		379,998	194,509	2,210,996	1,135,511			3,921,014
M-2850-0001	Well 25 East Block Wall and Entrance Gate	53,567	56,660	(56,549)	1	111	1,778	51,900						51,900
W-2850-0001	New Beaumont Basin Well on Pardee Sundance Site	2,302,243	2,303,894	(2,307,282)	1	(3,388)	10,965	2,287,890	194,509	2,221,453	1,140,887			5,844,739
W-2850-0003	New Beaumont Basin Well Noble Creek Meadows		2,167,908			2,167,908		2,167,908	2,229,022	2,291,777				6,688,707
BP-3040-0001	3330 to 3620 Booster Pump Station at Well 4A												1,190,621	1,190,621
T-3040-0001	2 MG 3040 Zone Tank	232,525	239,743	(244,036)	1	(4,293)	92,688	135,544	12,685	2,322,699	1,194,053			3,664,982
T-3040-0001	Pressure Zone Pipeline	63,167	65,312	(68,366)	1	(3,054)	6,638	53,475	2,174	781,553	401,330			1,238,531
PR-3330-0001	3330 to 3150 Lower Mesa, Noble Regulator								37,286					37,286
PR-3620-0001	3620 to 3330 Fisher Pressure Regulator								37,286					37,286
BP-HS-0001	Add 3rd Booster Pump and Fire Pump at HS Hydropneumatic											253,276		253,276
WR	Marshall Creek Stormwater Capture												83,333	83,333
WR	Beaumont Ave and Brookside Ave Stormwater Metering									76,671	78,832			155,503
WR	Edgar Canyon Stormwater Capture Enhancements										349,818	359,652	369,790	1,079,261
WR	Grand Avenue Storm Drain	315,242	327,261	(329,011)	1	(1,750)	748	312,744	845,690	652,129	335,246			2,145,810
W-3040-0001	Replace Well 5											759,828	781,247	1,541,075
-	Security Gate at 12th and Palm Operations Office			10,350	3	10,350	10,350	-						
-	New Fire Hydrant 1462 E 6th Street			17,815	3	17,815	17,815	-						_
-	New Fire Hydrant 9320 Oak Glen Rd			7,196	3	7,196	7,196	-						

Appendix B
Potable Infrastructure Projects, All Funding Sources
BC
11/28/2018

### Beaumont-Cherry Valley Water District Appendix B

#### **Potable Infrastructure Projects, All Funding Sources**

Project No.   Title/Description   2017 Budget   Carryover   Budget   Adjustments   Description   Carryover   Car	Fotal Adjusted Budget
Project No.   Title/Description   Title/Description   Description   De	-
Project No.   Title/Description   2017 Budget Carryover   Budget   Budget   Adjustments   Estimated Adjustments   Estimated Actual 2018 Budget   Carryover   Budget   Carryover   Budget   Carryover   Carryover	-
Project No.   Title/Description   2017 Budget Carryover   Budget   Budget   Adjustments   Estimated Adjustments   Estimated Actual 2018 Budget   Carryover   Budget   Carryover   Budget   Carryover   Carryover	-
Project No.         Title/Description         Carryover         Budget         Adjustments         © Well adjustments         Budget         Actual 2018         Carryover         Bud	-
Inflation Factor         1.0571         1.0571         1.0869         1.1175         1.149         1.1813         1.2146           -         Well 3 Motor Rewind, Bearing and Electrical Replacement         32,479         3         32,479         -         -         Well 6 Pumping Unit Refurbishment         32,447         32,447         -         -         Well 11 Pumping Unit Refurbishment         13,979         3         13,979         -         -         Well 12 Pumping Unit Refurbishment         29,412         29,412         29,412         -         -         Well 19 Pumping Unit Refurbishment         31,387         31,387         31,387         -	
- Well 3 Motor Rewind, Bearing and Electrical Replacement 32,479 3 32,479 -	- - - -
-         Well 6 Pumping Unit Refurbishment         32,447         3 32,447         -         -         32,447         -         -         -         -         Well 11 Pumping Unit Refurbishment         13,979         13,979         -         -         -         Well 12 Pumping Unit Refurbishment         29,412         29,412         -         -         -         Well 19 Pumping Unit Refurbishment         31,387         31,387         31,387         -         <	-
-       Well 11 Pumping Unit Refurbishment       13,979       13,979       -         -       Well 12 Pumping Unit Refurbishment       29,412       29,412       -         -       Well 19 Pumping Unit Refurbishment       31,387       3 13,387       -	- - - -
-         Well 12 Pumping Unit Refurbishment         29,412         3         29,412         -         -         -         -         Well 19 Pumping Unit Refurbishment         31,387         3         31,387         - <td< td=""><td><u> </u></td></td<>	<u> </u>
- Well 19 Pumping Unit Refurbishment 31,387 <b>3</b> 31,387 -	-
Well 20 Dynamics Heit Defurbishment	
-   Well 20 Pumping Unit Refurbishment   16,919   <b>3</b>   16,919   -	-
- Well 25 Motor Bearing and Electrical Replacement 26,661 3 26,661 -	-
- Well 26 Pumping Unit Refurbishment and Motor Bearing Replacement 92,933 <b>3</b> 92,933 - 92,933 -	-
- Well 29 Pumping Unit Refurbishment and Motor Bearing Replacement 131,421 <b>3</b> 131,421 - 131,421 -	-
- Well 22 Capital Improvements 217,660 <b>3</b> 217,660 35,947 181,713	181,713
Arc Flash Study and Improvement Project	58,708
Well Eyewash Station Additions 51,630	51,630
Well 29 Primary Conductor Replacement	17,360
Well 21 Generator Conduit and Wiring	33,090
Climate Control for High Horsepower Electrical Buildings 50,000	50,000
TOTAL POTABLE INFRASTRUCTURE CIP PROJECTS \$ 12,071,362 \$ 14,431,688 \$ (11,467,030) \$ 2,964,658 \$ 774,850 \$ 14,261,170 \$ 7,193,337 \$ 13,949,640 \$ 7,494,146 \$ 4,415,600 \$ 3,609,226	50,923,120
Facilities Fee \$ 9,393,269 \$ 11,574,362 \$ (9,442,703) \$ 2,131,659 \$ 148,959 \$ 11,375,969 \$ 6,267,840 \$ 11,965,091 \$ 6,475,047 \$ 2,250,728 \$ 453,123	38,787,798
Cap. Repl. Res. \$ 2,678,093 \$ 2,857,326 \$ (2,024,327) \$ 832,999 \$ 625,891 \$ 2,885,201 \$ 925,497 \$ 1,984,549 \$ 1,019,100 \$ 2,164,872 \$ 3,156,103	
Developer \$ - \$ - \$ - \$ - \$ - \$ - \$ - \$ - \$ - \$	
Other	, -
\$ 12,071,362 \$ 14,431,688 \$ (11,467,030) \$ 2,964,658 \$ 774,850 \$ 14,261,170 \$ 7,193,337 \$ 13,949,640 \$ 7,494,146 \$ 4,415,600 \$ 3,609,226	50,923,120

#### Footnotes:

- 1 For presentation purposes, adjustments are to the original 2017 budgeted amounts. The original CIP for 2018 did not consider the unspent budget from 2017
- 2 For presentation purposes, adjustments reflect additional appropriations needed where original budget was exceeded
- 3 For presentation purposes, adjustments reflect appropriations needed for projects that were not originally identified or budgeted in the CIP

### Beaumont-Cherry Valley Water District Appendix C

		No	n-Potable Ir	nfrastructure	Proi	ects. All I	Funding S	ources		1	1	1	1	т т
Project No.	Title/Description	2017 Budget Carryover	Original 2018 Budget	2018 Budget to Adjustments Q	,	ljusted Total 018 Budget	Estimated Actual 2018	2018 Budget Carryover	2019 Budget	2020 Budget	2021 Budget	2022 Budget	2023 Budget	Total Adjusted Budget
Inflation Factor			1.0571						1.0869	1.1175	1.1490	1.1813	1.2146	
NPR-2520-0001	2520 to 2370 Non-potable Water Pressure Regulator	\$ 130,369	\$ 134,041	\$ (130,369) 1	\$	3,672		\$ 134,041						\$ 134,041
NPR-2600-0001	2600 to 2520 Non-potable Water Pressure Regulator	130,369	134,041	(130,369) 1		3,672		134,041						134,041
NBP-2600-0001	2600 Zone to 2800 Zone Booster Pump Station							-	1,533,086	1,576,258	1,620,645			4,729,988
NPR-2600-0001	2600 Zone Non-potable Regulation and Metering Station		178,721			178,721		178,721	183,754					362,475
NBP-2600-0003	2600 Zone Non-potable Booster at COB Treatment Plant							-	1,375,407	1,414,138				2,789,545
NP-2600-0002	12" Tukwet Canyon, Champions to Suncal Tract		491,180			491,180		491,180						491,180
NPR-2800-0001	2800 to 2600 Non-potable Water Pressure Regulator	205,640	211,431	(205,640) 1		5,791		211,431						211,431
NPT-2800-001	Raw Water Filter System at 2800 PZ Tank	254,805	263,543	(257,040) 1		6,503		261,308						261,308
NT-2800-0001	2MG Non-potable 2800 Zone Tank		35,744			35,744		35,744					164,274	200,018
NP-2800-0016	12" Sundance TR,Cougar Way South to Park circle	205,168	210,946	(205,168) 1		5,778		210,946						210,946
NP-2800-0017	12" Sundance TR,Park circle to Highland Springs Ave.	150,399	154,635	(150,399) 1		4,236		154,635						154,635
NP-2800-0018	8" Sundance TR, Cougar Way Southto Park square	68,461	70,389	(68,461) 1		1,928		70,389						70,389
NWR-2600-0002	San Timoteo Creek Non-potable Extraction Wells	752,379	773,566	(752,379) 1		21,187		773,566	795,349	817,746	840,774	864,450	888,793	4,980,678
NP-2600-0001	24" San Timoteo Rd, Palmer to Tukwet Canyon					, ,		-	1,113,801	1,145,166	1,177,414	1,210,570		4,646,950
NP-2600-0003	18" Tuckwet Canyon, Suncal Tract to San Timoteo							-	285,327	293,362	301,623	310,116		1,190,428
NP-2600-0004	18" San Timoteo Canyon, Tukwet Canyon to end of Existing NP							-		381,344	392,083	403,124	414,476	1,591,026
NP-2600-0012	8" In Heartland Development, w/o Potrero Ave.							-			662,118			662,118
NP-2600-0015	16" Through Hidden Canyon Development							-					1,118,832	1,118,832
NP-2600-0017	12" Sun Cal Tract, Oak Valley Pkwy North to Tukwet Canyon Rd.							-	1,040,554					1,040,554
NP-2800-0001	24 " In Sunny-Cal, Cherry Valley Blvd to Brookside Ave.							-			312,949	321,762	330,822	965,533
NP-2800-0013	16" 1st St, Commerce Way-Highland Springs Ave. (Regional Connector to Bann) (regional connection funded by grant/ Banning/Others)							-				498,005		498,005
NP-2800-0014	12" Highland Springs Ave, 2nd St to 1st St							-		103,940				103,940
NP-2800-0019	8" Sundance TR, Mary lane, Tioga Tr West	154,999	159,364	(154,999) 1		4,365		159,364						159,364
NP-3040-0004	8" Winesap Extended into Sundance, to end of exist 8: n/o Cougar Way	191,476	196,868	(191,476) 1		5,392		196,868						196,868
NP-3040-0005	8" In Sundance Tract from Winesap Extended to Park at Parcel 17A	150,399	154,635	(150,399) 1		4,236		154,635						154,635
														4
	TOTAL NON-POTABLE INFRASTRUCTURE CIP PROJECTS	\$ 2,394,464	\$ 3,169,104	\$ (2,396,699)	\$	772,405		\$ 3,166,869	\$ 6,327,277	\$ 5,731,953	\$ 5,307,605	\$ 3,608,027	\$ 2,917,197	\$ 27,058,928

### Beaumont-Cherry Valley Water District Appendix C

Non-Potable Infrastructure Projects. All Funding Sources

		170	<u> Jii-Pulabie i</u>	nirastructur	<u> </u>	TOIECTS. AII	runung 3	ources				•		
							•							
Project No.	Title/Description	2017 Budget Carryover	Original 2018 Budget	2018 Budget Adjustments	ootnotes	Adjusted Total	Estimated Actual 2018	2018 Budget Carryover	2019 Rudget	2020 Rudget	2021 Budget	2022 Budget		Total Adjusted Budget
	Title/ Description	Carryover				2010 Dauget	Actual 2010	Carryover						
Inflation Factor			1.0571						1.0869	1.1175	1.1490	1.1813	1.2146	
	Facilities Fee	\$ 1,473,562	\$ 1,731,087	\$ (1,475,797)		\$ 255,290	\$ -	\$ 1,728,852	\$ 4,237,377	\$ 4,224,975	\$ 2,983,875	\$ 1,401,619	\$ 1,438,251	\$ 16,014,949
	Cap. Repl. Res.	\$ -	\$ -	\$ -		\$ -	\$ -	\$ -	\$ -	\$ -	\$ -	\$ -	\$ -	\$ -
	Developer	\$ 920,902	\$ 1,438,017	\$ (920,902)		\$ 517,115	\$	\$ 1,438,017	\$ 2,089,900	\$ 1,506,978	\$ 2,323,730	\$ 1,708,403	\$ 1,478,945	\$ 10,545,973
	Other	\$ -	\$ -	\$ -		\$ -	\$ -	\$ -	\$ -	\$ -	\$ -	\$ 498,005	\$ -	\$ 498,005
		\$ 2,394,464	\$ 3,169,104	\$ (2,396,699)		\$ 772,405	\$ -	\$ 3,166,869	\$ 6,327,277	\$ 5,731,953	\$ 5,307,605	\$ 3,608,027	\$ 2,917,197	\$ 27,058,928

#### Footnotes:

1 For presentation purposes, adjustments are to the original 2017 budgeted amounts. The original CIP for 2018 did not consider the unspent budget from 2017.

# Beaumont-Cherry Valley Water District Appendix D

# Potable Pipeline Projects, Funded With Capacity Fees (Facility Fees) and Developer Capital Contributions

					<del></del>	Capital Cont								
		2017 Budget	_	2018 Budget	ootnotes	Adjusted Total 2018	Estimated	2018 Budget						Total Adjusted
Project No.	Title/Description	Carryover	Budget	Adjustments	ŭ	Budget	Actual 2018	Carryover	2019 Budget					Budget
Inflation Factor		1.02816	1.0571			404.764		ć 404.764	1.0869	1.1175	1.149	1.1813	1.2146	\$ 181 764
P-2520-0003	Cherry Valley Blvd., End Ex. 24-in to Suncal PA 17		\$ 181,764			\$ 181,764		\$ 181,764	024 244					7 101,704
P-2520-0004	Cherry Valley Blvd.,Suncal PA 17 to PA 22/26								924,344					924,344
P-2520-0005	Cherry Valley Blvd., Suncal PA 22/27 to Oak Valley Pkwy									682,844				682,844
2522 2025	Oak Valley Pkwy., Cherry Valley Blvd to San Tim Crossing at										2 054 060			2 054 060
P-2520-0006	Hidden Can										2,851,060	2 244 674		2,851,060
P-2520-0007	San Timoteo Stream Crossing											2,341,674		2,341,674
P-2520-0008	In Heartland 2520 Tract, stream crossing to Clifton Way									1,406,737				1,406,737
P-2520-0009	In Hearland 2520 Tract, Clifton Way to Potrero									1,946,265				1,946,265
P-2650-0008	Sunny Cal Egg Ranch, Cherry Valley Blvd South								150,864					150,864
P-2650-0010	Sunny Call Egg Ranch, Brookside Ave. north									221,520				221,520
P-2650-0011	Brookside Ave., Sunny Cal Entrance to Deodar St.										789,778			789,778
P-2650-0017	Cherry Valley Blvd, Champions Dr., to Oak Valley Pkwy				1				1,292,383					1,292,383
	Oak Valley Pkwy, Cherry Valley Blvd. to San Timoteo Stream													
P-2650-0018	Crossing											2,231,573		2,231,573
P-2650-0019	San Timoteo Stream Crossing											2,341,674		2,341,674
	Oak Valley Pkwy., San Timoteo Stream Crossing to end of pipe at													
P-2650-0020	Pardee Sun Cal										785,776			785,776
D 2650 0022	In Potrero Blvd, Heartland to San Timoteo Creek (serves									245 274		265.002		740.465
P-2650-0032	Heartland e/o Potrero)									345,374		365,092		710,465
D 2750 0072	Ring Ranch Rd extension, across Noble Cr. to Kirkwood Ranch									924 962				924 962
P-2750-0072	Project									824,863				824,863
P-2750-0074	Kirkowood Ranch, Oak Valley Pkwy to I-10 (existing pipe)									954,850				954,850
F-2750-0074	Kirkowood Karicii, Oak Valley Fkwy to 1-10 (existing pipe)									334,830				934,830
P-2850-0017	Sundance Drive, Sundance Circle to Highland Springs Rd.								967,825					967,825
	gg								001,020					001,020
P-2850-0018	2850 to 3040 Zone Booster Pump Suction and Discharage Pipes									205,950				205,950
P-3040-0009	Cherry Ave. Noble Tank to Dutton St			<b>V</b>					603,801	620,800				1,224,600
P-3040-0016	Cougar Way, Cherry Ave. to Highland Springs Ave.								1,133,947					1,133,947
P-3040-0017	2850 Sundance Booster to 3040 Zone			<b>V</b>					126,886					126,886
P-3040-0018	Highland Springs Ave., Cougar Way to Brookside Ave										456,985			456,985
P-2370-0001	From 2370 Tank to end of ex 16-in on Miller Pl.											608,361		608,361
P-2650-0021	Through Heartland, San Timoteo Crossing to Potrero Blvd										2,173,102			2,173,102
	In Heartland 2650 Zone north side, e/o Potrero, from Potrero to													7
P-2650-0033	RR crossing at Aim-All Storage												1,174,483	1,174,483
	TOTAL POTABLE PIPELINE CIP PROJECTS FUNDED WITH													
	CAPACITY FEES AND DEVELOPER CAPITAL CONTRIBUTIONS	\$ -	\$ 181,764	\$ -		\$ 181,764	\$ -	\$ 181,764	\$ 5,200,051	\$ 7,209,203	\$ 7,056,700	\$ 7,888,373	\$ 1,174,483	\$ 28,710,573

# Beaumont-Cherry Valley Water District Appendix D

# Potable Pipeline Projects, Funded With Capacity Fees (Facility Fees) and Developer Capital Contributions

						tes										Total
		2017 Bud	lget	Original 2018	2018 Budget	)tuc	Adjusted Total 2018	Estimated	2018 Bu	dget						Adjusted
Project No.	Title/Description	Carryov	er er	Budget	Adjustments	ĕ	Budget	Actual 2018	Carryo	ver	2019 Budget	2020 Budget	2021 Budget	2022 Budget	2023 Budget	Budget
Inflation Factor		1.0281	.6	1.0571							1.0869	1.1175	1.149	1.1813	1.2146	
	Facilities Fee	\$	-	\$ 99,970	\$ -		\$ 99,970	\$	\$ 9	99,970	\$ 2,246,653	\$ 3,577,737	\$ 3,389,290	\$ 4,046,569	\$ 293,621	\$ 13,653,840
	Cap. Repl. Res.	\$	-	\$ -	\$ -		\$ -	\$ -	\$	-	\$ -	\$ -	\$ -	\$ -	\$ -	\$ -
	Developer	\$	-	\$ 81,794	\$ -		\$ 81,794	\$ -	\$ 8	31,794	\$ 2,953,397	\$ 3,631,466	\$ 3,667,410	\$ 3,841,804	\$ 880,862	\$ 15,056,733
	Other	\$	-	\$ -	\$ -		\$ -	\$ -	\$	-	\$ -	\$ -	\$ -	\$ -	\$ -	\$ -
		\$	-	\$ 181,764	\$ -		\$ 181,764	\$ -	\$ 18	81,764	\$ 5,200,051	\$ 7,209,203	\$ 7,056,700	\$ 7,888,373	\$ 1,174,483	\$ 28,710,573
			•	•						•	•	•	•	•		•

## Beaumont-Cherry Valley Water District Appendix E

### Potable Pipeline Replacement Projects, Funded With Capital Replacement Reserves

													<del>                                     </del>
				2018 Budget									
		2017 Budget	Original 2018	2018 Budget	Adjusted Total	Estimated Actual	2018 Budget						Total Adjusted
Due in at No	Title/Description	_	_	9 0				2010 Budget	2020 Dudget	2021 Dudget	2022 Dudget	2022 Dudget	
Project No.	Title/Description	Carryover	Budget	Adjustments 은	2018 Budget	2018	Carryover	2019 Budget			2022 Budget		Budget
Inflation Factor			1.0571					1.0869	1.1175	1.149	1.1813	1.2146	
D 2750 0004	Antonell Court, Pensylvania Ave. to Cherry Ave.									\$ 161,182			ć 161 182
P-2750-0064 P-2750-0068	Elm Ave., 6th to 7th								101,796	\$ 101,102			\$ 161,182 101,796
	Egan Ave-California Ave. Alley, 5th to 7th	214,306	221,920	(217,376) 1	4,544	34,954	183,896		101,790				183,896
	Winesap Ave, Brookside Ave. to High St	214,500	221,920	(217,576) 1	4,544	54,954	105,090			1,343,302			1,343,302
	Bellflower Ave., Brookside St. to High St									1,343,302	1,002,630		1,002,630
	Grand Ave., Noble St. to Martin st										307,236		307,236
P-3040-0019	Lincoln St., Noble St. to West end							326,050			307,230		326,050
	Friendship Dr., Vineland St. to End							120,347					120,347
	Bing Pl							120,547	100,616				100,616
P-3040-0023	Lambert Pl								100,616				100,616
	Star Ln, Sky Ln, and View Dr							374,235	100,616				374,235
P-3040-0025	Utica Way, Vineland St to View Dr.												
P-3330-0006								173,350			210,726		173,350
P-3330-0006	Bogart Fire Service										210,726		210,726
D 2620 0000	Ave. Miravilla,End of 12-in to Whispering Pines		220,002		220.002		220.002						220,002
	· -	675,549	339,092 696,143	(679,600) 1	339,092	33,553	339,092 659,530						339,092
P-3620-0015	Appletree Ln, B line to Oak Glen Rd	0/5,549	090,143	(678,609) 1	17,534	33,353	059,530						659,530
D 2020 0012	Ave Alteia Dalla Ava Miravilla to and of aul de coa	276 202	100,000	(270 (70) 1	(170,670)	34,866	C1 0FC	105.649					257 504
P-3620-0012	Ave Altejo Bella, Ave Miravilla to end of cul-de-sac	276,392	100,000	(279,670) 1	(179,670)	34,800	61,856	195,648					257,504
D 2750 0000	From Ave. Wellinged Ave. Allen, Fish to Oth Ct									205 720			205 720
P-2750-0066	Egan AveWellwood Ave. Alley, 5th to 8th St									395,738			395,738
D 2750 0007	Floo Ave Melloward Ave Alley 7th St. to Fth St.		152.076		152.076		152.076						152.076
	Elm AveWellwood Ave. Alley, 7th St. to 5th St.		152,976		152,976		152,976				305,989		152,976
	Maple Ave., 1st St to 3rd St												305,989
	Michigan St., 6th to 8th								244 404		458,484		458,484
	9th St, Elm Ave. to Euclid Ave.								341,481			504.070	341,481
	Orange Ave., 8th St to 10th st											594,870	594,870
	Orange Ave., 10th St. to 11th St.											136,282	136,282
	Orange Ave., 11th to Oak Valley Pkway	(4.262)		456,000 2	456,002	452.720						1,120,509	1,120,509
-	8th Street Pipeline Replacement	(4,263)	-	156,983 2	156,983	152,720	-						<del>-</del>
	TOTAL DOTABLE DIDELINE CID DROJECTS												
	TOTAL POTABLE PIPELINE CIP PROJECTS FUNDED BY CAPITAL REPLACEMENT RESERVES	ć 1.1C1.004	ć 1.510.434	\$ (1,018,672)	6 401 450	ć 250.003	ć 1 207 250	ć 1 100 C30	¢ (44.500	ć 1,000,334	¢ 2.205.005	\$ 1,851,660	6 0.269.425
	FUNDED BY CAPITAL REPLACEMENT RESERVES	\$ 1,161,984	\$ 1,510,131	\$ (1,018,672)	\$ 491,459	\$ 256,093	\$ 1,397,350	\$ 1,189,630	\$ 644,509	\$ 1,900,221	\$ 2,285,065	\$ 1,851,660	\$ 9,268,435
													<del></del>
	Facilities Fac		^	6			6				6	6	<del> </del>
	Facilities Fee	\$ -	т	\$ -	\$ -	\$ -	\$ -	\$ -	\$ -	\$ -	\$ -	\$ -	> -
	Cap. Repl. Res.	\$ 1,161,984		\$ (1,018,672)	\$ 491,459		\$ 1,397,350					\$ 1,851,660	\$ 9,268,435
	Developer	\$ -	·	\$ -	\$ -	\$ -		-	\$ -	\$ -	\$ -	\$ -	\$ -
	Other	\$ -	•		\$ -	\$ -	•	•	\$ -	\$ -	\$ -	\$ -	\$ -
		\$ 1,161,984	\$ 1,510,131	\$ (1,018,672)	\$ 491,459	\$ 256,093	\$ 1,397,350	\$ 1,189,630	\$ 644,509	\$ 1,900,221	\$ 2,285,065	\$ 1,851,660	\$ 9,268,435

#### Footnotes:

- 1 For presentation purposes, adjustments are to the original 2017 budgeted amounts. The original CIP for 2018 did not consider the unspent budget from 2017.
- 2 For presentation purposes, adjustments reflect appropriations needed for projects that were not originally identified or budgeted in the CIP.

### Beaumont-Cherry Valley Water District Appendix F

#### **Capital Improvement Program - Capital Assets**

			p	, veinent i	. • ,					1		_	•	1
					S									
Project Number	Title/Description	2017 Budget Carryover	Original 2018 Budget	2018 Budget Adjustments	Footnote	Adjusted Total 2018 Budget	Estimated Actual 2018	2018 Budget Carryover	2019 Budget	2020 Budget	2021 Budget	2022 Budget	2023 Budget	Total Adjusted Budget
Inflation Factor			1.0571						1.0869	1.1175	1.1490	1.1813	1.2146	
IT-NETW-0002	Redundant SAN Project		27,950			27,950		27,950	23,467					51,417
IT-NETW-0003	Endpoint Protection / LanGuard Security Software Project		11,010			11,010		11,010						11,010
IT-NETW-0004	Email Spam Protection / Archive Solution		7,839			7,839	922	6,917						6,917
IT-NETW-0005	IP Surveillance Project		27,950			27,950	12,150	15,800						15,800
	Workstation Replacement project (50 units @ \$1,000 per unit - 33% per													
IT-NETW-0006	year)		20,101			20,101	26,940	(6,839)	20,597	21,107	21,631	22,171	22,725	101,392
IT-NETW-0007	A/C Replacement project		9,308	(9,308)	1	-	_	-						-
IT-NETW-0008	Shoretel Phone System Redundancy Equipment		13,769			13,769		13,769						13,769
IT-NETW-0009	Engr. Blueprint/ Plans Printer/Scanner		8,414	(2,730)	1	5,684	5,684	-						-
IT-NETW-0010	Truck Radios (7)		21,655			21,655	20,101	1,554						1,554
-	Tokay Navigator Backflow Reporting Software			6,980	2	6,980	6,980	-						-
IT-NETW-0011	Server Room Uninterrupted Power Source								50,886					50,886
IT-NETW-0012	Server Replacement Project								51,771					51,771
	TOTAL IT NETWORK INFRASTRUCTURE CAPITAL PROJECTS	\$ -	\$ 147,996	\$ (5,058)	#	\$ 142,938	\$ 72,777	\$ 70,161	\$ 146,721	\$ 21,107	\$ 21,631	\$ 22,171	\$ 22,725	\$ 304,516
IT-SCAD-0001	Wonderware SCADA Phase 1 Project		29,502	(29,502)	1			-						-
IT-SCAD-0002	Wonderware SCADA Phase 2 Project		220,596			220,596		220,596	171,000					391,596
IT-SCAD-0003	Wonderware SCADA Phase 3 Project		110,817			110,817		110,817	113,868					224,685
IT-SCAD-0004	AMR / AMI Deployment Project		1,008,702			1,008,702	153,860	854,842	1,035,493	1,063,039	1,091,361			4,044,735
	TOTAL IT SCADA INFRASTRUCTURE CAPITAL PROJECTS	\$ -	\$ 1,369,617	\$ (29,502)		\$ 1,340,115	\$ 153,860	\$ 1,186,255	\$ 1,320,362	\$ 1,063,039	\$ 1,091,361	\$ -	\$ -	\$ 4,661,016
IT 5000 0004			21.21	(44.744)	V	10.500	10.500							
IT-FOPS-0001	Nobel Systems Geo Viewer Project		31,241	\ / /	1	19,500	19,500	- (52.000)	10.000	40.202	40.574	40.000	14.475	-
	Nobel Systems Geo Viewer On-Going System Updates			(52,896)	3	(52,896)		(52,896)	10,000	10,282	10,571	10,869	11,175	
IT-ADMN-0001	Laser-Fishe Digitized Fileroom Project		66,455			66,455		66,455	66,455					132,910
IT-ADMN-0002	Board Room Audio / Video System				$\geq$				150,000					150,000
IT-ADMN-0003	Front Office Space Reconfiguration and Furniture Replacement			(2.22.22)					38,500					38,500
IT-ADMN-0003	Replace Desk 14 Desk Chairs @ \$90 ea-old high backs worn out		1,260	(1,260)				-						-
IT-ADMN-0004	Replace 18 Guest Chairs @ \$135 ea - broken and dangerous		2,430	(2,430)		-		-						-
IT-ADMN-0005	Two (2) End Tables for Lobby @ \$85 ea		170	(170)		-		-						-
IT-ADMN-0006	Three (3) Customer Svc.Stools @\$140 ea - old ones worn out		420	(420)	3	-		-						-
	TOTAL IT FIELD OPS AND IT ADMIN CAPITAL PROJECTS	\$ -	\$ 101,976	\$ (68,917)		\$ 33,059	\$ 19,500	\$ 13,559	\$ 264,955	\$ 10,282	\$ 10,571	\$ 10,869	\$ 11,175	\$ 321,410
	TOTAL IT FIFLD ORGAND ADMINISTRATION		A 4 612 753	d (402 475)		A 4 5 4 5 4 5	A 818.15=	A 4 200 077	A 4 700 00=	A 4 00 1 15 1	4 4 4 2 2 2 2 2 2 2 2 2 2 2 2 2 2 2 2 2	A 62.055	A 55.555	A = 200 055
	TOTAL IT, FIELD OPS AND ADMIN CAPITAL PROJECTS	\$ -	\$ 1,619,589	\$ (103,477)		\$ 1,516,112	\$ 246,137	\$ 1,269,975	\$ 1,732,037	\$ 1,094,428	\$ 1,123,563	\$ 33,040	\$ 33,900	\$ 5,286,943

### **Beaumont-Cherry Valley Water District** Appendix F

#### **Capital Improvement Program - Capital Assets**

			•		`	•	1				1			
Project Number	Title/Description	2017 Budget Carryover	Original 2018 Budget	2018 Budget Adjustments	Footnotes	Adjusted Total 2018 Budget	Estimated Actual 2018	2018 Budget Carryover	2019 Budget	2020 Budget	2021 Budget	2022 Budget	2023 Budget	Total Adjusted Budget
Inflation Factor			1.0571						1.0869	1.1175	1.1490	1.1813	1.2146	5
VE-HEAV-0001	Cat 416C Backhoe (May, 1998)													_
VE-TRUK-0002	2008 F150 (Dec, 2008) Unit #34													-
VE-TRUK-0003	F150 (Replacing the 2005 4X4 Ranger) (Dec, 2004)		27,485	(2,202)	1	25,283	25,283	-						-
VE-TRUK-0004	2005 4X2 F250 (Feb, 2005) Unit #33		,			,	ŕ							-
VE-TRUK-0005	2005 4X4 F250 (Feb, 2005) Unit #32													-
VE-TRUK-0006	F150 (Replacing the 2005 4X4 Ranger) (Dec, 2004)		27,485	(2,202)	1	25,283	25,283	-						-
VE-TRUK-0007	F150 (Replacing the 2006 4X4 Ranger)(Dec, 2004)		27,485	(2,249)	1	25,236								-
VE-TRUK-0008	2006 4X4 F250 (Apr, 2006)			ì					35,179					35,179
VE-TRUK-0009	2008 4X4 F250 (May, 2007)								35,046					35,046
VE-TRUK-0010	2004 Dodge 1500 (Mar, 2004)		36,084	(3,417)	1	32,667	32,667	-						-
VE=EQIP-0003	Water Buffalo		10,000	(2,490)	1	7,510	7,510	-						-
VE-TRUK-0011	2008 F250 (Feb, 2008)								47,440					47,440
VE-TRUK-0012	2008 F450 (Dec, 2008)									100,190				100,190
VE-HEAV-0002	2007 John Deere Backhoe 310SG (Aug, 2009)										137,875			137,875
VE=EQIP-0001	Air Compressor (May, 1998)										25,759			25,759
VE-TRUK-0013	2007 1 Ton Truck w/ 3/4 Ton Dump Bed (Apr, 2009)											50,411		50,411
VE-TRUK-0014	2011 F350 (Jan, 2011)											42,606		42,606
VE-TRUK-0015	GIS / Muck Truck (May, 2004)											244,880		244,880
VE-EQIP-0002	Ingersoll Rand Air Compressor (Dec, 2008)											44,674		44,674
VE-EQIP-0003	New Dump Trailer								8,000					8,000
VE-EQIP-0004	Confined Space Retrieval System						<b>&gt;</b>		15,000					15,000
	TOTAL VEHICLE AND EQUIP. ACQUISITION / REPLACEMENT PROJECTS	\$ -	\$ 128,539	\$ (12,560)		\$ 115,979	\$ 115,979	\$ -	\$ 140,665	\$ 100,190	\$ 163,634	\$ 382,570	\$ -	\$ 787,059
	TOTAL IT, FIELD OPS, ADMIN AND VEHICLE													
	AND EQUIP. ACQUISITION / REPLACEMENT PROJECTS	\$ -	\$ 1,748,128	\$ (116,037)		\$ 1,632,091	\$ 362,116	\$ 1,269,975	\$ 1,872,703	\$ 1,194,617	\$ 1,287,197	\$ 415,609	\$ 33,900	\$ 6,074,001
	Facilities Fee	\$ -	\$ -	\$ -		\$ -	\$ -	\$ -	\$ -	\$ -	\$ -	\$ -	\$ -	\$ -
	Cap. Repl. Res	\$ -	\$ 1,748,128	\$ (116,037)		\$ 1,632,091	\$ 362,116	\$ 1,269,975	\$ 1,872,703	\$ 1,194,617	\$ 1,287,197	\$ 415,609	\$ 33,900	\$ 6,074,001
	Developer	\$ -	\$ -	\$ -		\$ -	\$ -	\$ -	\$ -	\$ -	\$ -	\$ -	\$ -	\$ -
	Other	\$ -	\$ -	\$ -		\$ -	\$ -	\$ -	\$ -	\$ -	\$ -	\$ -	\$ -	\$ -
		\$ -	\$ 1,748,128	\$ (116,037)		\$ 1,632,091	\$ 362,116	\$ 1,269,975	\$ 1,872,703	\$ 1,194,617	\$ 1,287,197	\$ 415,609	\$ 33,900	\$ 6,074,001

#### Footnotes:

<sup>1</sup> Adjustment is to close out budget savings from projects completed in 2018.

<sup>2</sup> For presentation purposes, adjustments reflect appropriations needed for projects that were not originally identified or budgeted in the CIP.

3 For presentation purposes, adjustments reflect Capital Improvement Projects that were originally included in the original capital budget for 2018 but were unspent and are included in the 2019 operating budget